



## Directory Extension

Enhance your 64 disk directories by adding directory descriptions and information—up to 55 characters per filename.

#### Also In This Issue:

Sequential File Converter For SpeedScript

Mastering 128 Sound And Music


Software And Hardware Reviews

And More

### The New Commodore Educational Software

The Commodore 64 is a popular educational tool in the classroom and at home. Here's a guide to some of the companies with new Commodore products.






## **Math Attack**

Math problems aren't supposed to be this much fun. A 64 action game and educational tool for children of all learning levels.



## Ringside Karate

Match your speed, timing, and defensive skills against a friend in this outstanding, arcade-quality game for the Commodore 64.



## **Pigs For Bucks**

It's a laugh a minute as Farmer Brown hurries after his pigs to round them up for market. An innovative action game for the Commodore 128.

#### Better Than RISK\*

## Power-you know you love it.

You used to play RISK as a kid. Maybe you still do sometimes – whenever you can get enough people together.

Did you ever wish you could play by yourself? Or make changes in the map? Wouldn't it be great if you could attack North Africa from North America? Or Japan from Brazil?


Announcing Lords of Conquest from Electronic Arts.

It isn't RISK ... it's better.

It's a conquer-the-world board game that explodes with new life and new possibilities because it uses all the power of your computer. Every battle is alive with



A Great Strategy Game • Five kinds of forces to fight with - horses, weapons, boats, territory positions, and cities. • Five kinds of wealth to fight for - gold, timber, iron, coal, and herds of horses. • For 1-4 players. As fun for one as it is for four.



music, color graphics, and strategic challenges impossible in a board game.

Imagine...

... having an infinite number of unique maps to choose from, so each game is different.

... marching your armies



New Worlds to Conquer • An infinite variety of game maps. • Create your own, or play any of 20 built-in maps like Ancient Rome, European Wars, and The World. • The computer can generate unlimited random maps. onto warships for attacks across oceans. ...great multi-

player games, complete with treaties, trades, and treachery.

... playing challenging solo games against an intelligent computer opponent.

...a built-in game editor powerful enough to be called a "Strategy Game Construction Set."

Lords of Conquest. No more mucking around with cards and dice and little pieces of plastic that roll under the couch. Now you're free to concentrate on more important things. Like exterminating the opposition.




Strategy Game Construction Set • Variable game settings – you set the locations and abundance of resources, forces, and transport. • You decide the luck factor.

- 4 levels of complexity.
- · 9 levels of handicapping.



How to order: Visit your retailer. If you are unable to find the product at your local retailer, you can call 800-245-4525 for direct VISA or Mastercard orders (in CA call 800-562-1112). The direct price is \$32.95 for the Commodore version. Apple and Atari versions coming soon. To buy by mail, send check or money order to Electronic Arts Direct Sales, P.O. Box 7530, San Mateo, CA 94403. Add \$5 for shipping and handling (\$7 Canadian). Allow 4 weeks for delivery. There is a 14-day, money-back guarantee on direct orders. For a complete product catalog, send 50¢ and a stamped, self-addressed envelope to Electronic Arts Catalog, 1820 Gateway Drive, San Mateo, CA 94404. RISK is a registered trademark of Parker Brothers Co. Commodore is a registered trademark of Commodore Business Machines. Apple is a registered trademark of Apple computers. Atari is a registered trademark of Atari. Borderlands and Cosmic Encounter are registered trademarks of EON Software. Lords of Conquest and Electronic Arts are registered trademarks of Electronic Arts.

Lords of Conquest is based on the board game "Borderlands"" by EON-the creators of "Cosmic Encounter.""



## USE THE BRAINS YOUR COMMODORE WASN'T BORN WITH.

#### Right at Your Fingertips in CompuServe's Commodore<sup>®</sup> Forums

Our Commodore Forums involve thousands of Commodore users worldwide. These Forums show you just how easy and fun it is to get the most from your Commodore Computer.

The Commodore Communications Forum provides the latest news on communications software and advice on how to effectively use your machine for online computing.

The Commodore **Programming Forum** supports programmers and developers of Commodore 8-bit computers.

The Commodore Arts and Games Forum is for all Commodore 8-bit computers. Compose or play music, create or retrieve colorful graphics, and download games software.

The Commodore Amiga<sup>®</sup> Forum is the national resource for all business and entertainment applications in the Amiga community.

#### Easy access to free software.

 Download first-rate, non-commercial usersupported software and utility programs.

• Take advantage of CompuServe's inexpensive weeknight and weekend rates (when Forums are most active, and standard online charges are just 10¢ a minute).

• Go online in most major metropolitan areas with a local phone call.

• Receive a **\$25.00 Introductory Usage** Credit when you purchase your CompuServe Subscription Kit.

#### Information you simply can't find anywhere else.

Use the Forum *Message Board* to exchange mail with fellow members. Join ongoing, real-time discussions in a Forum *Conference*—with Commodore luminaries like Jim Butterfield, Jim Gracely, Bob Landwehr and Steve Punter. Scan Forum *Data Libraries* for free software, documentation and contributions from Commodore enthusiasts. Enjoy other useful services, too. Like electronic editions of your favorite magazines, newsletters and articles, including Family Computing, OMNI Online and the Electronic Gamer.<sup>™</sup>

#### All you need is your Commodore computer and a modem...or almost any other personal computer.


To buy your Subscription Kit, see your nearest computer dealer. Suggested retail price is \$39.95. To receive our free brochure, or to order direct, call 800-848-8199 (in Ohio, call 614-457-0802). If you're already a CompuServe subscriber, type GO CBMNET (the Commodore Users Network) at any ! prompt to see what you've been missing.



Information Services, P.O. Box 20212 5000 Arlington Centre Blvd., Columbus, Ohio 43220


800-848-8199 In Ohio, call 614-457-0802

An H&R Block Company



# 'Ihere seems to be some disagreement as to which one of our Commodore programs is the most fun.

Sometimes it's tough to make everybody happy all of the time. But that's not your problem. Mindscape makes so many great Commodore® software titles you'll surely find at least one you have to get your hands on. Maybe two. Even three. The choice is up to you. No holds barred.



Bam.

With plenty of pow. Bop 'n Wrest/e™ puts you in the ring with a crazy the ring with a crazy collection of bone crush-ers. For one or two players, this first truly 3-dimen-cional compatibility and the source of sional combat sports simulation lets you climb, races. When you make it gouge, and claw your way to the top of the heap. Drop kicks, full nelsons, and the turnbuckle fly have never been this much fun before.



pared to take evasive action. In Infiltrator™ by mission is no day at the through hostile enemy airspace, this realistic flight simulation converts to covert groundbased animated graphic adventure. Now just destroy the mad leader and his angry troops. Thumbs up!



to work some magic. Spell of Destruction™ makes you a wizard's apprentice inside the Castle of Illusions. You must find and destroy the Prime Elemental. You're armed with a supply of spells and fireballs, but there are plenty of lessons to learn before you pass the Loremaster's challeng-ing trial. Music and 3-dimensional graphics of 70 eerie locations make this adventure truly awesome.



a sail on your monitor. And sit down at the keys. The American Challenge: A Sailing Simulation™ will make you a better sailor in a few short strokes. Race against the program, another skipper head-to-head, or via modem from coastto-coast. When you've mastered the basics you're ready to meet the Aussies and reclaim The America's Cup. Set your sails and your sights on the waters of Silicon Bay.



question, this quest is for you. Fairlight™ combines magic, adventure, strategy, and action as you meet the challenge to find the Book of Light. You're in a far away and ancient land. But 3-dimensional highresolution graphics make it all seem real. This epic will grab you. Only the strong and resourceful will conjure up the courage it takes to survive.



Visit your retailer or call 1-800-443-7982 (in Illinois 1-800-654-3767) for VISA or MasterCard orders. To purchase by mail, send VISA or MasterCard number with expiration date, check or money order to Mindscape, P.O. Box 1167, Northbrook, IL 6006, Add \$3.00 for shipping and handling. Allow 3-5 weeks for delivery. All of the above C64/128 products are \$29.96 each. If you're an attorney read this: Commodore is a registered trademark of Commodore Electronics Ltd. Copyright © 1966 Mindscape, Inc. Mindscape is a trademark of Mindscape, Inc. Spell of Destruction copyright © 1965 Chris Gray Enterprises, Inc. Licensed in conjunction with International Computer Group, Bop 'n Wrestle copyright © 1966 Beam Software. All rights reserved. Licensed in conjunction with International Computer Group. The American Challenge: A Sailing Simulation is a trademark of Mindscape, Inc. Fairlight copyright © 1965/1966 Bo Jangeborg and the Edge. Licensed in conjunction with International Computer Group.

## **Tokyo for \$19.95**

In the continuing evolution of scenery, SubLOGIC introduces the Japan and San Francisco Bay Area Scenery Disks for Flight Simulator II and Jet.

- Tokyo to Osaka is a comfortable 240-mile flight. The natural beauty of the Japanese coastline and mountain ranges complement the standard cross-country details.
- The beautiful San Francisco Bay Area "Star" Scenery Disk is perfect for concentrated sight-seeing.
- For the cross-country adventurer, our standard Western U.S. scenery (Disks 1-6) contains major airports, nav-aids, cities, highways, rivers, lakes, and mountains.

SubLOGIC Scenery Disks are available individually for \$19.95. The six-disk Western U.S. set is available for \$99.95. See your dealer, or write or call SubLOGIC for more information.



Order Line: (800) 637-4983 (except in Illinois, Alaska, and Hawaii)













### features

An Interview with Nigel Shepherd,			
General Manager of Commodore North America Selby Bateman	22	*	
The New Commodore Educational Software Selby Bateman			
Update on the Electronic University Kathy Yakal	40	*	

## reviews

The FSD-1 Disk Drive Scott Thomas	59	128/64
GATO David and Robin Minnick		
Phantasie II Neil Randall	64	64
The Keeper Marvin Green	66	64
Gemini Il Printer Kathy Yakal		

### games

Pig\$ for Buck\$ Bruce Willis and Dave Zeigler	42	128
Persuasion Kevin Mykytyn and Mark Tuttle	48	64
Ringside Karate Anthony Bertram		

## education/home applications

	Dan Dickerman	_	-	
Computing fo	r Families: Drum Suits, Rhythm Sticks, and Digital Pianos Fred D'Ignazio	86	*	

### programming

ESCaping with the Commodore 128 Jim Vaughan	70	128
Menu System Don J. Reynolds		
Directory Extension Kevin Mykytyn and Mark Tuttle		
Sequential File Converter for SpeedScript Ron Carnell		
Mastering 128 Sound and Music, Part 1 D. C. Holmes	78	128
Power BASIC: Line Count Kenneth J. Rogerson	80	128/64/+4/16
BASIC for Beginners: Learning the Language Larry Cotton	81	the second s
Hints & Tips: Customized Input	85	128/64/+4/16
Machine Language for Beginners: The First Steps Richard Mansfield	87	128/64
A Gateway to Machine Language Richard Mansfield	90	•

### departments

The Editor's Notes Robert C. Lock	*
Gazette Feedback Editors and Readers 10	*
Horizons: Changing Your Computer's Personality Todd Heimarck	128/64
Simple Answers to Common Questions Tom R. Halthill	
User Group Update	
Bug-Swatter: Modifications and Corrections 122	

## program listings

How to Type In COMPUTEI's Gazette Programs The Automatic Proofreader	102	128/64/+4/16/V
Advertiser's Index	144	

\*=General, V=VIC-20, 64=Commodore 64, +4=Plus/4, 16=Commodore 16, 128=Commodore 128

COMPUTEI's GAZETTE is published monthly by COMPUTEI Publications, Inc., 825 7th Avenue, New York, NY 10019 USA. Phone: (212) 265-8360. Editorial offices are located at 324 West Wendover Avenue, Greensboro, NC 27408. Domestic Subscriptions: 12 issues, \$24. POSTMASTER: Send address changes to COMPUTEI's GAZETTE, P.O. Box 10957, Des Moines, IA 50340. Second class application pending at Greensboro, NC 27403 and additional mailing offices. Entire contents copyright ©1986 by COMPUTEI Publications, Inc. All rights reserved, ISSN 0737-3716. COMPUTEI Publications, Inc. is part of ABC Consumer Magazines, Inc., One of the ABC Publishing Companies: ABC Publishing, President, Robert G. Burton; 1330 Avenue of the Americas; New York, New York 10019.



Since last issue, when we printed a rare combined COMPUTE!/GAZETTE editorial, we've had several interesting comments from readers. Some apparently took our comments regarding the Amiga as "Amiga-negative." We'd like to clarify. We feel, without reservation, that the Commodore Amiga is one of the most technically superior personal computers available on the market today. We also regret that the computer has not sold in greater quantities. We feel that the fact that the Atari ST has sold in greater quantities is indicative that there is a market out there to be exploited. We simply think that Commodore should (and could) have done—and hopefully will do—a better job of selling the computer. As many of you are aware, we have been steadfast supporters of these new milestones in personal computing. The COMPUTE! Books division has more titles in support of both the ST and the Amiga in print-and gets them there sooner-than any other book publisher. Our support remains strong and consistent with our reputation for quality. The fact is that to date all indications have been that the ST is outselling the Amiga by significant quantities, and that fact is not something we can alter. Frankly, we'd like to see them both selling quite well, and we continue to believe that the marketplace, properly addressed, can support such a notion. As Nigel Shepherd points out in a very excellent interview in this issue, previous sales comparisons have been comparing Atari world-

wide to Commodore North America. Now that Commodore has actively begun to promote and market the Amiga in Europe, we'll see a greater increase in the installed Amiga base.

#### A Note For Mr. Brannon

Whether you're a recent reader or a long-established one, you've encountered the exceptional efforts of our Charles Brannon. From Speed-Script to Ultrafont +, Charles has traditionally been dedicated here to the quite supportive role of developing some of our major software applications. In a staff unique for its overall ability, Charles, as Program Editor, has been a special contributor. He first came to work with COMPUTE! as a high school student, working after school doing program listings. His first published work appeared during the fall of 1982. Since that time, Charles has been a columnist, program designer and developer, feature writer, and general chief contributor to the variety of things that we do here. Charles has provided a unique and important service to hundreds of thousands of personal computer owners through his support of our goal of offering the very best to our readers. You've enjoyed his efforts in literally dozens of contributions, and while we wish Charles well in his new employment, we want to

take a moment here to thank him for those contributions.

#### Applications Needed; Apply Here

We're constantly seeking good material for our publications. As you know, much of what we publish is contributed by you, our readers. At the moment, we continue to be particularly interested in good Amiga material for COMPUTE!, as well as *GEOS* material for both the GAZETTE and COMPUTE!. We provide a very good payment package to our authors. See the "Author's Guide" in a recent issue.

#### The Nigel Shepherd Interview

We were pleased with the candor and openness exhibited by Mr. Nigel Shepherd, North American Marketing Manager for Commodore, in his interview in this issue. His comments are well worth reading, and bode well for the company and the industry.

Robert Jock

Robert C. Lock Editor in Chief

## "Getting it up is only half the fun!"

#### The Best Thing Since the Real Thing

4 14 95 9

More than just a flight simulator, it is a matter of life and death with you at the controls of one of the world's most versatile aircraft. The cockpit has working dials, gauges and compass. Taking off, landing and flying are based on the Mark I Supermarine Spitfire, right down to fuel pump problems actual pilots-faced while diving! With a choice of simulator and game scenarios, the game gives any number of players a chance to shoot down enemy aircraft. You can save your log to disk, so you can record the number of kills and flight hours you've flown. Succeeding flights become tougher as your Spitfire demands more flying and fighting skill, providing a neverending challenge.

> Comes with authentic Pilot's Notes, similar to those the BAF handed out to its pilots. You'll be flying one of the most memorable planes of World War II, with a little luck, a little skill, and by the seat of your pants. On disk for your Commodore\* 64/128 computer, joystick required: \$35 Conversions to Apple, Atari & IBM forthcoming!

> > Game Company

microcomputer games division

517 HARFORD ROAD • BALTIMORE, MD 21214

A MONARCH AVALON, INC

ovalon

### COMPUTE! Publications, Inc.

#### Publisher James A. Casella

Founder/Editor in Chief Robert C. Lock Senior Editor Richard Mansfield Managing Editor Kathleen Martinek Executive Editor Selby Bateman Editor Lance Elko Assistant Editor Todd Heimarck Production Director Tony Roberts

#### Editors

Tom R. Halfhill, Editor, COMPUTEI's Atari ST Disk & Magazine; Stephen Levy, Editor, COMPUTE! Books Division; Ottis R. Cowper, Technical Editor

#### Assistant Editors

Gregg Keizer, Ann Davies (Books); George Miller, Dale McBane, (Technical); Philip Nelson (COMPUTE! Magazine); Kathy Yakal, Assistant Features Editor; Tammie Taylor, Copy Editor; Mark Tuttle, Submissions Reviewer

#### **Editorial Programmers**

Patrick Parrish (Supervisor), Tim Victor, Kevin Mykytyn, Tim Midkiff

#### **Programming Assistants**

David Florance, David Hensley, Troy Tucker **Administrative Staff** 

Executive Assistant, Debi Nash; Julia Fleming, Iris Brooks, Mary Hunt, Sybil Agee

#### Production

Irma Swain, Production Manager; Janice Fary, Art & Design Director; Lee Noel, Assistant Editor, Art & Design; De Potter, Mechanical Art Supervisor; Terry Cash, Carole Dunton, Typesetting

Artists

Dabney Ketrow (Publications); Harry Blair, Illustrator

#### Associate Editors

Jim Butterfield (Toronto), Fred D'Ignazio (Alabama)

#### **Customer Service**

Diane Longo, Customer Service Manager; Orchid Tamayo, Dealer Sales Supervisor; Cassandra Greene, Customer Service Supervisor

Receptionist, Anita Armfield

Warehouse Manager, John Williams

President James A. Casella Vice President, Advertising Richard J. Marino Director, Finance & Planning Christopher M. Savine

Promotion Caroline Dark, Promotion Assistant

#### **Advertising Sales**

Richard J. Marino, Vice President, Advertising Sales; Peter Johnsmeyer, Director of Advertising Sales; Bernard J. Theobald, Jr., Associate Advertising Director; Kathleen Hanlon, Production Coordinator

#### **Sales Representatives**

Jerry Thompson	415-348-8222
Phoebe Thompson	408-356-4994
Lucille Dennis	415-348-8222
Andrew Eisenberg	212-887-8474
Harry Blair	919-275-9809

Address all advertising materials to: Kathleen Hanlon, COMPUTE!'s GAZETTE 324 West Wendover Ave., Suite 200, Greensboro, NC 27408

#### **Sales Offices**

Northeast	212-315-1665
Mid-Atlantic	212-315-1665
Southeast	212-275-9809

#### Sales Offices, Jules E. Thompson, Inc.

1290 Howard Avenue Suite 303 Burlingame, CA 94010 Midwest 312-726-6047 Texas 713-731-2605 Pacific Northwest 415-348-8222 Northern CA 415-348-8222 Southern CA 213-378-8361 Arizona 213-378-8361 New Mexico



**COMPUTEI** Publications, Inc., publishes

**COMPUTEI Books** COMPUTEI COMPUTEI's GAZETTE **COMPUTEI's GAZETTE Disk** Apple Applications COMPUTEI's Atari ST Disk & Magazine

213-378-8361

303-595-9299

#### **Editorial Office:**

Colorado

324 West Wendover Ave., Suite 200, Greensboro, NC 27408

**Corporate Offices:** 825 7th Avenue, New York, NY 10019

#### **Customer Service:**

P.O. Box 5038, F.D.R. Station, New York, NY 10150 Telephone: (In NY) 212-887-8525; (In U.S.) Toll free 1-800-346-6767 Office Hours: 8:30 AM to 4:30 PM Monday-Friday

#### Subscription Orders **COMPUTE!'s GAZETTE** P.O. Box 10957, Des Moines, IA 50340

#### **TOLL FREE** Subscription Order Line 1-800-247-5470 In IA 1-800-532-1272

#### **COMPUTE!'s GAZETTE Subscription Rates**

(12 Issue Year): US (one year) \$24. Canada, Mexico and Foreign Surface Mail \$30. Foreign Air Mail \$65.

The COMPUTE's GAZETTE subscriber list is made available to carefully screened organizations with a product or service which may be of interest to our readers. If you prefer not to receive such mailings, please send an exact copy of your subscription label to: COMPUTErs GAZETTE, P.O. Box 10958, Des Moines, IA 50950. Include a note in-dicating your preference to receive only your subscription.

Authors of manuscripts warrant that all materials submitted to COMPUTE's GAZETTE are original materials with full ownership rights GAZETTE, authors acknowledge that such materials, upon accep-tance for publication, become the exclusive property of **COMPUTE** Publications, Inc. No portion of this magazine may be reproduced in any form without written permission from the publisher. Entire contents copyright © 1986 COMPUTEI Publications, Inc. Rights to programs developed and submitted by authors are explained in our author contract. Unsolicited materials not accepted for publication will be returned if author provides a self-addressed, stamped envelope. Where programs are included in an article submission, a tape or disk must accompany the submission. Printed listings are optional, but helpful. Articles should be furnished as typed copy (upper and lowercase, please) with double spacing. Each article page should bear the title of the article, date, and name of the author. **COMPUTEI** Publications, Inc., assumes no liability for errors in articles or advertisements. Opinions expressed by authors are not necessarily those of COMPUTEI Publications, Inc. COMPUTEI Publications assumes no responsibility for damages, delays, or failure of shipment in connection with authors' offer to make tape or disk copies of programs published herein.

PET, CBM, VIC-20, Commodore 64, Plus/4, 16, and 128 are trademarks of Commodore Business Machines, Inc., and/or Com-modore Electronics Limited. Other than as an independent supplier of quality information and services to owners and users of Commodore products, **COMPUTEI** Publications, Inc., is in no way asso-ciated with Commodore Business Machines, Inc., or any of its subsidiaries.



## BEST SELLERS

## from COMPUTE! Books

You can depend on COMPUTE! for clearly written, easy-to-use books for your Commodore 64. This assortment of titles includes some of our most frequently requested books containing many of our best ever applications, games, utilities, tutorials, and programming hints, all ready to type in and use on your Commodore 64.



## Look over this list of backlist bestsellers, and choose the titles you need to complete your library of first-rate Commodore 64 books from COMPUTE!.

#### COMPUTE!'s First Book of Commodore 64 Sound and Graphics

Edited, 275 pages Clear, useful explanations of the 64's sound and graphics capabilities including tutorials and example programs. \$12.95 ISBN 0-942386-21-3

#### Creating Arcade Games on the Commodore 64

Robert Camp, 357 pages A guide to creating arcade games on the 64, plus finished games to play and study. \$14.95 ISBN 0-942386-36-1

#### COMPUTEI's Commodore Collection, Volume One Edited, 208 pages

An anthology of 28 practical programs in easy-touse form for the Commodore 64 and VIC-20. \$12.95 ISBN 0-942386-55-8

#### COMPUTE!'s Machine Language Routines for the Commodore 64

Edited, 255 pages Complete machine language programs and easy-touse routines help to make the Commodore 64 more powerful and versatile. \$14.95 ISBN 0-942386-48-5

#### COMPUTE!'s Commodore Collection, Volume Two

Edited, 270 pages

This second volume in COMPUTEI's Commodore Collection series includes exciting games, sophisticated applications, versatile educational routines, and helpful programming aids for VIC-20 and Commodore 64 users. \$12.95 ISBN 0-942386-70-1

#### All About the Commodore 64, Vol. One

Craig Chamberlain, 289 pages For beginning to intermediate programmers who want to develop the full potential of their Commodore 64 computers. \$12.95 ISBN 0-942386-40-X

Visit your local book or computer store for these titles. Or order directly from COMPUTE!. To order, call toll-free 800-346-6767 (in NY 212-887-8525) or write COMPUTE! Books, P.O. Box 5038, F.D.R. Station, New York, NY 10150.

Please allow 4-6 weeks for delivery.

When ordering, please include \$2.00 shipping and handling per book in U.S. and surface mail or \$5.00 airmail. North Carolina residents add 4.5 percent sales tax. New York residents add 8.25 percent sales tax. U.S. funds only.

## COMPUTE!" Publications, Inc.

Part of ABC Consumer Magazines, Inc. One of the ABC Publishing Companies 825 7th Avenue, 6th Floor, New York, NY 10019 Publishes of COMMITE COMMITE Same COMMITE Society Disk. COMMITE Society and COMPUTE's Apple Applications COMPUTE! books are available in the U.K., Europe, the Middle East, and Africa from Holt Saunders, Ltd., 1 St. Anne's Road, Eastbourne, East Sussex BN21 3UN, England, and in Canada from McGraw-Hill, Ryerson Ltd., 330 Progress Ave., Scarborough, Ontario, Canada M1P 2Z5.

#### Editors and Readers



Do you have a question or a problem? Have you discovered something that could help other Commodore users? We want to hear from you. Write to Gazette Feedback, COMPUTEI's GA-ZETTE, P.O. Box 5406, Greensboro, NC 27403. We regret that due to the volume of mail received, we cannot respond individually to programming questions.

#### Almost A Command

I was experimenting with different commands on my 128 and accidentally typed QUIT. The computer responded with UNIMPLEMENTED COMMAND. Could you please explain what this means?

#### **Bob Uhrick**

When you type a BASIC keyword, the computer looks through the list of commands it knows, trying to find a match. When the matching word is found, the computer executes the command. If you misspell it or type an illegal command, the computer responds with SYNTAX ERROR.

QUIT is a special case. It's on the list of BASIC commands, but it doesn't do anything (except to trigger the UNIM-PLEMENTED COMMAND error). Commodore's engineers apparently dropped whatever plans they had for OUIT. There's one other command that causes this error: OFF. We can only speculate about what these two words were supposed to do.

#### Don't Save To Commercial Disks

On some of the software I bought, the disks have about 400 blocks free. I'd like to know if it is safe to save programs on the empty space.

#### Michael Knol

We recommend against it. It might seem that there's empty space on the disk, but the software company could be using some of the free disk blocks for important information that's needed by the program (there are various ways of writing directly to disk sectors). If you saved a program over this information, you could ruin the commercial software. Also, many software companies deliberately put error sectors on the disks they sell, to prevent users from making copies. An error-ridden disk wouldn't be very reliable.

New disks cost only \$2 or less, while commercial programs often cost \$20-\$30. Using the free space on a commercial disk wouldn't save you much money, especially when you consider that you might lose the software you paid for.

#### Modifying The 1520

I own the Commodore 1520 Printer/ Plotter. Its device number is 6, and most programs expect the printer to be device 4. I would like to know if I can change the device number to 4, so I can use the 1520 with these programs.

Anthony J. Waida

We have seen instructions for modifying the 1520's device number to 4. The process involves cutting a trace inside the printer (it's similar to the way you change device numbers on a disk drive). Unfortunately, we can't find the instructions, which were printed in a user group newsletter about a year ago. If any readers know the details, please reply. We'll publish the answer in an upcoming issue (please include a photograph or diagram pointing out the traces to be cut).

#### True, Not True

How does NOT work?

Uzair Hameed Ismail

Logically, NOT changes true statements to false, and vice versa. For example, IF NOT(A = 5) THEN GOTO 912 means if it's not true that A = 5, then go to line 912. This is equivalent to IF A<>5 THEN 912, which checks whether A is less than or greater than 5.

Occasionally you'll see NOT operating on a numeric variable, usually within a POKE statement. What NOT does to numbers is to reverse the sign and subtract one. PRINT NOT 9 will show you a result of -10. In machine language terms, this is a ones-complement operation. This is useful in machine language, but rarely needed in BASIC.

#### Joystick Reader For 64

I am writing a game which requires joystick input. Is there any BASIC routine or program to read the input of the joystick? I own a Commodore 64.

David Carlson

The following program reads a joystick plugged into port 2:

- CR 10 DIMJ(10):B=56320:FORA=1T OIØ:READJ(A):NEXT
- AM 20 DATA 1,5,0,7,8,6,0,3,2,4
- DJ 30 J=J(15-(PEEK(B)AND15))+1
- 28-8\*(PEEK(B)AND16) DP 40 PRINTJ:GOTO30

Lines 10 and 20 initialize the routine: they should be put at the start of the program. Line 30 reads the joystick value into the variable J. The following table shows the possible values of J and the corresponding directions:

Value of J	Joystick Direction
0	center
1	north
2	northeast
2 3	east
4	southeast
5	south
6	southwest
7	west
8	northwest

If the joystick button is pressed, 128 is added to the value of J (for example, if the firebutton is down and the joystick is pointing south, then J will have a value of 133). To read a joystick in port 1, change B=56320 to B=56321 in line 10. Incidentally, the value of J in this program is exactly the same as the value returned by the function JOY on the Commodore 128.

#### A Hidden Signature

Plus/4 and 16 owners who would like to see the names of the people who designed their computer should type SYS 52651. Four names appear-one flashing, one in reverse [and two normal].

Paul Arsenault

Thanks for the information. You'll occasionally find messages like this hidden in software.

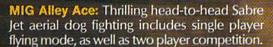
#### **Faster Printouts**

I've heard about printer buffers that are supposed to decrease the time it takes a printer to print, and also free up the computer while the printer is working. Could you explain how buffers work? Mark R. Vogel

Printers are mechanical devices; adding a buffer won't increase the speed at which the printer runs. Buffers can save time,

## When it comes to flying fighter planes **IT'S THE MAN**-NOT THE MACHINE


that makes the difference



ection

Hellcat Ace: Exciting 3-dimensional aerial combat over the Pacific in World War II. For one to four players.

Air Rescue: Sensational assault chopper rescue raids for daring pilots in solo or team configuration. For one to eight players.



available for Commodore 64 (3) and Atari XL/XE computers at a suggested retail of only \$24.95.

Screen shots from Commodore 64

Commodore 64 and Atari are registered trademarks of Commodore Electronics, Ltd., and Atari Inc.

#### Do

Guts

- Stamina
- Intense concentration
- Fast reflexes
- Willingness to take risks
- Good eye-hand coordination

## If so, the Top Ganner Coll

- Fly solo or in team configuration
- Maneuver in 3-D space
- "See and avoid" techniques
- Advanced aerobatics: loops, rolls, G's, split S's
- Outfly the enemy

"You'll experience the wind in your face and the intense dog fighting action of some of the world's most honored and respected combat aviators: the original stick-and-rudder fighter pilots!"

> MAJOR BILL STEALEY, U.S.A.F. Reserve President, MicroProse (over 3,000 flying hours)



120 Lakefront Drive, Hunt Valley, MD 21030 (301) 567-1151

though, especially if you do a lot of printing.

If you want to understand how a buffer works, it helps to know what happens when the computer tells the printer to start printing. The individual character codes are sent one by one to the printer. A computer can output the characters much faster than the printer can receive and print them, so at regular intervals the printer has to send a signal asking the computer to stop for a moment. When the printer gets caught up, it tells the computer to resume. During this series of stop-and-go communications, the computer is busy; you can't use it until the printing is finished.

A printer buffer is a section of memory that connects between the computer and the printer. You might install it inside the printer or it might be in a separate box. When the computer transmits the various characters, the buffer receives and stores them in memory as fast as the computer can send them. The process doesn't take very long, because there are no pauses. The buffer then starts feeding the characters to the printer. In the meantime, you've got control of the computer, because as far as the computer knows, it has already printed out the whole file.

#### Out Of Paper

I have a 64, a disk drive, and an Okidata 120 printer. When I turn on the power to all three devices and there is no paper in the printer, the disk drive does not respond to any commands. Why does this happen?

#### Mark Hlavac

Many printers have a built-in paper sensor that can tell when you've run out of paper. If the paper runs out in the middle of printing a document or if you're using single sheets of paper, the sensor stops the printer, sending a signal to the printer to stop output. Some printers may make a beeping noise or start blinking a light when the paper is gone.

This feature is designed to prevent the printer from printing directly on the platen. It's also useful when you accidentally run out of paper; you can add new paper and continue where you left off.

Since printers and disk drives share the serial bus, the printer's request to stop sending data affects other devices on the bus. There's usually a way to turn off the paper sensor, either by sending a command to the printer or by changing a DIP switch. Check your manual for details.

#### SpeedCheck Alphabetizer

In the December 1985 issue, you published "SpeedCheck," a spelling checker for the SpeedScript word processor. After using it for a few months, I decided to check the words against a dictionary (the book kind). But the words are arranged by the order they're entered in; they're not in alphabetical order.

I would appreciate an explanation of how to read the dictionary files, and, if possible, a program to alphabetically sort the entries. This would aid in looking for duplicate entries and checking for correct spelling.

#### John Edward

First a few notes about how "SpeedCheck" stores words in the files. Twenty-six files hold the words, one file for each letter of the alphabet. The filenames range from "A" to "Z". Every word in a file starts with the same letter, so the first letter is omitted. For example, if the file named "D" contains the words delete and delicious, they appear in the file as elete and elicious, because the first letter is already known.

SpeedScript stores text as screen codes, so SpeedCheck follows this convention. The letters a, b, and c have screen codes 1, 2, and 3, rather than ASCII codes 65, 66, and 67. Some characters use the same number for both screen and ASCII codes (the character 5 is a 53 in both lists, for example). Before alphabetizing or printing to the screen, you'd have to convert the screen codes to ASCII.

Also, there are no separators between words in the dictionary. SpeedCheck adds the number 128 to the screen code for the last character in each word. When you're reading through the file, you have to watch for numbers higher than 127. One final note: The first character in every word file is a 13, which should be ignored (this is necessary for reasons we can't go into here).

The following program reads through a SpeedCheck word file, alphabetizes the words, and prints them to the screen:

- ES 10 L\$="A":PRINT "READING FIL E ";LS
- HG 20 OPEN1,8,2,L\$
- FF 3Ø FORJ=ØTO1:GET#1,A\$:J=ST: PRINT"."; FF 4Ø IFA\$>CHR\$(127)THENT=T+1
- PA 50 NEXTJ:CLOSE1 AD 60 PRINT: PRINT, T; "WORDS FOU
- ND": DIMWS(T) FK 70 PRINT "READING WORDS INTO
- MEMORY"
- MR 80 OPEN1,8,2,L\$:GET#1,A\$
- DC 90 FORJ=1TOT
- CH 100 W\$(J)=L\$
- CJ 110 GET#1,A\$:IFA\$<CHR\$(128) THENWS(J)=WS(J)+CHRS(64+ASC(A\$)):GOTO110
- AX 120 W\$(J)=W\$(J)+CHR\$(ASC(A\$ ) - 64)
- DF 130 PRINTW\$(J), :NEXTJ :CLOSE
- AR 140 PRINT:PRINT \*\*\* ALPHABET IZING\*\*\*
- RJ 150 C=INT(T/2)
- BS 160 FL=0:FORJ=1TOT-C
- XX 170 IFW\$(J) <= W\$(J+C)THEN190 QS 180 TEMP\$=W\$(J):W\$(J)=W\$(J+
  - C):W\$(J+C)=TEMP\$:FL=1
- AH 190 NEXTJ:PRINT"\*"; :IF FL T

HEN FL=0:GOTO160

- SP 200 C=INT(C/2):IF C THEN 16 Ø
- MJ 210 PRINT: PRINT "DONE"
- BC 220 FORJ=1TOT:PRINTW\$(J),:N EXT

To read files other than "A", change the variable L\$ in line 10. Lines 30-50 determine how many words are in the file by counting any character higher than 127 (note that the system's STatus variable will equal zero as long as there's more in the file, so the FOR-NEXT index variable J is continually set back to zero as long as there is more to read).

Lines 90-130 READ the words into an array, converting them to ASCII in the process. Lines 150-200 then alphabetize the list, using a shell sort, which is faster than a simple bubble sort and simpler than the faster quick sort. Line 220 prints the alphabetized list to the screen. If you prefer a printed list, add OPEN 4,4: CMD4 just before line 220; then PRINT #4: CLOSE4 at the end of the program.

Note that the program simply prints a list of the words in alphabetical order; it doesn't actually alphabetize the words in the disk file. Although alphabetizing the file might seem a logical thing to do, it won't improve the performance of Speed-Check. In fact, for large dictionary files, alphabetizing the entries would almost certainly slow down checking. When checking words, SpeedCheck must read sequentially thorough the file searching for matches. Thus, the optimum arrangement for a SpeedCheck dictionary is to have the most commonly used words near the beginning of each file so that they will be found faster.


#### Scrambling Letters

I'm a brand-new subscriber with a 128, 1902 monitor, and 1571 drive. Would you please publish a short randomizing letters program? I like to work Scramlets (for example, CLORLS = SCROLL, or KEBRAM = EMBARK).

Robert Wessel

The program below works on all Commodore computers. It asks you to input a word and then prints ten scrambled versions. If you're trying to unscramble, enter the scrambled word and ten other scrambled versions will appear. You can then see if any look like normal English words.

- SF 10 PRINT"ENTER WORD TO BE S CRAMBLED."
- MF 20 INPUTW\$:SZ=LEN(W\$):DIM L \$(SZ)
- XH 30 FORJ=1TOSZ:L\$(J)=MID\$(W\$ , J , 1) :NEXT
- PM 40 FORJ=1TO10
- EG 50 FORK=1TOSZ:R=INT(RND(1)\* SZ+1)
- AX 60 TEMP\$=L\$(K):L\$(K)=L\$(R): L\$(R)=TEMP\$
- AK 70 NEXTK
- BD 80 FORK=1TOSZ:PRINTL\$(K);:N



Frankie have sent you over 60 tasks in your journey from Mundanesville through the Pleasure Dome. Tasks ranging from the trivial, to heroic feats of skill and intelligence. Whenever you complete these challenges a bar-chart will show your increase in the various elements of your personality and Pleasure points will be awarded.....

This combination awards you the minimum requirement (99% a *complete person*) to search for the Special Door – the Door to the Ultimate Experience – the heart of the <u>Pleasure Dome</u>.

Your goal is to become a *complete person* and to achieve this you must reach the top

on the Bar Charts (when the word BANG will light up above the personality factors) and achieve a score of 87,000 Pleasure Points.

WINODORE

"Best adventure game 1985" Commodore Computing International

FIREBIRD LICENSEES INC. P.O. BOX 49, RAMSEY, N.J. 07446 FACTSHEET/ORDER HOTLINE: 201.934.7373 COMMODORE 64/128 ARE TRADE MARKS OF COMMODORE BUSINESS MACHINES.



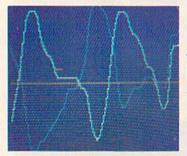
CONVERTS YOUR COMMODORE 64/128 INTO A HEALTH AND FITNESS SYSTEM.

Sports Training-A More Competitive You.

No matter what the sport, we have become a nation conscious of performing to win. We spend hours training, practicing, competing. Bodylink gives you the individual attention of the best pro—anytime you desire for as long as you wish—and at no extra cost. The Bodylink System provides instantaneous feedback on the exact manner in which your muscles are performing, enabling you to correct your swing or refine your pitch while still in motion. Bodylink allows a true two-way conversation between you and your body, giving you the winning edge.

#### MUSCLE COORDINATION PACKAGE-\$139.95

This package includes Bodylink, Standard EMG Sensor and Lead Set, Head-Band, three electrodes and two software cartridges containing several programs.



### Reducing Stress. A Healthier and More Productive You

Medical authorities now consider stress a major health risk which may result in migraines, ulcers, back pain and heart attacks. With Bodylink you have within reach a powerful stress reduction system. Bodylink allows you to focus on physical signs of stress such as muscle tension and skin temperature. By using this feedback, Bodylink quickly and effectively teaches you to reduce stress for a healthier and happier life.

#### STRESS REDUCTION PACKAGE \_\_\_ \$209.95

This package includes Bodylink, Biofeedback EMG Sensor and Lead Set, Head-Band, three Electrodes, Biofeedback Temperature Sensor, and two software cartridges containing several programs.



### Getting in Shape...Easier... Safer...More Effectively

Bicycle not included

Home exercise now becomes exciting and more effective. With Bodylink you can be sure you are exercising for maximum benefit. While using the aerobic exercise package, Bodylink monitors your heart rate and helps you determine the ideal level you need for aerobic gain. With the isometric muscle exerciser and training package, Bodylink guides you to do muscle developing exercises correctly and effectively. Bodylink motivates you to work harder if you are not reaching your target level, or helps you slow down if you are working too hard.

#### AEROBIC EXERCISE PACKAGE-\$199.95

This package includes Bodylink, Standard EMG Sensor and Lead Set, Leg-Band, Pulse Rate Sensor, and two software cartridges containing several programs.

ISOMETRIC MUSCLE EXERCISE & TRAINING PACKAGE—\$139.95 This package includes Bodylink, COMET, and two software cartridges containing several programs.

BODYLINK is a peripheral that plugs into the cartridge slot of the Commodore 64/128 computer. *Knowledge of computers or computer programming is NOT necessary to use BODYLINK.* You don't even need a disk drive to save your data. Various sensors are used to record internal signals from your body and relay them to BODYLINK. You simply place the sensor against the part of your body to be monitored and watch the result on your TV screen.

Commodore is a registered trademark of Commodore Electronics Limited.

DEALERS, PROGRAMMERS AND USER GROUPS INQUIRIES WELCOME

**LOOK BETTER! FEEL BETTER! COMPETE BETTER!** 

> With the BODYLINK "COMET"™ (COmputerized **Muscle Exerciser and** Trainer) attachment, you can build and tone the muscle groups of your stomach, chest, back, legs, and arms. COMET is a electronic muscle builder that is connected to BODY-LINK and sends a message to your TV screen when it's compressed or pulled.

#### **Introductory Offer** Order Now and Save 20% Offer expires September 30, 1986

DESCRIPTION		UNIT PRICE	GUANIIIY	IOIAL PRICE
Muscle Coordination Package		\$139.95	21 1 1 1	in the second
Isometric Muscle Exercise & Training Package		\$139.95		REPORTED IN
Aerobic Exercise Package		\$199.95		Protection of the
Stress Reduction Package		\$209.95		
MAIL ORDER TO: <b>BODYLOG, INC.</b> 34 MAPLE AVENUE ARMONK, N.Y. 10504 TISFACTION GUARANTEED! you are not completely satisfied, u may return the products within o days for a full refund.	Deduct 2 before en N.Y. Res applicab Subtotal Shipping total (Ov	rchandise 10% if postmarked ad of month idents please add le sales tax (Below \$200 Add er \$200 Add 2.5% AS OR APO ADD 55	1 5% of Sub- 6 of Subtotal)	

#### To purchase additional sensors and software separately **Call for More Information and** our product catalogue 914-273-6480 or 1-800-233-2911.

Make ch Charge t						~ (	<b>N</b> M	ACTE	
Gluige	U my (	) VIOA	. (	) DISC	JUVER	01(	) 101	ASIEI	KUARD
Name				APR 411	20120		1001	10.02	
Address.	-	-	-			-			-
City				State	of calls	Z	ip		-
Signature	e			audit	and and			Inhor	-
					П			Π	Π
Payment	must acc	compan	y ord	er.	Expi	res_		0.00	
All prices and notice. Not res				ge without				CG	9-1-86

#### EXT:PRINT QC 90 NEXTJ:PRINT:RUN

Scrambling is the opposite of sorting (see the previous letter), but the technique is basically the same. Instead of an IF-THEN to compare two members of a list and put them in order, you use the RND function to randomize two elements of the array, putting them in a random order.

#### Connecting A VCR And Computer Monitor

Could you please give me a complete set of directions on how to hook up a VCR to my 1702 monitor? Do I need special cables? Can I record and play tapes using the VCR and monitor?

Dan Andrichuk

It's quite easy to use a computer monitor with a video cassette recorder. There should be a jack on the back of your VCR labeled Video Out and another labeled Audio Out. These two outputs can be directed to the jacks called Video and Audio on the front of your 1702. Check the switch on the back to make sure it's set to the front (not the rear) connections.

The cable you use should have two RCA plugs on one end and two RCA plugs on the other. Look for the cable at a video or electronics store. The cable can also connect two VCRs together, to copy from one to another.

#### Translating Between Word Processors

I just upgraded from a word processor which used program files to one that uses sequential files. I would like to use my old files in the new program. Is there a program that can change them? Kevin L. McClintock

Try running your new word processor and when you're prompted for a filename to load, type filename,p. If that doesn't work, run your old word processor, load the file you want, and then save it with the name filename,s. Adding the ,p and ,s (for PRG and SEQ files) sometimes allows you to get around the incompatibility between files. You may see two additional characters at the beginning of the file when it's loaded into the new program.

If you succeed in loading files from your old word processor, you may encounter more serious problems. Some word processors, especially ones that use PRG files, save text as screen codes, the numbers you use for POKEing to the screen. Others, especially ones that use SEQ files, use Commodore ASCII codes, the CHR\$ numbers for PRINTing to the screen. If the file loads, but the characters look strange, this may be the situation. You may have to write a program that translates from one format to the other. Or check the documentation; if your old word processor saves files as screen codes, there's probably a way to create an ASCII file from within the program. You'd have to load a file from the old program and then resave it as an ASCII file.

There's one further problem you may run into, but it's minor. There's no standard for printer-formatting codes. If you use underlining, superscripts, or other such features, the codes that turn the functions on and off may turn into unpredictable characters when you transport the file from one word processor to another.

**Teaching Grammar To A Computer** Could you please tell me how an adventure game parser works, and write a short demo program?

**Rick Meyer** 

The following statements might be used in adventure game:

GET RING OPEN RED DOOR ASK FRIENDLY ELF ABOUT MAP

The first has the simplest structure a verb and an object. The second is a little more complicated because of the adjective. If a room has more than one door and the player says OPEN DOOR, the program has to be able to ask WHICH DOOR? The third statement is the most complex. ASK applies only to characters in the game (you wouldn't allow something like ASK DOOR ABOUT WIZARD, unless your game permits conversations with doors). Another consideration is that a friendly elf might be willing to talk, but a hostile elf, while able to talk, would not be amenable to chatting.

When you're writing your own adventure, it might be best to limit sentences to two words—a verb followed by an object—at least until you get the parser working. Before you start programming, make a list of verbs and objects you want to allow, and give each a number. Let's say the verbs will be GET, OPEN, and EX-AMINE. At the start of the program, READ these three words into a string array:

#### 10 DIM VB\$(3) 20 FOR J = 1 TO 3: READ VB\$(J): NEXT 30 DATA GET, OPEN, EXAMINE

In the main loop of the program, you'd input a string from the player, parse it (break it into individual words), and then act on the instructions:

400 PA\$ = "": INPUT PA\$: LP=

- LEN(PA\$): IF LP = 0 THEN 400
- 410 B = 0: FOR J = 1 TO LP 420 IF MID(PA,J,1) = CHR(32) THEN B = J - 1: J = LP + 1
- 430 NEXT J
- 440 IF B = 0 THEN PRINT "PLEASE ENTER A VERB AND AN OBJECT": GOTO 400
- 450 PV\$ = LEFT\$(PA\$,B)
- 460 M = 0
- 470 FOR J = 1 TO 3 480 IF PV\$ = VB\$(J) THEN M = J: J =

1000 490 NEXT J

#### 500 IF M = 0 THEN PRINT "I DON'T UNDERSTAND": GOTO 400 510 ON M GOSUB 800, 900, 1000 520 GOTO 400

Line 400 inputs the player action (PA\$) and tries again if nothing was typed. Lines 410-430 then try to find a space (CHR\$(32)), because a space will mark the boundary between the verb and object (on the 128, you could substitute the INSTR\$ function, which searches for the occurrence of a substring). If no space character is found, the program goes back to the IN-PUT line. Otherwise, the LEFT\$ in line 450 extracts the verb PV\$ from PA\$. Finally, the verb is checked against the list previously set up (lines 470-490). If a match is found, line 510 sends the program to the appropriate routine (GET at line 800, OPEN at 900, or EXAMINE at 1000)

Line 800 will parse the remainder of the string and respond appropriately. GET DOOR is impossible. GET RING would be fine if there was a ring inside the room (you'd use another array to keep track of which objects are in which rooms). GET SNAKE might have unpleasant consequences. And so on.

Adventure games rely heavily on arrays, as you may have noticed. If you can manage the verb-object parser, you can later expand the program to include adjectives and more complex statements.

#### Medical Computing

I am a practicing physician and have a Commodore 128. I would be very interested in knowing if there are any programs for physicians in the way of drug use or drug interaction. I would also be interested in any kind of program for physicians in office management.

Susan K. Pyle, M.D.

We have seen information about a service called MEDLINE, which is available on CompuServe (GO PCH). It contains indexes and abstracts from 3400 journals, with over 3.4 million references on drugs, diagnosis, surgery, and treatment programs. The fee for accessing this service is \$24 per hour. There are other services of this kind as well.

Even if the 3.4 million references were only 100 words (500 characters) apiece, around 1.7 billion bytes (1.7 gigabytes) of storage would be required. That much information would fill up more than 5000 double-sided 1571 disks, or 10,000 disks for the 1541. There may someday be a compact disc reader (CD-ROM player) which can handle such a large amount of data, but for now you can only access this kind of database by using a modem to connect with a mainframe.

A single disk would probably not hold enough information to provide a

## **GET UP TO 200 FUN-FILLED PROGRAMS EACH YEAR**when you subscribe now to COMPUTE!'s Gazette







Subscribe to COMPUTEI's Gazette today through this special introductory money-saving offer, and you'll be getting a lot more than just another computer magazine. That's because each issue of COMPUTEI's Gazette comes complete with up to 20 all-new, action-packed programs.

Subscribe now and you can depend on a steady supply of high quality, fun-filled programs for your Commodore computer—programs like Disk Editor, Mini-Filer, Arcade Baseball, Budget Planner, Sound Designer, *SpeedScript*, and hundreds of other educational, home finance and game programs the entire family can use all year long.

The superb programs you'll find in each issue are worth much, much more than the low subscription price.

And there's more to COMPUTE!'s Gazette than just exciting new programs. Month after month, the superb articles in COMPUTE!'s Gazette deliver the latest inside word on everything from languages to interfaces...from programming to disk drives.

Whether you're a novice or an experienced user, COMPUTEI's Gazette is the magazine for you. So subscribe today. Return the enclosed card or call 1-800-247-5470 (in lowa, 1-800-532-1272). <u>Do it now.</u>







GAZET

Computers And MIDI



ACTNOW

If attached order card is missing, write: COMPUTEI's Gazette P.O. Box 10955, Des Moines, IA 50950.

comprehensive and useful list of drug interactions.

There are a couple of choices you have for medical office management: general-purpose software or vertical-market software. For word processing, you won't need a specialized program; most word processors can handle office correspondence, regardless of whether it's for a doctor's office or an art supply store. For billing and insurance claims, you could use a standard accounting package, although you might have to adjust your procedures to fit the software. For something more specific, like software written for medical offices, you'll be more likely to find a package for CP/M mode than for either 64 mode or 128 mode.

#### 128 Text Screen Dump

Included on the Test/Demo disk for the 1571 disk drive are programs entitled "PRINT.UTIL" which provide users with a screen dump of the text screen whenever the SHIFT and CTRL keys are pressed simultaneously. Unfortunately, this program only has versions for the Commodore 64, Plus/4, and 16. Could you please provide a version for the 128?

#### Philip Russo

The program below prints a text screen dump of most 128 programs. The program does not print hi-res screens or sprites.

After you've entered the program, save a copy to tape or disk; then load it and type RUN. To activate the screen dump utility, type SYS 3072. Once this has been done, any time the CONTROL and SHIFT keys are pressed simultaneously, the screen is dumped to the printer. Make sure that the printer is turned on before you try to print the screen.

To deactivate the screen dump utility, press RUN/STOP-RESTORE.

- FM 10 FORA=3072T03238:READB:C= C+B:POKEA,B:NEXT:IFC<>20 513THENPRINT"DATA ERROR" :END
- XA 20 PRINT" {CLR}SYS 3072 TO A CTIVATE {20 SPACES}PRESS {SPACE}SHIFT+CONTROL TO {SPACE}PRINT"
- GM 30 DATA 120,169,13,141,20,3 ,169,12,141,21,3,88,96,1 65,211,201,5,208,89
- PA 40 DATA 216,169,128,141,26, 208,160,255,169,4,170,32 ,186,255,32,192,255,162,
- RQ 50 DATA 32,201,255,169,0,13 3,251,141,168,12,141,166 ,12,169,4,133,252,162,3
- PE 60 DATA 160,0,177,251,32,11 1,12,200,204,168,12,208,
- 245,230,252,202,48,9,208 MG 70 DATA 238,169,232,141,168
- ,12,208,231,169,13,32,21 Ø,255,169,13,32,210,255, 169
- GQ 80 DATA 4,32,195,255,32,204 ,255,120,169,129,141,26,

```
208,76,101,250,142,167,1

2

SA 90 DATA 141,169,12,41,63,14

,169,12,44,169,12,16,2,9

,128,144,4,166,244

QR 100 DATA 208,4,112,2,9,64,3

2,210,255,238,166,12,17

3,166,12,201,40,208,10

KK 110 DATA 169,0,141,166,12,1

69,13,32,210,255,174,16

7,12,96,0
```

#### **POKEing Around**

I need to learn a lot more about my 64 to use it efficiently. Any suggestions on reading material that will explain PEEKs and POKEs?

#### Dan Lemke

I've been trying to write some machine language programs. Instead of having to create operations for addition, sub-traction, multiplication, division, and exponentiation, I tried disassembling BASIC to find out what happens when the +, -, \*, /, and  $\uparrow$  keys are pressed. I've had no luck. Is it possible to use those parts of BASIC in a machine language program? If not, why?

Joseph N. Cox

What both of you are looking for is a memory map. Over the past few years, abbreviated memory maps have been published in COMPUTEI'S GAZETTE and elsewhere. For more detailed maps, we'd suggest Mapping the 64 and Mapping the VIC from COMPUTE! Books, both of which provide a comprehensive explanation of all memory locations (Mapping the 128 will be available soon). Each location in RAM is described, often with PEEKs and POKEs you can try out or a short program that illustrates a programming technique in BASIC or machine language.

In addition to the PEEKs and POKEs, you'll find information about the ROM routines that perform operations like addition, multiplication, and so on, with an explanation of setup routines that should be called first. The ROM routines are most useful in machine language programs, although BASIC programmers will find many handy SYSes which can be used in a program.

#### Upgrading CP/M

How can 128 owners obtain the latest revision of the CP/M system disk? I have not been able to get any information from Commodore about this. David L. Heritage

When you boot the CP/M disk, a version date appears on the screen. The latest revision we know of is 6 DEC 1985. Other versions have a June or August release date.

The December 6 CP/M version can communicate with a modem; earlier releases did not allow you to use a modem. It also recognizes the memory expander as drive m:. If you don't use your modem in CP/M mode and don't own a memory expander, you can probably get by with the older CP/M. The memory expander comes with the latest version of CP/M, so that's one way to obtain it. Also, since the beginning of the year, the December 6 version has been included with the 128.

If you want to upgrade, there are several ways to obtain the newer CP/M. You need a CP/M program called NEWSYS-. COM. When you run it, it rewrites parts of the system files CPM+ and CCP to transform them into the December 6 CP/M. NEWSYS.COM is in the public domain, and is available from many Commodore user groups and from groups that distribute public-domain software.

In addition, NEWSYS.COM is available for downloading from CompuServe and QuantumLink. Paradoxically, you can't download NEWSYS unless you have the new CP/M-and you can't have the new CP/M until you download NEWSYS. There are three ways to work around this problem. You can download in 64 or 128 mode to a Commodore formatted disk and then download a second program that reads a file from a Commodore disk and writes it to a CP/M disk. Or you can download a terminal program that runs in 128 mode, but can write to CP/M disks. Finally, if you own a 1571 disk drive, you can try to find someone who owns a modem and a Kaypro, Osborne, or Epson computer and who's willing to download NEWSYS from CompuServe (Quantum-Link is Commodore-specific, and won't work with these other computers). The 1571 is able to read disks from these computers.

#### Character Set Mover

I am writing a program for my Commodore 64 and 128 that uses custom characters. But it takes too long to copy the character set in BASIC. Could you provide me with a machine language routine that will speed up this process? I want to move the character set to location 12288.

#### John Hollis

We've written two routines—one for the 64, the other for the 128—to copy the character set from ROM to RAM at 12288. To change where the character set is copied to, change the number 48 in line 30 to the page number of the character set (the memory location divided by 256).

Line 20, in both programs, contains the necessary POKEs to set up an alternate character set at location 12288, then redefines one character (the @) to become a reversed space.

#### **Character Mover For 64**

EB 10 FORA=828T0859:READB:POKE A,B:NEXT:POKE56333,127:P OKE1,51:SYS828:POKE1,55

## **KEDREAD** for the Commodore 128 COMMODORE COMMODORE , COMMODORE



Detailed guide presents the 128's operating system, explains graphic chips, Memory Management Unit, 80 column graphics and commented ROM listings. 500pp \$19.95

developing your own system. Design

objects on your screen to dump to a

printer. Includes listings for '64 with Simon's Basic. 300pp \$19.95



Get all the inside information on BASIC 7.0. This exhaustive handbook is complete with commented BASIC 7.0 ROM listings. Coming \$19.95 Summer '86.




Filled with info for everyone. Covers 80 column hi-res graphics, windowing, memory layout, Kernal routines, sprites, software protection, autostarting. 300pp \$19.95



Insiders' guide for novice & advanced users. Covers sequential & relative files, & direct access commands. Describes DOS routines. Commented listings. \$19.95

 $(\mathbf{0})$ 

D



Abacus mum Software Essential guide for everyone interested in CP/M on the 128. Simple explanation of the operating system, memory usage, CP/M utility pro-grams, submit files & more. \$19.95

Commodore 128<sup>TM</sup> is a trademark of Commodore Electronics, Ltd.

## Abacus Software P.O. Box 7219 Dept. GA Grand Rapids, MI 49510 - Telex 709-101 - Phone (616) 241-5510

Optional diskettes available for all book titles - \$14.95 each. Other books & software also available. Call for the name of your nearest dealer. Or order directly from ABACUS using your MC, Visa or Amex card. Add \$4.00 per order for shipping. Foreign orders add \$10.00 per book. Call now or write for your free catalog. Dealer inquires welcome--over 1400 dealers nationwide.

Introduction to programing; problem

ities; much more.

Presents dozens of programming analysis; thorough description of all quick-hitters. Easy and useful BASIC commands with hundreds of techniques on the operating system, stacks, zero-page, pointers, the BASIC interpreter and more. \$16.95 examples; monitor commands; util-\$16.95

- SF 20 POKE56333,129:POKE53272, 28:FORA=12288T012295:POK EA,255:NEXT
- CR 30 DATA169,0,133,251,133,25 3,168,169,48,133,252,169 ,208,133,254,162,7,177,2 53
- PC 40 DATA145,251,136,208,249, 230,252,230,254,202,16,2 42,96

**Character Mover For 128** 

- FH 10 FORA=3072T03103:READB:PO KEA,B:NEXT:BANK14:SYS307 2:BANK15
- XC 20 POKE2604,28:POKE217,4:BA NK0:FORA=12288T012295:PO KEA,255:NEXT
- CR 30 DATA169,0,133,251,133,25 3,168,169,48,133,252,169 ,208,133,254,162,7,177,2 53
- PC 40 DATA145,251,136,208,249, 230,252,230,254,202,16,2 42,96

#### Math Conversions

I can't seem to find any information in my 128 System Guide about calculating cube roots. I have written about 100 programs with graphics for machine shop use, but I need the cube root function. Also, I never use the sine expressed in radians; I find if I divide the radians by 57.2958 I get the sine with which I'm familiar.

#### Edward Ellis

Just to the left of the RESTORE key is the up-arrow key ( $\uparrow$ ) which performs the function of raising a number to the given power. To find the cube of a number—five, for example—you can enter PRINT 5  $\uparrow$  3. For the cube root, raise the number to the onethird power: PRINT 125  $\uparrow$  (1/3). This function operates indirectly through logarithms, so you'll find that slight rounding errors are introduced. A 64 or 128 thinks that the cube root of 216 is not 6, but 6.00000001.

Your conversion factor for radians should work. But if you'd like a little more accuracy, multiply the measurement in radians by 180 and then divide by pi. The pi character (SHIFT- $\uparrow$ ) acts as a variable with a constant value of pi. To convert degrees into radians, multiply by pi and divide by 180.

#### **Hi-Res Text**

Besides the CHAR command, is there any other way to print text to the bitmapped graphics screen on the 128? Greg Bennett

The CHAR command is probably the easiest way to put text on the 128's hi-res screen, but there are a couple of other techniques available. (See "Commodore 128 Hi-Res Text Manipulation" in last month's issue.)

You could store the shapes in a shape

table, a list of lines and circles that define the various characters of the alphabet. You might begin with a  $100 \times 100$  grid and, for the letter X, decide to use a line from (0,0) to (95,95) and another line from (0,95) to (95,0). The numbers in parentheses are x- and y-coordinates.

The various lines and other shapes would have to be stored in an array indexed by the ASCII value of the character. To print a word like cat, you'd use MID\$ to pick out each letter, use ASC to find its ASCII code, and then look up the shape. The DRAW and CIRCLE commands would put the characters on the screen. The advantage of using such a table is that you can easily scale the text. If you wanted the characters to fit in an  $8 \times 12$  grid, you'd just multiply the x-coordinate by .08 and the y-coordinate by .12.

Another way to create your own custom characters is to use GSHAPE and SSHAPE, which act as a sort of rubberstamp function. First you'd create the character set (either with a drawing utility or with the graphics commands). SSHAPE saves a portion of the hi-res screen into a string variable and GSHAPE copies the shape back to the screen. The characters wouldn't necessarily measure eight pixels by eight pixels; you could invent characters of almost any size, up to the limits of GSHAPE and SSHAPE. Again, you'd probably want to save the shapes in an array.

#### Debugging Machine Language

I am trying to write a machine language program that would allow me to SYS 828 and change the screen and border colors, rather than use standard POKE commands.

What I want the program to do is increment the border color every time I press the f1 key, increment the background color when I press f3, and return to BASIC when I press the left arrow.

Here is a listing of what I've done so far:

	LDY STY	#\$00 \$D020	; border color
LOOP	JSR CMP	\$FFE4 #\$85	; get a key ; compare to f1
	BNE	LOOP	; compare to fi
	INY STY	\$D020	
	CMP	\$5F	; left arrow
	BNE RTS	LOOP	

#### Dennis E. Smith

You've got the right idea, but there are a few mistakes which will prevent the program from running correctly. Let's start with GETIN, the Kernal routine for getting a keypress, located at \$FFE4. The program increments the Y register (INY) to change the border color. But GETIN corrupts the Y register. The value in Y before JSR \$FFE4 isn't guaranteed to be there when the computer returns, so your program may be storing some unknown value in \$D020. Many of the Kernal routines affect the A, X, and Y registers. For a complete list of which routines affect which registers, see the Programmer's Reference Guide.

The following lines could be used to save the value of the Y register (TEMP is any free memory location):

#### STY TEMP JSR \$FFE4 LDY TEMP

For your purposes, you shouldn't have to bother with temporarily saving the Y register, however. A shorter way to accomplish the same thing (increment the border color) is to use the INC instruction: INC \$D020. You don't need the Y register at all.

A second problem occurs in the first BNE instruction. The three lines starting at the label LOOP check for a keypress, compare it to the f1 key, and branch back to the beginning of the loop if f1 wasn't pressed. This loop repeats over and over until the user presses f1. So far, so good.

A few lines down, the program checks to see if the left arrow is pressed. But remember, the only way to get past the BNE LOOP line was to press the f1 key. By the time you're checking for the arrow key, it's too late; the f1 key has already been pressed. The first BNE instruction should point forward to the next CMP instruction instead of branching back to get a key. If it's not the f1 key, then see if it's the arrow key.

The line CMP \$5F contains a common bug, one that's often difficult to recognize. It's comparing the value in the accumulator against the number in location \$5F. What the program should be doing is CMP #\$5F, comparing the actual value \$5F, which is the ASCII value for the left-arrow key. The number sign (#) is important.

The following program (for the 64 only) performs the functions you described in your letter. Pressing f1 changes the border color, and f3 changes the background. To exit the program and return to BASIC, press the left-arrow key above CTRL.

LOOP	JSR	SFFE4	; get key
2001	CMP	#\$85	; is it f1 key
	BNE	NEXT	
	INC	\$D020	; increment the
			border color
NEXT	CMP	#\$86	; is it f3
	BNE	NEXT2	
	INC	\$D021	; increment the
			background
			color
NEXT2	CMP	#\$5F	; is it left arrow
	BNE	LOOP	; not left arrow,
			get another
			key
	RTS		
			63



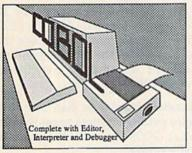


optimization, memory usage, I/O handling, 80 column hi-res graphics, faster, higher precision math functions, speed and space saving tips, more. A great package that no software library should be without. 128 Compiler \$59.95 64 Compiler \$39.95



For school or software development. Learn C on your Commodore with our indepth tutorial. Compile C programs into fast machine language. C-128 version has added features: Unix™-like operating system; 60K RAM disk for fast editing and compiling Linker combines up to 10 modules; Combine M/L and C using CALL; 51K available for object code;

Fast loading (8 sec. 1571, 18 sec. 1541); Two standard I/O librarys plus two additional libraries-math functions (sin, cos, sqrt, etc.) & 20+ graphic C-128 \$59.95 commands (line, fill, dot, etc.).




C-64 \$59.95 Now you can learn COBOL, the most widely used commercial programming language, on your 128 or 64. COBOL Compiler package comes complete with syntaxchecking editor, interpreter and symbolic debugging aids. New '128 version works with 40/80 column monitors and is faster than the '64 version. C-64 \$39.95 New! C-128 \$59.95

#### Speedterm-128

Flexible, command driven terminal software package. Supports most modems for the C-128. Xmodem and Punter file transfer protocol. VT52 and VT100 terminal emulation with cursor keys, large 45K capture buffer and user definable C-128 \$59.95 function keys.

Technical Analysis System for the C-64	\$59.95
Technical Analysis System for the C-128 Sept. '86	\$59.95
Ada Compiler for the C-64	\$39.95
VideoBasic Language for the C-64	\$39.95





interactive drawing package for accurate graphic designs. New dimensioning features to create exact scaled output to all major dot-matrix printers. Enhanced version allows you to input via keyboard or high quality lightpen. Two graphic screens for COPYing from one to the other. DRAW, LINE, BOX, CIRCLE, ARC, ELLIPSE available. FILL objects

with preselected PAT-TERNS; add TEXT; SAVE and RECALL designs to/from disk. Define your own library of symbols/objects with the easy-to-use OBJECT MANAGEMENT C-128 \$59.95 C-64 \$39.95 SYSTEM-store up to 104 separate objects.

SELLER



A

develop software using the best tools available-SUPER Pascal is your first choice. C-64 \$59.95

#### OTHER TITLES AVAILABLE: Chartpak

Easily create professional high-quality charts and graphs without programming. Immediately change the scaling, labeling, axis, bar filling, etc. to suit your needs. Accepts data from CalcResult and MultiPlan. '128 version has 3X the C-128 \$39.95 resolution of the '64 version.

#### C-64 \$39.95

#### Personal Portfolio Manager

Complete portfolio management system for the individual or professional investor. Easily manage your portfolios, obtain up-to-the-minute quotes and news, and perform selected analysis. Enter quotes manually or automatically through Warner Computer Systems. Oct. '86 C-128 \$59.95 C-64 \$39.95

#### Xper

XPER is the first "expert system" for the C-128 and C-64. While ordinary data base systems are good for reproducing facts, XPER can derive knowledge from a mountain of facts and help you make expert decisions. Large capacity. Complete with editing and reporting. C-64 \$59.95

Commodore 64<sup>®</sup> and Commodore 128<sup>™</sup> are trademarks of Commodore Electronics, Ltd. Unix™ is a trademark of Bell Laboratories



P.O. Box 7219 Dept. GA Grand Rapids, MI 49510 - Telex 709-101 - Phone (616) 241-5510 Call now for the name of your nearest dealer. Or to order directly by credit card, MC, AMEX of VISA call (616) 241-5510. Other software and books are available-Call and ask for your free catalog. Add \$4.00 for shipping per order. Foreign orders add \$12.00 per item. Dealer inquires welcome-1400+ nationwide.

### An Interview With

## **Nigel Shepherd** General Manager Of Commodore North America

Selby Bateman, Features Editor

For more than nine months, Nigel Shepherd has headed all Commodore operations in the United States and Canada, a period of both ups and downs for the West Chester, Pennsylvania-based computer company. But Shepherd is no newcomer to the Commodore fold. For the seven years preceding 1986, he was the highly successful general manager of Commodore Australia, with responsibility for the international company's business in Australia and Southeast Asia. Born and educated in Scotland, Shepherd joined Commodore Australia after serving as general manager of marketing for Bell & Howell in Australia.

With extensive background in the sales and marketing of both business systems and personal computers, Shepherd has had a crucial role this year in helping Commodore's president, Thomas Rattigan, weather tough financial problems, sizeable employee layoffs, slow-starting Amiga sales, and other corporate setbacks. At the same time, he's had a hand in promoting the very successful Commodore 128 computer and the continuously phenomenal Commodore 64 in its new 64C incarnation. Those who've met and worked with him describe Shepherd as both knowledgeable and candid, with a good sense of humor.

When COMPUTE!'s GAZETTE spoke with Shepherd, Commodore had recently announced that 128 sales were over the 600,000 mark. The new 64C, a recased 64 bundled with the icon-based GEOS operating system and QuantumLink telecommunications software, had been on the market just over a month. And Commodore officials, including Shepherd, were optimistic about increased sales of the Amiga during the third and fourth quarters of 1986.

Gazette: As far as you can tell at this point, what's been the initial response to the new 64C among consumers and retailers?

**Shepherd:** I think that there's probably a two-step answer to that. If you go back perhaps two and a half to three months ago [April and May], when we were first talking about a restyled Commodore 64, I think that they were fairly blasé about it. It was almost a so-what type attitude. Even though we did talk to them about packing in with that both *GEOS* and QuantumLink, there was a fair degree of cynicism. And then, of course, as you're probably aware, we increased the price of that product.

From that until today, we've had a fairly universal acceptance now of the higher price. That earlier degree of cynicism is turned into something very positive. I think we've had a very positive response to *GEOS* and to QuantumLink.

Gazette: When did the units first begin to be available?

**Shepherd:** We started shipping them right in the middle of June.

**Gazette:** Have you received any major indication of how things are moving?

**Shepherd:** We certainly had a positive response from our customers in terms of buying them in. It's probably too early to say how well they're selling out to the consumer because these same customers [retailers], of course—at least some of them—were still sitting on some stocks of the previous 64. And, of course, they'd be clearing them out first.

Certainly, in things like shows where we've exposed it, we've had people come to us and say, "Hey, can we only buy the case because we've got a 64?" [Laughs.] And "We'd love to swap cases," and that type of thing.

So, in terms of appearance, it's being well accepted. And the *GEOS* thing, I think most people see that as extending the 64's capabilities beyond what they originally thought they could do.

**Gazette:** Have you had any difficulty getting retailers to understand what *GEOS* is, and what it potentially offers?

**Shepherd:** That's a bit of a 50/50. I guess, to be quite frank, we don't necessarily expect the individual guy behind the counter at [a mass market retailer] to realize the implications of *GEOS*.

However, even these major outlets—a buyer—you know, we've taken the time and the effort to explain the implications of *GEOS* to them. And the buyers have been very positive about it. And they certainly see it being plus-value for the 64.


We've also had a pretty good response from industry magazines who, again, were a little bit like our Commodore's head of North American operations talks to the Gazette about the new 64C, *GEOS*, memory expansion for the 64, QuantumLink, prospects for the Amiga computer, and the company's financial situation.

customers, who initially started off with a fair degree of cynicism, saying we're putting a new look on the venerable Commodore 64. But I think most of the industry analogies of *GEOS*, the ones I've seen so far, have been very positive.

**Gazette:** What were the deciding elements in your decision, and Commodore's decision, to bundle *GEOS* with the 64C and to come out with a recased 64?

Shepherd: First, in terms of the recase-because that was really decided before the GEOS exerciseswhen we produced the 128, we felt that the 64, being that certainly it was a machine that was four-and-ahalf years old-it needed a bit updating. What was a good-looking machine four years ago wasn't necessarily a good-looking machine today. We decided that there should be in appearance more synergy between the 64 and the 128. Previously, of course, there were different colors and different shapes. We were looking for a synergy so that also, with accessories, it would be possible to mix and match disk drives and printers. And whether you had a 64 system or a 128 system, you would have a color coordination.

So that was part of it. The new 64 case doesn't cost us any more, nor does it cost us any less. So there wasn't any savings in that area. It was really a question of styling. Some people do want to put a 1571 disk drive on a 64 for example, or an MPS-1000 printer or an 803



printer on a 128. So we felt that synergy would do something for us in terms of appearance, in terms of display. So that was the major reason for the new-look 64.

**Gazette:** How about for *GEOS* itself? That was a decision made after the case. How did that come about?

Shepherd: That was developed, of course, by Berkeley Softworks. And they came to us initially with it as an alternative operating system that they intended to market themselves. The more we looked at that, we saw that as being a fairly substantial offering for the 64. And we felt that, with the Commodore 64, if we could encourage software houses to put a front-end on the programs for GEOS, we could offer on the 64 icons and a mouse capability for the price of under \$200 for the CPU. That was something substantial. So our decision to bundle it was really aimed at convincing the software community out here, "Look, there are substantial volumes of GEOS out there." And people would understand what GEOS was and that it would certainly be in the best interest of the software community to put an interface on the software for GEOS.

So that was the decision. We saw it as revitalizing the Commodore 64. It doesn't replace the Commodore 64 operating system, because you wouldn't put a *GEOS* front-end on games, for example there's no advantage.

We saw people who wanted to get access to the current 64 operating system; of course, they still can do that. But we can transform the 64 with greater capabilities, specifically in graphics and productivity, than it had previously.

Gazette: GEOS is now on disk. Any chance that it will be put on a ROM chip in the future?

**Shepherd:** Not at this stage. It's a fairly common question. It's something at this stage that we haven't looked at. As I understand it, the only way to do it with the current board layer—but, of course, that could be changed—was really to supplant the 64 operating system with the *GEOS* operating system. And we think at this stage, we just couldn't sacrifice the operating system.

**Gazette:** You had mentioned that at first you received—if not negative reactions—at least some raised eyebrows about the price. How is that working out?

**Shepherd:** That's basically totally dissipated. Sure, there's a strong argument to say that if the street price for the 64 goes from \$159 to about \$199, that there has to be some form of pro rata fewer purchases. Fewer people can afford \$199 than \$159. It's still early to say, but that doesn't look as if that's going to materialize.

"We're looking at...RAM expansion capability on the 64, which can be accessed through *GEOS*...at the 128mode version of *GEOS*."

Our research-and we did considerable research on this, not only on GEOS, but on the pricingindicated to us that people who at this stage don't have a home computer, but in the back of their mind thought, "One of these days I'm going to get a home computer, and it's going to be good for the kids"when we ran that survey, they indicated they thought a decent home computer would cost about a thousand dollars. Now sure, they didn't always segregate that into a CPU [central processing unit], a disk drive, and a printer. At the end of that research, when we said, "Hey, the 64 has a street price of \$199; you get a disk drive for approximately the same price," they were a bit surprised. So I think the people who were going to buy a fortnight ago were the people who were conscious of \$159. The people who are going to buy for the rest of this year, I don't think are really alert to the fact that the price has been increased. They just look at what's value for money.

And I think the other thing is that the retailers have never seen Commodore increase prices for something like five years. So, it was mind-boggling [Laughs]. They never thought they'd see the day Commodore would increase prices.

**Gazette:** We understand that there'll soon be a 128 version of *GEOS*. When might that be available? And we assume that it won't be in ROM either.

Shepherd: The 128 version of GEOS just now is approximately three months. The reason I say approximately is that we've got a number of things we're looking at with GEOS. We're looking at the possibility of putting a RAM expansion capability on the 64, which can be accessed through GEOS. We're looking at the 128-mode version of GEOS. Now what we have to determine as a company is what our priorities are. And indicate to Berkeley Softworks that we want the interface to the RAM disk first, or we want the 128 mode.

We don't see it really as being as crucial for the 128 inasmuch as the 128 already has 80-column capability. So it doesn't need *GEOS* to give it that. You can use the 64 version of *GEOS* on the 128, anyway, in 64 mode.

Nevertheless, to directly answer your question, you're looking roughly at three to four months from now [October-November]—a 128-mode version of *GEOS*.

**Gazette:** So the emphasis right now is memory expansion capability for the 64 through the interface from Berkeley.

**Shepherd:** It's that. It's also liaison with other software houses in terms of encouraging them to put *GEOS* on the front-end of their software.

**Gazette:** Do you have any idea when the memory expansion might be available for the 64?

### On disk for 64K Apple® II series and C-64\* IBM® version coming soon. the overall map.

SHARD OF SPRING" the new multiple Character role-playing game from SSI promises an adventure unbounded by the promises an adventure undounded by the mundane constraints of reality. It is set in a world where magic eventides the laws of physics, where monsters, gromes and eves outnumber mere humans your quest is to outhunder mere numaris rour quest is a recover the wondrous Shard, the giver of eternal Springtime. This precious crystal has been stolen by a demonic sorceress. Assemble five characters and endow them with different combinations of speed, in-Nellect, strength, endurance, and warriot Nizardry skills. Then guide them wisely through evil dungeons and treacherous lands as they search to regain the Shard. This fantasy game boasts a unique teature. During combat, the tactical screen is an exact zoom in shot of where you are on

FIF

STRATEGIC SIMULATIONS, INC.

Shardors

For excitement that is unreal and unbearable, check out these games at your local computer/software or game store today. CONDITIENT SOTIVABLE OF GATHE SLOTE (DODAY) In there are no convenient stores near you, VISA MC card holders can order there \$39.95 games MC card holders **tell-tree gold-As-dolb**, **1355** (Inclusion) calling **tell-tree gold-As-dolb**, **1355** (SMULATIONS: INC- 1045 N. Remote SMULATIONS: INC- 1045 N. California residents MULATIONS: INC- 94043. California residents and add \$2.00 for shipping and handling and add \$2.00 for shipping and handling VIETE FDB. A TREE COLOR CALIFOR OF ALL PORE WITTE FDB. A TREE COLOR CALIFOR OF ALL PORE In ROADWAR 2000", you get to break a new set of rules, namely the law of sale driving. In the year 2000, bacteriological warfare has ripped apart the very tabric of American Civilization. Gities have turned into gangland prizes, the highways, into battle-Generation of the patriolic leader of a road gang you are asked by what is left of the Federal Government to locate eight scientists and return them to a secret underground lab to develop a cure for the dreaded disease. As you crisscross the nations highways on your desperate mission, you must constantly battle mutants cannibals, and rival road Dattle mutants, cannoars, and rival road gangs for new recruits, vehicles, subplies, food, gas, guns, ammunition, and medicine. In this brutal land, they are more precious On disk for 48K Apple<sup>®</sup> II series and C-64<sup>®</sup> than gold.



STRATEGIC SIMULATIONS, INC.

RDFE

ADWAR



	/
	CALL
COMMODORE 128: ON SALE NOW!!! 1670 \$134.95 MPS-1000\$247.9	estimation of the second secon
C128 1571, 1572 DRIVES 1902 MONITOR 1350 MOUSE 1700, 1750 RAM EXPANSION	CALL Hit
SAVE A BUNDLE PACKAGE DEAL CALL FOR D	S AVAILABLE Ho
NEW COMM	DOORE GAC
Now bundled with GEOS and Quantrum Link!! Sill compatible with all C64 programs!!	
	R LOW PRICE!! DISK DRIVE!! RICE\$CALL
CMS	We are a Commodore Ga Authorized Service Center Gh
General Acct System for the C128 in 128 mode includes    General Ledger    Accts Receivable (   Billing Statements    Accts Payable    Check Writing    Job Costing    Payroll Costing    Payroll	Out of warranty repair rates: C-64. \$69,95 1541 \$79,95 C-128,1571 \$CALL Ma 1541,1571 align \$29,95 prices include all parts and labor, 30 day warranty, and UPS Su
TOTAL PRICE \$134.95	Tech Strate Stra
For 128 in 128 WORD PROCESSORS	or CPM modes
JANE \$22.95 VIZAWRITE 128 \$CALL WORDPRO 128 \$58.95 PAPERCLIP wispelloack \$48.95 WORD WRITER 128 wispellor \$49.95	PERFECT WRITER
SPREADSHEETS EPYX MULTIPLAN	SWIFTCALC 128 wisidways \$49.95 Bo PAPERBACK PLANNER 128 \$CALL Ca
DATABASES PROFILE 128 \$59.85 PERFECT PILER \$20 \$20 \$20 \$20 \$20 \$20 \$20 \$20 \$20 \$20	PAPERBACK FILER 128 SCALL Ha SUPERBASE (28
MISC 128 SOFTWARE VIZASTAR 128 SCALL MACH 128 S33.95 MATRIX from Prog. Periph. 347.95	DESK MANAGER 128

		1-8	00	)-46	8.	904	4
GAME GALLERY	ennin			annan an a		mannannanna	
Educational Software to		Sky Fox	\$24.95	Witness	\$25.95	Solo Flight	\$24.95
All Games stocked f	or quick	Software Golden Oldies.	\$16.95	Zork I	\$22.95	Spitfire Ace	\$21.95
ship!!! Games work on I in 64 mode	64 or 128	Touchdown Football		Zork II		Top Secret	\$24.95
BEST SELLING GAMES	annunna	Ultima IV 1 on 1/Dr. J-Bird	\$45.95	Zork III		RADARSOFT	\$24.05
Leaderboard	\$29.95	DATA EAST		ANY INFOCOM GAM		Maps USA	
Bard's Tale	\$32.95	Karate Champ	\$26.95			World Maps	\$34.95
Lord of Conquest	. \$24.95 Scall	Kung Fu master	\$26.95	Bank Street Music		HANDOM HOUSE	allella.
Hitchhiker's guide	\$22.95	Summer Games	\$26.95	Writer Bank Street Storybook		Garfield	\$17.95
F-15 Strike Eagle	. \$21.95	Summer Games II	\$26.95	Castle Clobber		Garfield Double Dares Snoopy's reading	\$17.95
Karateka	\$19.95	Temple Trilogy	\$29.95	Halley Project	\$27.95	machine	
Kung Fu (Spinnaker) Flight Simulator II		Winter Games	\$27.95	Indiana Jones		Snoopy's sky writer	
FS II Scenery disks		World's Greatest Baseball	\$24.95	Quake minus one Shadowfire		Snoopy's writer	
Jet		World's Greatest	024.00	The Perfect Score: Pres		G.I. Paper Airplane cons	
Microleague Baseball Microleague general ma		World's Greatest Football	\$28.95	Sat		JK Lasser's Income Tax	
		World Karate Cha CALL FOR PRICES ON (		The Lords of Midnight		guide	\$39.95
disk Microleague 1985		EPYX PRODUCTS	THER	CALL FOR PRICING ON		Kermit's Story Maker NY Times Crossword Pu	
teams		INEGCOM////////////////////////////////////	mmm	MINOSCAPE PRODUCT MICROPROSE	9////////	Vol. 1 or 2	\$14.95
Hobbit Sargon III	Sall	Cut Throats	\$22.95	Acrojet	\$24.95	Spy Hunter	\$31.95
Murder by the Dozen .		Deadline	\$25.95	Crusade in Europe	\$27.95	Star Trek-Kobayashi alt.	\$29.95
ACCESS		Enchanter	\$25.95	Decision in the Desert.	\$27.95	Typing Tutor III	
Beach Head	\$24.95	Infidel		Gunship Conflict in Vietnam		SPECTRUM HOLOBYTE Gato	Scall
Beach Head 2	. \$29.95	Sorcerer.		Conflict in Vietnam Hellcat Ace		SPINNAKER	SCall
Leader Board Tourn.	#10 OF	Spellbreaker	\$29.95	Kennedy Approach		Adventure Creator	\$22.95
Disk	\$10.95	Suspect		NATO Commander		Alphabet Zoo	
ACCOLADE Dam Buster	\$22.95	Wishbringer	\$25.95	Silent Service	. \$24.95	Cosmic Combat	
Fight Night.	\$22.95					Delta Drawing	
Hard Ball	\$22.95					Facemaker Hey Diddle Diddle	
Law of the West PSI 5 trading co		22		ICO iss\$1		Homework Helper	Scall
ACTIVISION///////////////////////////////////		SP 1	Bo	t Handle\$1	0.95	In search of the most an	nazing
Alcazar	\$19.95	) p		ree Way \$C		thing	
Borrowed Time	. \$19.95	S)	00000000		000000	Snooper Troops I or II . SPRINGBOARD	310.95
Computer Fireworks Celebration		00		PECTRAVIDEO		Early Games	\$26.95
Countdown to	. \$19.95	10	QU	lick Shot\$	6.95	Easy As	\$29.95
shutdown	\$19.95	Sol		IOV		Piece of Cake Math	\$26.95
Fast Tracks Slot Car Const				JOY		100000000000000000000000000000000000000	UDIUID
Const	\$19.95			STICK		CALL FOR PRICI	
Garry Kitchen's Gamemaker	\$24.95	1 Com	BA	SIICR	5//	ALL STRATEG	
Ghostbusters	\$24.95		18			SIMULATION GA	MES
Great Amer RR	\$24.95	Distant contractory and	SV-		and the second se	90000000000000000000000000000000000000	ummm.
Hacker	. \$19.95	The second second second	in a starting	www.www.www.	mmm		
Little Computer People Master Of Lamps		C-64 BUSINESS		PRODUCTIVITY	() <i>)))))))</i>		
Mindshadow		C-64 WORD PROCESSO	RS//////				
Pitfall II: Lost Caverns.			Ceall	Swiftcalc 64		C-64 INTEGRATED PAC	KAGES
Space Shuttle		Paperback Writer	Scall	w/sideways		Vizastar 8K	\$79.95
	. \$19.95	Paperback Writer Dictionary	\$19.95	w/sideways Sideways	\$19.95	Vizastar 8K	\$79.95 \$call
AVALON HILL	\$19.95	Paperback Writer Dictionary Bank Street Writer	\$19.95 \$call	w/sideways Sideways Calc Result Adv (d.c)	\$19.95	Vizastar 8K Trio . Homepack	\$79.95 \$call \$39.95
Superbowl Sunday	. \$19.95 . \$26.95	Paperback Writer Dictionary Bank Street Writer Bank Street Speller	\$19.95 \$call \$34.95	w/sideways Sideways Calc Result Adv (d.c) . CARDEQ	\$19.95 \$67.00	Vizastar 8K Trio Homepack MISCELLANEQUS	\$79.95 \$call \$39.95
Superbowl Sunday Team Disk for SS	\$19.95 \$26.95 \$16.95	Paperback Writer Dictionary Bank Street Writer Bank Street Speller Cut & Paste(EOA)	\$19.95 \$call \$34.95 \$17.95	w/sideways Sideways Calc Result Adv (d,c) CARDCO Freeze Frame	\$19.95 \$67.00 \$39.95	Vizastar 8K Trio Homepack MISCELLANEOUS Estate power supply for C-64	\$79.95 \$call \$39.95 \$54.95
Superbowl Sunday Team Disk for SS BRODERBUND Championship Lode	\$19.95 \$26.95 \$16.95	Paperback Writer Dictionary Bank Street Writer Bank Street Speller Cut & Paste(EOA) Font Master II Wordpro 64	\$19.95 \$call \$34.95 \$17.95 \$34.95 \$34.95 \$36.95	w/sideways Sideways Calc Result Adv (d.c) . CARDCO Freeze Frame Numeric keypad 5 slot cart. exp	\$19.95 \$67.00 \$39.95 \$34.95 \$54.95	Vizastar 8K Trio Homepack MISCELLANEOUS Estate power supply for C-64 Koalapad	\$79.95 \$call \$39.95 \$54.95 \$59.95
Superbowl Sunday Team Disk for SS BRODERBUND Championship Lode Runner.	\$19.95 \$26.95 \$16.95 \$16.95	Paperback Writer Dictionary Bank Street Writer Bank Street Speller Cut & Paste(EOA) Font Master II Wordpro 64 Spellpro 64	\$19.95 \$call \$34.95 \$17.95 \$34.95 \$34.95 \$36.95 \$32.95	w/sideways Sideways Calc Result Adv (d.c) . CARDCO Freeze Frame Numeric keypad 5 slot cart. exp Simore Baic	\$19.95 \$67.00 \$39.95 \$34.95 \$54.95 \$49.95	Vizastar 8K Trio Homepack MISCELLANEGUS Estate power supply for C-64 Koalapad Koala Gibson Light pen.	\$79.95 \$call \$39.95 \$54.95 \$59.95
Superbowl Sunday Team Disk for SS BRODERBUND Championship Lode Runner. Lode Runner	\$19.95 \$26.95 \$16.95 \$24.95 \$24.95 \$24.95	Paperback Writer Dictionary Bank Street Writer Bank Street Speller Cut & Paste(EOA) Font Master II Wordpro 64 Spellpro 64 Wordpro 3 + /64	\$19.95 \$call \$34.95 \$17.95 \$34.95 \$34.95 \$36.95 \$32.95 \$14.95	w/sideways Sideways Calc Result Adv (d.c) . CARDCO Freeze Frame Numeric keypad 5 slot cart. exp Simore Baic	\$19.95 \$67.00 \$39.95 \$34.95 \$54.95 \$49.95	Vizastar 8K Trio Homepack MISCELLANEOUS/ Estate power supply for C-64 Koalagad Koala Gibson Light pen. Naverone 3 Stot	\$79.95 \$call \$39.95 \$54.95 \$59.95 \$49.95 \$49.95
Superbowl Sunday Team Disk for SS BRODERBUND Championship Lode Runner. Lode Runner Music Shop	\$19.95 \$26.95 \$16.95 \$24.95 \$24.95 \$24.95	Paperback Writer Dictionary Bank Street Writer Bank Street Speller Cut & Paste(EOA) Font Master II. Wordpro 64 Spellpro 64 Wordpro 3 + /64 Fleet System II.	\$19.95 \$call \$34.95 \$17.95 \$34.95 \$36.95 \$36.95 \$32.95 \$14.95 \$call	w/sideways Sideways Calc Result Adv (d.c) CARDCO Freeze Frame Numeric keypad 5 slot cart. exp 5 slot cart. exp S more Basic. PROLINE GT4	\$19.95 \$67.00 \$39.95 \$34.95 \$54.95 \$49.95 \$49.95 \$22.95	Vizastar 8K Trio Homepack MISCELLAKEQUS///// Estate power supply for C-64 Koalapad Koala Gibson Light pen Naverone 3 Slot expander	\$79.95 \$call \$39.95 \$54.95 \$59.95 \$49.95 \$49.95
Superbowl Sunday Team Disk for SS BRODERBUND Championship Lode Runner. Lode Runner	\$19.95 \$26.95 \$16.95 \$24.95 \$24.95 \$24.95 \$29.95	Paperback Writer Dictionary Bank Street Writer. Bank Street Speller. Cut & Paste(EOA) Font Master II. Wordpro 64. Spellpro 64. Wordpro 3 + /64. Fleet System II. Paperclip. Wrspellpack.	\$19.95 \$call \$34.95 \$17.95 \$34.95 \$36.95 \$32.95 \$14.95 \$call \$37.95	w/sideways Sideways Calc Result Adv (d,c) CARDCO Freeze Frame Numeric keypad 5 slot cart. exp 5 slot cart. exp 5 slot cart. exp 6 Simore Basic PROLINE GT4 tast save, fast load cart C Power, C compiler.	\$19.95 \$67.00 \$39.95 \$34.95 \$54.95 \$49.95 \$49.95 \$22.95 ridge \$call	Vizastar 8K Trio Homepack MisCELLANEQUS/ Estate power supply for C-64 Koalagad Koala Gibson Light pen. Naverone 3 Slot expander (BRAPHICS) Print Shop.	\$79.95 \$call \$39.95 \$54.95 \$59.95 \$49.95 \$49.95 \$27.95 \$25.95
Superbowl Sunday Team Disk for SS (RROBCREUND) Championship Lode Runner. Lode Runner. Music Shop. (BLUE CHIP) Baron. Millionaire	\$19.95 \$26.95 \$16.95 \$24.95 \$24.95 \$29.95 \$29.95 \$24.95 \$24.95 \$24.95 \$24.95	Paperback Writer Dictionary Bank Street Writer. Bank Street Speller Cut & Paste(EOA) Font Master II Wordpro 64 Spellpro 64 Wordpro 3 + /64 Fleet System II Paperclip Paperclip w/spellpack Mirage Professional	\$19.95 \$call \$34.95 \$17.95 \$34.95 \$34.95 \$36.95 \$32.95 \$14.95 \$37.95 \$49.95	W/sideways Sideways Calc Result Adv (d.c) CARDCO Freeze Frame Numeric keypad 5 slot cart. exp S more Basic. PROLINE GT4 fast save, fast load cart C Power, C compiler. CADPIC	\$19.95 \$67.00 \$39.95 \$34.95 \$54.95 \$49.95 \$49.95 \$22.95 ridge \$call \$36.95	Vizastar 8K Trio Homepack MISCELLAKEQUS/ Estate power supply for C-64 Koalapad Koalapad Koala Gibson Light pen Naverone 3 Slot expander GRAPHICS Print Shop Print Shop Companion	\$79.95 \$call \$39.95 \$54.95 \$59.95 \$49.95 \$27.95 \$22.95 \$22.95 \$24.95
Superbowl Sunday Team Disk for SS GRODERBUND////////////////////////////////////	\$19.95 \$26.95 \$16.95 \$24.95 \$24.95 \$29.95 \$29.95 \$24.95 \$24.95 \$24.95 \$24.95 \$24.95	Paperback Writer Dictionary Bank Street Writer. Bank Street Speller Cut & Paste(EOA) Font Master II Wordpro 64 Wordpro 64 Wordpro 64 Heet System II Papercilp Papercilp w/spellpack Mirage Professional WP	\$19,95 \$call \$34,95 \$17,95 \$34,95 \$36,95 \$32,95 \$14,95 \$37,95 \$49,95 \$36,95	W/sideways Sideways Calc Result Adv (d,c) CARDCO CARDCO Freeze Frame Numeric keypad 5 slot cart. exp 5 slot cart. exp 5 slot cart. exp 5 slot cart. exp GT4 fast save. fast load cart C Power. C compiler. CADPIC Cashbox.	\$19.95 \$67.00 \$39.95 \$34.95 \$54.95 \$49.95 \$49.95 \$22.95 ridge \$call \$36.95 \$36.95	Vizastar 8K Trio Homepack <b>MISCELAREGUS</b> Estate power supply for C-64 Koala Gibson Light pen. Naverone 3 Slot expander <b>GRAPHICS</b> Print Shop Print Shop Companion Graphics Library I, II, o	\$79.95 \$call \$39.95 \$54.95 \$59.95 \$49.95 \$27.95 \$22.95 \$24.95
Superbowl Sunday Team Disk for SS GRODERBUND////////////////////////////////////	\$19.95 \$26.95 \$16.95 \$24.95 \$24.95 \$29.95 \$29.95 \$24.95 \$24.95 \$24.95 \$24.95 \$24.95	Paperback Writer Dictionary Bank Street Writer. Bank Street Speller. Cut & Paste(EOA) Font Master II. Wordpro 64. Spellpro 64. Wordpro 3 + /64. Fleet System II. Paperclip. w/spellpack. Mirage Professional WP Trio	\$19,95 \$call \$34,95 \$17,95 \$34,95 \$36,95 \$32,95 \$14,95 \$37,95 \$49,95 \$36,95	w/sideways Sideways Calc Result Adv (d,c) CARDCO Freeze Frame Numeric keypad 5 slot cart. exp 5 more Basic PROLINE GT4 tast save. fast load cart C Power. C compiler. CADPIC Cashbox. Wordpro 64.	\$19.95 \$67.00 \$39.95 \$34.95 \$54.95 \$49.95	Vizastar 8K Trio Homepack MisCELLANEQUS/ Estate power supply for C-64 Koalapad Koala Gibson Light pen. Naverone 3 Slot expander GRAPHICS Print Shop Companion Graphics Library I, II, o III.	\$79.95 \$call \$39.95 \$59.95 \$49.95 \$27.95 \$27.95 \$225.95 \$24.95 \$16.95
Superbowl Sunday Team Disk for SS BRODERBUND Championship Lode Runner Lode Runner Music Shop Baron Milionaire Tyccon COMMODORE Sky Travel	\$19.95 \$26.95 \$16.95 \$24.95 \$29.95 \$24.95 \$24.95 \$24.95 \$24.95 \$24.95 \$24.95 \$24.95 \$24.95 \$24.95	Paperback Writer Dictionary Bank Street Writer. Bank Street Speller Cut & Paste(EOA) Font Master II. Wordpro 64. Spellpro 64. Spellpro 64. Heet System II. Paperclip Paperclip w/spellpack. Mirage Professional WP Trio Word Writer 64.	\$19.95 \$call \$34.95 \$17.95 \$34.95 \$36.95 \$32.95 \$14.95 \$call \$37.95 \$49.95 \$36.95 \$36.95 \$call	W/sideways Sideways Calc Result Adv (d.c) CARDCO Freeze Frame Numeric keypad 5 slot cart. exp S more Basic. PROLINE GT4 fast save, fast load cart C GT4 fast save, fast load cart C ADPIC Cashbox. Wordpro 64 Spellpro 64	\$19.95 \$67.00 \$39.95 \$34.95 \$54.95 \$49.95 \$49.95 \$22.95 ridge \$22.95 ridge \$22.95 s36.95 \$36.95 \$36.95 \$36.95 \$32.95	Vizastar 8K Trio Homepack MISCELLAKEQUS/ Estate power supply for C-64 Koalapad Koalapad Koala Gibson Light pen Naverone 3 Slot expander GRAPHICS Print Shop Print Shop Print Shop Companion Graphics Library I, II, o III Newsroom	\$79.95 \$call \$39.95 \$54.95 \$49.95 \$49.95 \$27.95 \$22.95 \$24.95 \$16.95 \$34.95
Superbowi Sunday Team Disk for SS GRODERBUMO Championship Lode Runner. Lode Runner. Music Shop. Stute CHIP Baron. Millionaire Tycoon COMMODBRE/ Sky Travel ELECTHONIC ARTS	\$19.95 \$26.95 \$16.95 \$24.95 \$24.95 \$24.95 \$24.95 \$24.95 \$24.95 \$24.95 \$24.95 \$24.95 \$24.95	Paperback Writer Dictionary Bank Street Writer. Bank Street Speller. Cut & Paste(EOA) Font Master II. Wordpro 64. Spellpro 64. Wordpro 3 + /64. Fleet System II. Paperclip. w/spellpack. Mirage Professional WP Trio. Word Writer 64. w/speller. Kid Pro Guo.	\$19.95 \$call \$34.95 \$34.95 \$36.95 \$32.95 \$32.95 \$call \$37.95 \$49.95 \$36.95 \$call \$36.95 \$call \$34.95 \$call \$34.95	w/sideways Sideways Calc Result Adv (d, c) CARDCO Freeze Frame Numeric keypad 5 slot cart. exp 5 slot cart. exp 6 Silot cart. exp 6 Silot cart. exp 9 ROLINE GT4 fast save. fast load cart C Power. C compiler. CADPIC C Sobbax. Wordpro 64 Spellpro 64 Profile 64 Profile 64	\$19.95 \$67.00 \$39.95 \$34.95 \$54.95 \$49.95 \$49.95 \$22.95 ridge \$36.95 \$36.95 \$36.95 \$36.95 \$36.95 \$32.95 \$32.95	Vizastar 8K Trio Homepack MisCELLANEQUS/ Estate power supply for C-64 Koalapad Koala Gloson Light pen. Naverone 3 Slot expander GRAPHICS Print Shop Companion Graphics Library I, II, o III. Newsroom Clip Art II. Clip Art II.	\$79.95 \$call \$39.95 \$59.95 \$49.95 \$27.95 \$27.95 \$24.95 \$24.95 \$16.95 \$34.95 \$19.95 \$19.95 \$26.95 \$26.95 \$26.95 \$27.95
Superbowl Sunday Team Disk for SS BROBCREUND Championship Lode Runner Lode Runner Music Shop Baron Millionaire Tycoon COMMODORE Sky Travel ELECTHONIC ARTS Adventure Constr	\$19.95 \$26.95 \$16.95 \$24.95 \$25 \$25 \$25 \$25 \$25 \$25 \$25 \$2	Paperback Writer Dictionary Bank Street Writer. Bank Street Speller Cut & Paste(EOA) Font Master II. Wordpro 64. Spellpro 64. Wordpro 3 + /64. Fleet System II. Paperclip w/spellpack. Mirage Professional WP Trio. Word Writer 64. w/speller kid Pro Quo Cir64/UATABASES//////	\$19.95 \$call \$34.95 \$17.95 \$34.95 \$34.95 \$36.95 \$32.95 \$14.95 \$call \$37.95 \$49.95 \$49.95 \$36.95 \$call \$34.95 \$32.95	W/sideways Sideways Calc Result Adv (d.c) CARDCO Freeze Frame Numeric keypad 5 slot cart. exp 5 slot cart. exp 5 slot cart. exp 6 Sidt cart. exp 6 Sidt Cart. exp 9 ROLINE 6 GT4 fast save, fast load cart C ADPIC Cashbox. Wordpro 64 Spellpro 64 PAL 64 PAL 64 POWER 64	\$19.95 \$67.00 \$39.95 \$54.95 \$54.95 \$49.95 \$22.95 ridge \$22.95 \$36.95 \$36.95 \$36.95 \$36.95 \$36.95 \$36.95 \$36.95 \$32.95 \$32.95	Vizastar 8K Trio Homepack MISCELLAKEGUS/ Estate power supply for C-64 Koalapad Koalapad Koalapad Koalapad Koalapad Stoate expander GRAPHICS/// Print Shop Print Shop Print Shop Companion Graphics Library I, II, o III Newsroom Clip Art I Clip Art I CADPIC	\$79.95 \$call \$39.95 \$54.95 \$59.95 \$49.95 \$27.95 \$27.95 \$22.95 \$24.95 \$16.95 \$34.95 \$16.95 \$34.95 \$19.95 \$call \$32.95
Superbowi Sunday Team Disk for SS <b>RROBERUNO</b> Championship Lode Runner. Lode Runner. Music Shop. <b>BLUE CHIP</b> Baron. Milionaire Tyccon <b>COMMODDRE</b> Sky Travel <b>ELECTHONIC ABTS</b> Adventure Constr Archon. 2.	\$19.95 \$26.95 \$16.95 \$24.95 \$24.95 \$29.95 \$24.95 \$24.95 \$24.95 \$24.95 \$24.95 \$24.95 \$24.95 \$24.95 \$27.95 \$18.95	Paperback Writer Dictionary Bank Street Writer. Bank Street Speller. Cut & Paste(EOA) Font Master II Wordpro 64 Wordpro 64 Wordpro 64 Papercip Papercip Papercip Papercip Word Writer 64 Wspeller Kid Pro Quo C-64/QATABASES Bank Street Filer	\$19.95 \$call \$34.95 \$17.95 \$36.95 \$32.95 \$14.95 \$37.95 \$37.95 \$34.95 \$36.95 \$34.95 \$32.95 \$34.95	Wisideways Sideways Calc Result Adv (d.c) CARDCO CARDCO Freeze Frame Numeric keypad 5 slot cart. exp 5 slot cart. exp 5 slot cart. exp 6 slot cart. exp 6 slot cart. exp 6 fat fast save, fast load cart C Power, C compiler. CADPIC Cashbox. Wordpro 64 Spellpro 64 Profile 64 PAL 64 POWER 64	\$19.95 \$67.00 \$39.95 \$34.95 \$54.95 \$49.95 \$49.95 \$22.95 \$36.95 \$36.95 \$36.95 \$36.95 \$36.95 \$36.95 \$36.95 \$32.95 \$32.95 \$32.95 \$32.95	Vizastar 8K Trio Homepack MISCELLANEGUS//// Estate power supply for C-64 Koalapad Koalaga	\$79.95 \$call \$39.95 \$59.95 \$49.95 \$27.95 \$27.95 \$22.95 \$16.95 \$34.95 \$16.95 \$34.95 \$19.95 \$call \$32.95 \$19.95
Superbowi Sunday Team Disk for SS (RROBCREUMO////////////////////////////////////	\$19.95 \$26.95 \$16.95 \$24.95 \$24.95 \$29.95 \$24.95 \$24.95 \$24.95 \$24.95 \$24.95 \$24.95 \$24.95 \$27.95 \$18.95 \$27.95 \$18.95	Paperback Writer Dictionary Bank Street Writer. Bank Street Speller. Cut & Paste(EOA) Font Master II. Wordpro 64. Spellpro 64. Wordpro 3 + /64. Fleet System II. Paperclip w/spellpack. Paperclip w/spellpack. Mirage Professional WP Trio Word Writer 64 w/speller Kid Pro Quo <b>D:64:/0ATABASES</b> ///// Bank Street Filer Consultant.	\$19.95 \$call \$34.95 \$17.95 \$34.95 \$36.95 \$32.95 \$14.95 \$call \$37.95 \$49.95 \$36.95 \$call \$34.95 \$32.95 \$34.95 \$34.95 \$33.95	w/sideways Sideways Calc Result Adv (d.c) CARDCO Freeze Frame Numeric keypad 5 slot cart. exp 5 more Basic PROLINE GT4 tast save. fast load cart C Power. C compiler. CADPIC Cashbox. Wordpro 64 Profile 64 Profile 64 Profile 64 PAL 64 POWER 64 DOUEDX;64////////////////////////////////////	\$19.95 \$67.00 \$39.95 \$34.95 \$54.95 \$49.95 \$22.95 * * \$22.95 * \$36.95 \$36.95 \$36.95 \$36.95 \$36.95 \$36.95 \$32.95 \$32.95 \$32.95 \$32.95	Vizastar 8K Trio Homepack MisCELLANEQUS/ Estate power supply for C-64 Koalapad Koala Gloson Light pen. Naverone 3 Slot expander GRAPHICS Print Shop Companion Graphics Library I, II, o III. Newsroom Clip Art II. CADPIC Screen Dumper 64 Financial & Accounting	\$79.95 \$call \$39.95 \$54.95 \$59.95 \$49.95 \$27.95 \$225.95 \$24.95 \$16.95 \$24.95 \$16.95 \$34.95 \$call \$32.95 \$call \$32.95 \$19.95
Superbowl Sunday Team Disk for SS BRODERBUND////////////////////////////////////	\$19.95 \$26.95 \$16.95 \$24.95 \$27.95	Paperback Writer Dictionary Bank Street Writer. Bank Street Speller. Cut & Paste(EOA) Font Master II Wordpro 64 Wordpro 64 Wordpro 64 Papercip Papercip Papercip Papercip Word Writer 64 Wspeller Kid Pro Quo C-64/QATABASES Bank Street Filer	\$19.95 \$call \$34.95 \$17.95 \$36.95 \$32.95 \$14.95 \$37.95 \$49.95 \$38.95 \$38.95 \$32.95 \$32.95 \$32.95 \$32.95 \$34.95 \$32.95 \$34.95 \$39.95 it	W/sideways Sideways Calc Result Adv (d.c) CARDCO Freeze Frame Numeric keypad 5 slot cart. exp 5 slot cart. exp 6 slot cart. exp 6 slot cart. exp 6 slot cart. exp 6 slot cart. exp 9 ROLINE 6 slot. C Power, C compiler. C Power, C C Power, C C Compiler. C Power, C C Power, C C Compiler. C Power, C C Power, C C C Power, C C C Power, C C C Power, C Pow	\$19.95 \$67.00 \$339.95 \$34.95 \$54.95 \$49.95 \$49.95 \$49.95 \$32.95 \$32.95 \$32.95 \$32.95 \$32.95 \$32.95 \$32.95 \$32.95 \$32.95 \$32.95 \$32.95	Vizastar 8K Trio Homepack MISCELLANEGUS//// Estate power supply for C-64 Koalapad Koalaga	\$79.95 \$call \$39.95 \$54.95 \$59.95 \$49.95 \$27.95 \$27.95 \$24.95 \$16.95 \$34.95 \$16.95 \$34.95 \$19.95 \$call \$32.95 \$19.95
Superbowi Sunday Team Disk for SS GROGERBUMO////////////////////////////////////	\$19.95 \$26.95 \$16.95 \$24.95 \$24.95 \$24.95 \$24.95 \$24.95 \$24.95 \$24.95 \$24.95 \$24.95 \$24.95 \$27.95 \$18.95 \$18.95 \$27.95 \$18.95 \$37.95 \$37.95 \$37.95	Paperback Writer Dictionary Bank Street Writer. Bank Street Speller. Cut & Paste(EOA) Font Master II. Wordpro 64. Spellpro 64. Wordpro 3 + /64. Fleet System II. Paperclip w/spellpack. Mirage Professional WP Trio. Word Writer 64. w/speller Kid Pro Guo. Cr64/DATABASES. Bank Street Filer Consultant. Mirage Database w/Repo gen Profile 64.	\$19.95 \$call \$34.95 \$34.95 \$32.95 \$32.95 \$32.95 \$32.95 \$34.95 \$32.95 \$34.95 \$37.95 \$34.95 \$34.95 \$34.95 \$34.95 \$34.95 \$34.95 \$34.95 \$34.95 \$34.95 \$33.95	W/sideways Sideways Calc Result Adv (d,c) CARDCO Freeze Frame Numeric keypad 5 slot cart. exp 5 more Basic PROLINE GT4 fast save. fast load cart C Power. C compiler. CADPIC C Power. C compiler. CADPIC Cashbox. Wordpro 64 Spelipro 64 Profile 64 PAL 64 POWER 64 TOOLBOX.64 CITLIDES/// Merlin 64 Fast Load Vorpal fast loader	\$19.95 \$67.00 \$339.95 \$34.95 \$54.95 \$49.95 \$49.95 \$22.95 ridge \$call \$36.95 \$36.95 \$36.95 \$36.95 \$36.95 \$36.95 \$32	Vizastar 8K Trio Homepack MiSCELLANEQUS/ Estate power supply for C-64 Koalapad Koala Gloson Light pen Naverone 3 Slot expander GRAPHICS Print Shop Print Shop Companion Graphics Library I, II, o III. Newsroom Clip Art II. CADPIC Screen Dumper 64 Financial & Accuanting Softsync Pers Acct. Cont. Home Acct. Timeworks General Ledy	\$79.95 \$call \$39.95 \$54.95 \$49.95 \$27.95 \$27.95 \$22.95 \$24.95 \$16.95 \$34.95 \$19.95 \$call \$32.95 \$19.95 \$call \$32.95
Superbowl Sunday Team Disk for SS BROBCREUND Championship Lode Runner Lode Runner Music Shop Baron Millionaire Tycoon COMMODORE Sky Travel Sky Travel Sky Travel Adventure Constr Adventure Constr Archon Archon 2. Boulder Dash. Carriers at War Europe Ablaze Hard Hat Mack Heart of Africa.	\$19.95 \$26.95 \$16.95 \$24.95 \$24.95 \$29.95 \$24.95 \$24.95 \$24.95 \$24.95 \$24.95 \$24.95 \$27.95 \$18.95 \$27.95 \$18.95 \$37.95 \$37.95 \$37.95 \$37.95 \$37.95 \$37.95	Paperback Writer Dictionary Bank Street Writer. Bank Street Speller Cut & Paste(EOA) Font Master II. Wordpro 64. Spellpro 64. Wordpro 3 + /64. Fleet System II. Paperclip w/spellpack. Mirage Professional WP Trito. Word Writer 64. wispeller Kid Pro Quo C:64/QATABASES. Bank Street Filer Consultant. Mirage Database w/Repc gen Profile 64. Data Manager	\$19.95 \$call \$34.95 \$17.95 \$36.95 \$32.95 \$49.95 \$call \$37.95 \$call \$34.95 \$call \$37.95 \$call \$34.95 \$call \$34.95 \$call \$34.95 \$call \$34.95 \$call \$32.95 \$call \$32.95 \$call \$cal \$ca	W/sideways Sideways Calc Result Adv (d.c) CARDCO Freeze Frame Numeric keypad 5 slot cart. exp 5 more Basic. PROLINE GT4 fast save. fast load cart C POWER, C compiler. CADPIC Cashbox. Wordpro 64 Spellpro 64 Profile 64 POWER 64 TOULBOX/64 UTILITIES Merlin 64 Fast Load. Vorpal fast loader Quest Stat manager.	\$19.95 \$67.00 \$39.95 \$34.95 \$54.95 \$54.95 \$54.95 \$22.95 \$36.95 \$36.95 \$36.95 \$36.95 \$36.95 \$36.95 \$36.95 \$32.95 \$33.95 \$33.95 \$35 \$35 \$35 \$35 \$35 \$35 \$35 \$3	Vizastar 8K Trio Homepack MiSCELLAKEQUS/ Estate power supply for C-64 Koalapad Koala Gibson Light pen Naverone 3 Slot expander GRAPHICS/// Print Shop Print Shop Print Shop Companion Graphics Library I, II, o III. Newsroom Clip Art I. CADPIC Screen Dumper 64 Financial & Accounting Sottsync Pers. Acct. Timeworks General Ledy A/P, Payroll.	\$79.95 \$281 \$39.95 \$59.95 \$49.95 \$27.95 \$27.95 \$25.95 \$24.95 \$16.95 \$24.95 \$16.95 \$34.95 \$19.95 \$28.95 \$19.95 \$28.95 \$19.95 \$22.95 \$19.95 \$22.95 \$19.95
Superbowi Sunday Team Disk for SS GRODERBUNG Championship Lode Runner. Lode Runner Music Shop. BLUE CHIP Baron. Milionaire Tyccoon Sky Travel ELECTHONIC ABIS Adventure Constr. Archon 2. Boulder Dash. Carriers at War Europe Ablaze Hard Hat Mack Heart of Africa Mail Order Monsters	\$19.95 \$26.95 \$16.95 \$24.95 \$24.95 \$24.95 \$24.95 \$24.95 \$24.95 \$24.95 \$24.95 \$24.95 \$24.95 \$27.95 \$18.95 \$27.95 \$18.95 \$27.95 \$18.95 \$27.95 \$18.95 \$27.95 \$18.95 \$27.95 \$18.95 \$27.95 \$18.95 \$27.95 \$18.95 \$27.95 \$18.95 \$27.95 \$18.95 \$27.95 \$18.95 \$27.95 \$18.95 \$27.95 \$18.95 \$27.95 \$18.95 \$27.95 \$18.95 \$27.95 \$18.95 \$27.95 \$28.95 \$27.95 \$28.95 \$27.95 \$28.95 \$27.95 \$28.95 \$27.95 \$28.95 \$27.95 \$28.95 \$27.95 \$27.95 \$28.95 \$28.95 \$29.95 \$2	Paperback Writer Dictionary Bank Street Writer. Bank Street Speller. Cut & Paste(EOA) Font Master II Wordpro 64. Spellpro 64. Wordpro 3 + /64. Fleet System II Papercip Papercip w/spellpack. Mirage Professional WP Trio. Word Writer 64 wispeller. Kid Pro Quo C-64./QATABASES Bank Street Filer. Consultant. Mirage Database w/Repc gen. Profile 64. Data Manager Kid Streat Streats/	\$19.95 \$call \$34.95 \$34.95 \$32.95 \$32.95 \$49.95 \$49.95 \$36.95 \$32.95 \$49.95 \$34.95 \$34.95 \$32.95 \$34.95 \$32.95 \$34.95 \$32.95 \$34.95 \$33.95 \$33.95 \$35.95 \$36.95 \$36.95 \$36.95 \$36.95	W/sideways Sideways Calc Result Adv (d.c) . CARDCO Freeze Frame Numeric keypad 5 slot cart. exp 5 more Basic. PROLINE GT4 tast save, fast load cart C Power, C compiler. CADPIC Cashbox. Wordpro 64 Profile 64. PAL 64 POWER 64 TOOLBOX:64 (UTILITES) Merlin 64 Fast Load. Vorpal fast loader. Ougal fast loader. Pal 64	\$19.95 \$67.00 \$39.95 \$34.95 \$54.95 \$49.95 #222.95 #100 \$36.95 \$36.95 \$36.95 \$36.95 \$36.95 \$36.95 \$32.95	Vizastar 8K Trio Homepack MisCELLANEQUS Estate power supply for C-64 Koala Gibson Light pen. Naverone 3 Slot expander GBAPHICS Print Shop Companion Graphics Library I, II, o III. Newsroom Clip Art I. Clip Art I. Clip Art I. Clip Art I. Clip Art I. Clip Art I. Clip Art I. Chapter 64. Financial (& Accounting Softsyne Pers. Acct. Cont. Home Acct. Timeworks General Ledg A'P. Payroll. Inventory. \$40	\$79.95 \$284 \$39.95 \$59.95 \$49.95 \$27.95 \$27.95 \$24.95 \$24.95 \$16.95 \$24.95 \$19.95 \$24.95 \$19.95 \$24.95 \$19.95 \$25.95 \$24.95 \$19.95 \$24.95 \$19.95 \$25.95 \$24.95 \$24.95 \$24.95 \$24.95 \$25.95 \$24.95 \$25.95 \$24.95 \$25.95 \$24.95 \$25.95 \$25.95 \$24.95 \$25.95 \$25.95 \$24.95 \$25.95 \$25.95 \$25.95 \$24.95 \$25.
Superbowi Sunday Team Disk for SS GROGERBUMO///// Championship Lode Runner. Lode Runner. Music Shop BLUE CHIP////// Baron. Milionaire Tyccon COMMODDRE///// Sky Travel Sky Travel Sky Travel Sky Travel Sky Travel Sky Travel Sky Travel Sky Travel COMMODDRE/// Sky Travel Sky Travel State Constr Archon 2. Boulder Dash. Carriers at War Europe Ablaze Hard Hat Mack Heart of Africa Mail Order Monsters. Movie Maker	\$19.95 \$26.95 \$16.95 \$24.95 \$24.95 \$24.95 \$24.95 \$24.95 \$24.95 \$24.95 \$24.95 \$24.95 \$24.95 \$27.95 \$18.95 \$37.95 \$37.95 \$37.95 \$37.95 \$37.95 \$24.95 \$24.95 \$24.95 \$24.95 \$24.95 \$25.95 \$27.95 \$25.95 \$27.95	Paperback Writer Dictionary Bank Street Writer. Bank Street Speller. Cut & Paste(EOA) Font Master II. Wordpro 64. Spellpro 64. Wordpro 3 + .64. Fleet System II. Paperclip w:spellpack. Mirage Professional WP Trio Word Writer 64. wispeller Kid Pro Quo <b>D:64.0ATABASES</b> Bank Street Filer. Consultan. Mirage Database w/Repo gen. Profile 64. Data Manager <b>C:64.SPBEADSHEETS/</b> Paperback Planner 64.	\$19.95 \$call \$34.95 \$34.95 \$32.95 \$32.95 \$32.95 \$37.95 \$37.95 \$36.95 \$32.95 \$34.95 \$34.95 \$32.95 \$34.95 \$32.95 \$34.95 \$33.95 \$34.95 \$33.95 \$34.95 \$34.95 \$34.95 \$34.95 \$35.95 \$36.95	W/sideways Sideways Calc Result Adv (d,c) CARDCO Freeze Frame Numeric keypad 5 slot cart. exp 5 more Basic PROLINE GT4 fast save. fast load cart C Power, C compiler. CADPIC Cashbox. Wordpro 64 Spelipro 64 Prolie 64 POWER 64 POWER 64 TOOLBOX.64 (CITLIDES) Merlin 64 Fast Load Vorpal fast loader Quest Stat manager. Pal 64 Power 64.	\$19.95 \$67.00 \$339.95 \$34.95 \$54.95 \$49.95 \$49.95 \$22.95 iridge \$22.95 \$32.95 \$32.95 \$32.95 \$32.95 \$32.95 \$32.95 \$32.95 \$32.95 \$32.95 \$32.95 \$34.95 \$24.95 \$34.95 \$32.95	Vizastar 8K Trio Homepack MiSCELLAKEQUS/ Estate power supply for C-64 Koalapad Koala Gibson Light pen Naverone 3 Slot expander GRAPHICS/// Print Shop Print Shop Print Shop Companion Graphics Library I, II, o III. Newsroom Clip Art I. CADPIC Screen Dumper 64 Financial & Accounting Sottsync Pers. Acct. Timeworks General Ledy A/P, Payroll.	\$79.95 \$284 \$39.95 \$59.95 \$49.95 \$27.95 \$27.95 \$24.95 \$24.95 \$16.95 \$24.95 \$19.95 \$24.95 \$19.95 \$24.95 \$19.95 \$25.95 \$24.95 \$19.95 \$24.95 \$19.95 \$25.95 \$24.95 \$24.95 \$24.95 \$24.95 \$25.95 \$24.95 \$25.95 \$24.95 \$25.95 \$24.95 \$25.95 \$25.95 \$24.95 \$25.95 \$25.95 \$24.95 \$25.95 \$25.95 \$25.95 \$24.95 \$25.
Superbowl Sunday Team Disk for SS BROBCREUND Championship Lode Runner Lode Runner Music Shop Baron Millionaire Tycoon COMMODORE Sky Travel Sky Travel COMMODORE Sky Travel Adventure Constr Adventure Constr Archon 2. Boulder Dash. Carriers at War Europe Ablaze Hard Hat Mack Heart of Africa Mai Order Monsters. Movie Maker Music Const. Set	\$19.95 \$26.95 \$16.95 \$24.95 \$24.95 \$29.95 \$24.95 \$24.95 \$24.95 \$24.95 \$24.95 \$24.95 \$27.95 \$18.95 \$27.95 \$18.95 \$37.95 \$37.95 \$37.95 \$37.95 \$24.95 \$24.95 \$24.95 \$24.95 \$24.95 \$24.95 \$24.95 \$24.95 \$24.95 \$24.95 \$27.95 \$27.95 \$27.95	Paperback Writer Dictionary Bank Street Writer. Bank Street Writer. Bank Street Speller. Cut & Paste(EOA) Font Master II. Wordpro 64. Spellpro 64. Wordpro 3 + /64. Fleet System II. Paperclip w/spellpack. Mirage Professional WP Trio. Word Writer 64. wspeller Kid Pro Quo. Cr64/UATABASES/ Bank Street Filer Consultant. Mirage Database w/Repo gen Profile 64. Data Manager Cutast r64.	\$19.95 \$call \$34.95 \$34.95 \$32.95 \$32.95 \$32.95 \$49.95 \$call \$37.95 \$49.95 \$call \$36.95 \$call \$34.95 \$call \$37.95 \$49.95 \$call \$36.95 \$call \$34.95 \$call \$	W/sideways Sideways Calc Result Adv (d.c) . CARDCO Freeze Frame Numeric keypad 5 slot cart. exp 5 more Basic. PROLINE GT4 tast save, fast load cart C Power, C compiler. CADPIC Cashbox. Wordpro 64 Profile 64. PAL 64 POWER 64 TOOLBOX:64 (UTILITES) Merlin 64 Fast Load. Vorpal fast loader. Ougal fast loader. Pal 64	\$19.95 \$67.00 \$39.95 \$34.95 \$49.95 \$49.95 \$49.95 \$22.95 \$36.95 \$36.95 \$36.95 \$36.95 \$36.95 \$36.95 \$36.95 \$32.95 \$33.95 \$33.95 \$33.95 \$33.95 \$35.95	Vizastar 8K Trio Homepack Homepack State power supply for C-64 Koalapad Koala Gibson Light pen. Naverone 3 Slot expander GRAPHICS Print Shop Companion Graphics Library I, II, o III. Newsroom Clip Art I. CADPIC Screen Dumper 64 Financial & Accounting Softsync Pers. Acct. Timeworks General Ledg A P. Payroll. Inventory S40 Cashbox. Timeworks Electr. Checkbook.	\$79.95 \$281 \$39.95 \$59.95 \$49.95 \$27.95 \$25.95 \$24.95 \$24.95 \$16.95 \$34.95 \$19.95 \$24.95 \$19.95 \$24.95 \$19.95 \$24.95 \$19.95 \$24.95 \$19.95 \$24.95 \$24.95 \$19.95 \$24.95 \$25.95 \$24.95 \$25.95 \$24.95 \$25.95 \$24.95 \$25.95 \$24.95 \$25.95 \$24.95 \$25.95 \$24.95 \$25.95 \$24.95 \$24.95 \$25.95 \$24.95 \$25.95 \$24.95 \$25.95 \$24.95 \$25.95 \$24.95 \$25.95 \$24.95 \$25.95 \$24.95 \$25.95 \$24.95 \$24.95 \$25.95 \$24.95 \$25.95 \$24.95 \$25.95 \$24.95 \$25.95 \$24.95 \$25.95 \$24.95 \$25.95 \$24.95 \$25.95 \$24.95 \$25.95 \$24.95 \$25.95 \$24.95 \$25.95 \$24.95 \$25.95 \$25.95 \$24.95 \$25.95 \$24.95 \$25.95 \$24.95 \$25.95 \$24.95 \$25.95 \$25.95 \$24.95 \$25.
Superbowi Sunday Team Disk for SS GROGERBUMO Championship Lode Runner. Lode Runner Music Shop BLUE CHIP Baron. Milionaire Tyccon COMMODDRE Sky Travel Sky Travel Sky Travel Sky Travel Sky Travel Sky Travel COMMODDRE Sky Travel Sky Travel Sky Travel Sky Travel Sky Travel State Constr Archon 2. Boulder Dash. Carriers at War Europe Ablaze Hard Hat Mack Heart of Africa. Mail Order Monsters. Movie Maker Music Const. Set Pinball Contr. set Racing Destr.	\$19.95 \$26.95 \$16.95 \$14.95 \$24.95 \$24.95 \$24.95 \$24.95 \$24.95 \$24.95 \$24.95 \$24.95 \$24.95 \$24.95 \$18.95 \$18.95 \$18.95 \$13.95 \$13.95 \$24.95 \$24.95 \$13.95 \$24.95 \$13.95 \$24.95 \$17.95 \$17.95 \$16.95 \$24.95	Paperback Writer Dictionary Bank Street Writer. Bank Street Speller. Cut & Paste(EOA) Font Master II. Wordpro 64. Spellpro 64. Spellpro 64. Wordpro 3 + /64. Fleet System II. Paperclip w/spellpack. Mirage Professional WP Trio. Word Writer 64 w/speller. Kid Pro Quo. <b>D:64:0ATABASES</b> Bank Street Filer. Consultant. Mirage Database w/Repo gen. Profile 64. Data Manager <b>C:64:SPDEADSHEETS/</b> Paperback Planner 64. Vizatar 64 Pracitcal(d) or (t). Calkit.	\$19.95 \$call \$34.95 \$36.95 \$32.95 \$32.95 \$32.95 \$34.95 \$32.95 \$34.95 \$37.95 \$36.95 \$34.95 \$34.95 \$34.95 \$34.95 \$34.95 \$34.95 \$34.95 \$36.95	W/sideways Sideways Calc Result Adv (d.c) CARDCO Freeze Frame Numeric keypad 5 slot cart. exp 5 more Basic. PROLINE GT4 fast save, fast load cart C Power, C compiler. CADPIC C Power, C compiler. CADPIC Cashbox. Wordpro 64 Spellpro 64 Profile 64 POWER 64 POWER 64 POWER 64 IOGLBOX 64 Metriin 64 Fast Load Vorpal fast loader Quest Stat manager. Pal 64 Power 64 Toolbox 64 CSM 1541 align Mach 5	\$19.95 \$67.00 \$39.95 \$34.95 \$54.95 \$54.95 \$24.95 \$22.95 \$36.95 \$36.95 \$36.95 \$36.95 \$36.95 \$32.95	Vizastar 8K Trio Homepack MiSCELLANEQUS/ Estate power supply for C-64 Koalapad Koala Gibson Light pen Naverone 3 Slot expander GRAPHICS Print Shop Print Shop Print Shop Print Shop Print Shop Clip Art I CADPIC Screen Dumper 64 <u>Finanscrit // Accounting</u> Softsync Pers. Acct. Cont. Home Acct. Timeworks General Ledo A/P, Payroll, Inventory S40 Cashbox. Timeworks Electr. Checkbook Timeworks Money	\$79.95 \$call \$39.95 \$59.95 \$49.95 \$27.95 \$24.95 \$24.95 \$10.95 \$34.95 \$34.95 \$34.95 \$34.95 \$34.95 \$34.95 \$34.95 \$34.95 \$32.95 \$33.95 \$35.95
Superbowl Sunday Team Disk for SS BROBCREUND Championship Lode Runner Lode Runner Music Shop Baron Millionaire Tycoon COMMODORE Sky Travel ELECTHONIC ARTS Adventure Constr Archon Archon 2. Boulder Dash. Carriers at War Europe Ablaze Hard Hat Mack Heart of Africa Mail Order Monsters. Movie Maker Music Const. Set Pinball Contr. set Racing Destr.	\$19.95 \$26.95 \$16.95 \$24.95 \$29.95 \$29.95 \$24.95 \$24.95 \$24.95 \$24.95 \$24.95 \$27.95 \$18.95 \$27.95 \$18.95 \$37.95 \$18.95 \$37.95 \$18.95 \$24.95 \$24.95 \$24.95 \$24.95 \$24.95 \$24.95 \$24.95 \$24.95 \$24.95 \$24.95 \$24.95 \$24.95 \$24.95 \$24.95 \$24.95 \$24.95 \$24.95 \$25.95 \$16.95 \$24.95 \$25.95 \$16.95 \$16.95 \$16.95 \$17.95 \$16.95 \$16.95 \$24.95 \$24.95 \$24.95 \$24.95 \$27.95 \$16.95 \$24.95 \$27.95 \$16.95 \$24.95 \$27.95 \$16.95 \$27.95 \$26.95 \$24.95 \$27.95 \$27.95 \$27.95 \$24.95 \$24.95 \$27.95 \$27.95 \$24.95 \$27.95 \$27.95 \$27.95 \$24.95 \$24.95 \$27.95 \$27.95 \$27.95 \$27.95 \$24.95 \$27.95 \$24.95 \$25 \$25 \$25 \$25 \$25 \$25 \$25 \$25 \$25 \$2	Paperback Writer Dictionary Bank Street Writer. Bank Street Speller Cut & Paste(EOA) Font Master II Wordpro 64 Wordpro 64 Wordpro 64 Papercip Papercip w/spellpack Mirage Professional WP Trio Word Writer 64 wispeller Kid Pro Quo Ci64 (DATABASES/ Bank Street Filer Consultant Mirage Database w/Repo gen Profile 64 Data Manager Ci64 SPBEADSHEETS/ Paperback Planner 64 Vizastar 64 Pracitcal(d) or (t) Calkit	\$19.95 \$call \$34.95 \$36.95 \$32.95 \$32.95 \$32.95 \$34.95 \$32.95 \$34.95 \$37.95 \$36.95 \$34.95 \$34.95 \$34.95 \$34.95 \$34.95 \$34.95 \$34.95 \$36.95	W/sideways Sideways Calc Result Adv (d.c) CARDCO Freeze Frame Numeric keypad 5 slot cart. exp 5 more Basic. PROLINE GT4 fast save. fast load cart C POWER, C compiler. CADPIC Cashbox. Wordpro 64 Spellpro 64 Profile 64. POWER 64 TOULSOX 64 UTILITES Merlin 64 Fast Load. Vorpal fast loader. Quest Stat manager. Pai 64. Power 64. Toolbox 64 CSM 1541 align Mach 15 Mach 128.	\$19.95 \$67.00 \$39.95 \$34.95 \$49.95 \$49.95 \$49.95 \$49.95 \$22.95 \$36.95 \$36.95 \$36.95 \$36.95 \$36.95 \$32.95	Vizastar 8K Trio Homepack Homepack MISCELLANEQUS Estate power supply for C-64 Koalapad Koala Gibson Light pen. Naverone 3 Slot expander GRAPHICS Print Shop Companion Graphics Library I, II, o III. Newsroom Clip Art I. CADPIC Screen Dumper 64 Financial & Accounting Softsync Pers. Acct. Timeworks General Ledg A.P. Payroll. Inventory S40 Cashbox. Timeworks Electr. Checkbook.	\$79.95 \$call \$39.95 \$59.95 \$49.95 \$27.95 \$24.95 \$24.95 \$10.95 \$34.95 \$34.95 \$34.95 \$34.95 \$34.95 \$34.95 \$34.95 \$34.95 \$32.95 \$35.95
Superbowi Sunday Team Disk for SS GROGERBUMO Championship Lode Runner. Lode Runner Music Shop BLUE CHIP Baron. Milionaire Tyccon COMMODDRE Sky Travel Sky Travel Sky Travel Sky Travel Sky Travel Sky Travel COMMODDRE Sky Travel Sky Travel Sky Travel Sky Travel Sky Travel State Constr Archon 2. Boulder Dash. Carriers at War Europe Ablaze Hard Hat Mack Heart of Africa. Mail Order Monsters. Movie Maker Music Const. Set Pinball Contr. set Racing Destr.	\$19.95 \$26.95 \$16.95 \$24.95 \$24.95 \$24.95 \$24.95 \$24.95 \$24.95 \$24.95 \$24.95 \$24.95 \$24.95 \$27.95 \$18.95 \$27.95 \$18.95 \$27.95 \$18.95 \$27.95 \$18.95 \$27.95 \$13.95 \$13.95 \$24.95 \$24.95 \$24.95 \$24.95 \$24.95 \$24.95 \$25.95 \$15.95 \$24.95 \$25.95 \$2	Paperback Writer Dictionary Bank Street Writer. Bank Street Speller. Cut & Paste(EOA) Font Master II. Wordpro 64. Spellpro 64. Spellpro 64. Wordpro 3 + /64. Fleet System II. Paperclip w/spellpack. Mirage Professional WP Trio. Word Writer 64. w/speller. Kid Pro Quo. <b>D:64:0ATABASES</b> Bank Street Filer. Consultant. Mirage Database w/Repo gen. Profile 64. Data Manager <b>C:64:SPDEADSHEETS/</b> Paperback Planner 64. Vizatar 64. Pracitcal(d) or (t). Cakikt.	\$19.95 \$call \$34.95 \$34.95 \$32.95 \$32.95 \$37.95 \$49.95 \$37.95 \$call \$37.95 \$call \$34.95 \$call \$34.95 \$32.95 \$call \$34.95 \$39.95 \$36.95 \$39.95 \$29.95	W/sideways Sideways Calc Result Adv (d.c) CARDCO Freeze Frame Numeric keypad 5 slot cart. exp 5 more Basic. PROLINE GT4 fast save, fast load cart C Power, C compiler. CADPIC C Power, C compiler. CADPIC Cashbox. Wordpro 64 Spellpro 64 Profile 64 POWER 64 POWER 64 POWER 64 IOGLEOX 64 Metriin 64 Fast Load Vorpal fast loader Quest Stat manager. Pal 64 Power 64 Toolbox 64 CSM 1541 align Mach 5	\$19.95 \$67.00 \$339.95 \$34.95 \$54.95 \$49.95 idge \$22.95 idge \$36.95 \$36.95 \$36.95 \$32.95 \$	Vizastar 8K Trio Homepack MiSCELLANEQUS/ Estate power supply for C-64 Koalapad Koala Gibson Light pen Naverone 3 Slot expander GRAPHICS Print Shop Print Shop Print Shop Print Shop Print Shop Clip Art I CADPIC Screen Dumper 64 <u>Finanscrit // Accounting</u> Softsync Pers. Acct. Cont. Home Acct. Timeworks General Ledo A/P. Payroll, Inventory S40 Cashbox. Timeworks Electr. Checkbook Timeworks Money	\$79.95 \$call \$39.95 \$59.95 \$49.95 \$27.95 \$24.95 \$24.95 \$10.95 \$34.95 \$34.95 \$34.95 \$34.95 \$34.95 \$34.95 \$34.95 \$34.95 \$32.95 \$35.95

M COMMODOR

	111111		
Sky Fox         \$2           Software Golden Oldies         \$1           Touchdown Football         \$2           Ultima IV         \$4           1 on 1/Dr. J-Bird         \$2	6.95 2.95	Witness Sork I Zork I Zork II Zork III INVISICLUE BOOKS FOR	\$22.95 \$26.95 \$26.95
DATA EAST	(1111)	ANY INFOCOM GAME.	\$5.95
Karate Champ \$2 Kung Fu master \$2 EPYX	6.95	MINDSCAPE Bank Street Music Writer	\$27.95
Summer Games         \$2           Summer Games II         \$2           Temple Trilogy         \$2           Winter Games         \$2           World's Greatest         Baseball	6.95 9.95 7.95	Bank Street Storybook - Castie Clobber	\$18.95 \$27.95 \$22.95 \$17.95
World's Greatest Football \$2 World Karate Cha \$2 CALL FOR PRICES ON OTH	8.95	The Perfect Score: Prep for Sat. The Lords of Midnight	\$49.95 \$17.95
EPYX PRODUCTS		MINOSCAPE PRODUCTS	111110
INFEGCOM Cut Throats \$2 Deadline. \$2 Enchanter \$2 Infidel \$2 Infidel \$2 Sorcerer \$2 Spellbreaker. \$2 Suspect \$2 Wishbringer. \$2	5.95 5.95 9.95 5.95 9.95 9.95 9.95 9.95	MICROPROSE Acrojet Crusade in Europe. Decision in the Desert Gunship Conflict in Vietnam Hellcat Ace Kennedy Approach NATO Commander Silent Service	\$27.95 \$27.95 \$24.95 \$call \$21.95 \$24.95 \$24.95 \$24.95
	Bos Bat Thr SP Qui	CO ss S13.0 Handle S16.0 ee way SCA ECTRAVIDEO Ick Shot S6.0 JOY STICKS	95 LL 95
C-64 BUSINESS A		RODUCTIVITY	HIIIII
C-64 WORD PROCESSORS Paperback Writer Paperback Writer	Scall	Swiftcalc 64 w/sideways S Sideways	

	JOY	
E &	STICK	S
5		
(11////////////////////////////////////	PRODUCTIVITY	
Scall	Swiftcalc 64	
	w/sideways	
\$19.95	Sideways	
\$call	and the second	. 507.00
\$34.95	CARDCO Freeze Frame	\$20.05
\$17.95	Numeric keypad	
\$36.95	5 slot cart. exp	
\$32.95	S'more Basic	\$49.95
\$14.95	PROLINE	mmm
Scall	GT4	\$22.95
\$37.95	fast save, fast load cart	
\$49.95	C Power, C compiler	
	CADPIC	
\$36.95	Cashbox	
\$call	Wordpro 64	
	Spellpro 64	
\$34.95	Profile 64	
\$32.95	PAL 64	
\$34.95	TOOLBOX 64	
\$39.95	UTILITIES	
ort	Merlin 64	\$34.95
\$36.95	Fast Load	
\$36.95	Vorpal fast loader	
\$19.95	Quest Stat manager	
MARIAN	Pal 64	\$32.95
Scall	Power 64	
\$79.95	Toolbox 64	
Scall	CSM 1541 align	\$34.95
\$39.95	Mach 5	
\$29.95	Mach 128 C Power	
\$19.95	Simon's Basic	\$30 9.93
. 919.99	onnon a Daaro	. 000.00

	10
	annann.
Solo Flight	\$24.95
Spitfire Ace	
Top Secret	\$24.95
RADARSOFT	
Maps USA	\$34.95
Maps Europe	
World Maps	\$34.95
HANDOM HOUSE	MIII ANNA
Garfield	\$17.95
Garfield Double Dares .	\$17.95
Snoopy's reading	P17 05
machine Snoopy's sky writer	\$17.95
Snoopy's writer	\$17.95
SIMON & SHUSTER///	. 517.35
G.I. Paper Airplane con	et Seall
JK Lasser's Income Tax	
guide	\$39.95
Kermit's Story Maker	
NY Times Crossword Pr	uzzle
Vol. 1 or 2	\$14.95
Spy Hunter	\$31.95
Star Trek-Kobayashi alt	\$29.95
Typing Tutor III	\$29.95
SPECTRUM HOLOBYTE	MIMMA
Gato	Scall
SPINNAKER	
Adventure Creator	
Alphabet Zoo	
Cosmic Combat	
Delta Drawing	\$19.95
Facemaker	\$19.95
Hey Diddle Diddle	
Homework Helper In search of the most a	Scall
thing	\$18.05
SPRINGBOARD	310.35
Early Games	\$26.05
Easy As	
Piece of Cake Math	\$26.95
neve of case matrices.	
	14/40
CALL FOR PRICI	
ALL STRATED	
SIMULATION GA	AMES

TUSSEY COMPUTER PRODUCTS P.O. BOX 1006 STATE COLLEGE, PA 16804



ORDERS ONLY... CALL TOLL FREE 1-800-468-9044

**Shepherd:** That is, at this stage, a September or October product.

**Gazette:** What have been the software publishers' responses to developing under *GEOS*?

**Shepherd:** The software publishers who are primarily interested in productivity software have been very encouraged by *GEOS* because to them, they see it almost as a second market.

They've already sold into the installed base word processors, databases, and spreadsheets. They're encouraged by the fact that apart from the new market out there, which they would have access to anyway, they believe that the implication is that GEOS is sufficiently strong for people who currently have word processing or other types of productivity software to buy a new version with GEOS capabilities. Whereas before they may have not been encouraged or enticed to buy new software. They think there are sufficient additional attributes offered by GEOS to encourage the people who're out there just now quite happily using some of that software to say, "Hey, I'll buy a new bit of software with the GEOS capabilities." So to them, it increases their overall market.

**Gazette:** Has Commodore stopped making the old 64 in favor of the new 64C with the case?

Shepherd: Yes, we have.

Gazette: When were the last oldstyle 64s produced?

**Shepherd:** Well, we really cut them out. There was a small overlap of no more than a week in the middle of June. So, up to about halfway through June we shipped out the last of the old 64s, and then cut over, virtually overnight, straight onto the new machines.

Gazette: So, there was really no downtime as far as production of 64s is concerned?

Shepherd: No, none at all.

Gazette: What's the status of 64C availability now and into the Christmas season? Will you have enough units to meet expected demand?

Shepherd: We don't see any problem at all. We did, but it was purely

a temporary thing. And I guess, because of the pent-up demand, we totally sold out of the Commodore 64Cs by the end of June.

And we'll be steadily producing that machine right through Christmas, so we don't see a real problem with supply and demand.

Gazette: Commodore obviously views the QuantumLink telecommunications system as an important aspect of the marketing of the 64C. Do you have any idea how many subscribers there are, or how many you would ultimately like to target with this kind of system?

"...software publishers who are primarily interested in productivity software have been very encouraged by *GEOS* because ...they see it as a second market."

Shepherd: In terms of Quantum-Link?

#### Gazette: Yes.

Shepherd: Well, I guess it's their target more than ours, although we obviously benefit. The degree is an intangible. I guess we'll never know totally the answer to "Did you buy the Commodore 64 for itself; did you buy it for *GEOS*; did you buy it for QuantumLink?" We'll never have a tangible answer to that, but I think there's the possibility that we'll be looking at somewhere close to one in every ten purchasers of the 64 actually going ahead and utilizing QuantumLink.

Gazette: Does Commodore plan any arrangements similar to this

with other telecommunications services?

Shepherd: This is the primary one in terms of what QuantumLink offers us. It doesn't preclude us, however, from getting involved with other telecommunications services. So, there's an opportunity that's a mutual one in terms of assisting them in terms of subscribers, but us believing that it also helps us to sell more Commodore machines. We'll certainly look at that case by case.

**Gazette:** How do sales of the 64C have an impact on sales of the 128? Is there an overlap or are they in different market niches?

Shepherd: There's a definite overlap, which is sort of for and against. There's a number of 64 ownerswe estimate possibly 20 to 25 percent of 128 purchasers are people upgrading from a 64. The reason for that, I guess, is that these people have invested quite a bit of money in disk drive, printer, monitor, software, and when they transfer across to the 128, they can keep the disk drive, keep the printer, and keep the software. And slowly but surely they're buying a 128 disk drive or buying a printer. But their up-front expense, really, is only for the CPU.

So, on the one hand we expect that to continue-that there will still be people upgrading from the 64 to the 128. On the other hand, because we're essentially making the 64 a more powerful machine, then that presents some opposition to the 128. If you say, "Why would somebody buy a 128 rather than a 64?" I guess there are several reasons. The CP/M mode—and that's stronger than most people think. If you look at a lot of what's going on on the telecommunications services on the 128, you'll find a healthy report going back and forth on CP/M. But, I guess the major reason is to get access to 80-column and productivity software. That's offset to a degree, of course, by what we're doing with GEOS.

There's a definite overlap. I guess it gets down to how much money someone is prepared to invest.

Gazette: At the Summer Consumer Electronics Show (CES), Commodore announced that more than

## **IF YOU CAN FIND A BETTER C128** PROGRAM WE'LL BUY IT FOR YOU!



### WORD WRITER 128 Thesaurus DATA MANAGER 128

An 80-column professional word processing system for home and business use. You get:

- An 85.000 word Spelling Checker
- An Integrated Thesaurus with thousands of synonyms
- A built-in, 5-function calculator
- **On-Screen Highlighting displays** • underlining, boldface and italics - as vou write.
- Headers and Footers
- Superscript and Subscript
- An Outliner Processor that quickly organizes facts and ideas in outline format.

#### With Timeworks you get more than software. . .

You Get Our Customer Technical Support Team - free to all registered users.

#### with Report Writer

A complete general information storage and retrieval system with report writing, graphics, statistics, and label making capabilities. Plus, you get:

- Exclusive X-SEARCH, X-SORT, and X-CHART features that allow you to cross-search any category of information; sort items alphabetically, numerically, or by date; break down statistical information into categories; and graphically view your results.
- On-Screen Tutorial
- Large Capacity Record Size includes up to 64 pages (4,096 characters) per record.

#### With Timeworks you get our Money **Back Guarantee\***

If you can find anything that works better for you - and it's available - we'll buy it for you. Details inside every Timeworks package.\*\*

### SWIFTCALC 128 Graphics

A powerful, easy-to-use electronic spreadsheet designed especially for home and business use:

- Super Graphics display and print out numerical information using pie charts. vertical bar charts, scatter diagrams, line graphs, 3-D staggered bar charts.
- Sideways prints all your columns on one continuous sheet . . . sideways.
- 250 rows and up to 250 columns provide up to 62,500 cells (locations) in which to place information
- Performs mathematical and financial analysis functions.
- Speed Keys SwiftSort SwiftDOS

You Get Our Liberal Upgrade and Exchange Policy - Details are inside every Timeworks package.



#### More power for your dollar

Timeworks, Inc., 444 Lake Cook Road, Deerfield, Illinois 60015 312-948-9200

For the Commodore 128<sup>™</sup> Computer\*\*\* Suggested Retail List Price: \$69.95 each

Available now at your favorite dealer, or call Timeworks

TO ORDER CALL: 1-800-535-9497

\*\* Offer expires 90 days after date of original purchase.

\*\*\* COMMODORE 128 is a trademark of Commodore Electronics, Ltd.

© 1983 Timeworks, Inc. All Rights Reserved.

600,000 128s have been sold. Any estimates as far as the number of 128s out there by the end of the year?

**Shepherd:** That was a worldwide figure, that 600,000. That would have been up to, roughly, the end of April or maybe closer to the end of May. And that did include our launch in the selling period. Up to the end of the year, I think we'd have to be fairly close to the million mark worldwide.

Gazette: How many just in North America?

**Shepherd:** Roughly, it's about 50/50. We split right down the middle—50 percent North America and 50 percent the rest of the world. So, you'd be talking about 500,000 in North America.

**Gazette:** What's the biggest 128 market outside the U.S. and Canada?

**Shepherd:** Most definitely, that would be Germany; the European market, in general, but specifically Germany.

Gazette: Commodore has received a great deal of press during the past six months relating to the company's financial situation. You've done some belt-tightening. How do things look for the rest of 1986 and into 1987 for Commodore?

Shepherd: One of the reasons for the cynicism out there is that Commodore has over the last six months had a couple of false starts in terms of "We're climbing out of it; you're going to see a change," and then reversing our position. We did, at the end of the March quarter, indicate that we thought that expenses were under control to the extent that in the June quarter we'd be near a break-even situation. And that we'd return to profitability in the September quarter. All the June results are not in yet, and probably won't be for a couple of weeks. I'd say at this stage, we expect to be very close to a break-even at the June quarter. Whether that is plus or minus one percent or two percent, we don't know yet.

We think we'll break even at the June quarter, and that we will, in fact, be profitable for the second half of this year. **Gazette:** Is that a function of 64 and 128 sales more than Amiga sales at this point?

Shepherd: It's really a combination. As I indicated, with the 64 we increased prices. We needed the extra margin. So, it's a combination of 64 and 128 sales; Amiga sales, while certainly not mind-boggling—we wouldn't try and pretend they were—they're steadier now. It's a combination of that, and cost reducing. There's a whole lot of factors that go into that total pie.

"We have our expenses under control to the extent that we can run the business profitably from here on in."

Gazette: So, as a company that has pared down the total number of employees and undertaken other belt-tightening measures, is the cost effectiveness better for Commodore during the next six months to a year?

**Shepherd:** Most definitely. I mean, we have gone through considerable pain to get it there. We're confident that there are no more sudden surprises. We have our expenses under control to the extent that we can run the business profitably from here on in.

Gazette: What's your estimate on unit sales of the Amiga now, and by the end of the year?

**Shepherd:** First, and I guess I'm almost in a defensive mood here, the reason for that is that the Amiga has been sold only in North America up to the middle of June. It was only launched in Europe—really they only got the first shipment about halfway through June. One of the reasons, when I say I'm defensive on that, is that everytime somebody looks at Amiga figures, they never qualify it by saying it's only in North America.

So now, on Amigas, we're looking roughly at a run rate of 10,000 to 15,000 a month on a worldwide basis.

**Gazette:** Any estimates of what the total will be by the end of the year? Or is that too difficult at this point to say?

Shepherd: It's too difficult. One of the things is that, we're committed to going out publicly and saying that. In fact, we've got some people in Europe just now and we feel that, whether that's good news, mediocre news, or bad news, that we have to come out with a statement that indicates the installed base of the Amiga computers and the run-rate we expect for the rest of the year. There's no sense in us being bullish and loving to quote our 64 and 128 figures, and hiding from Amiga figures. So, in the next couple of weeks, we should have all these figures together, and we'd be quite happy to give them out.

**Gazette:** There have been some press reports that the Amiga would be maintained in a vertical market rather than in a more broadly based market. Could you comment on those reports, and do you see the Amiga as a consumer machine?

**Shepherd:** I think to a degree there was a bit of misquoting [in those reports]. I certainly said in a couple of interviews that apart from some software development that's taking place, we'd have additional markets which would be in the vertical market areas. Not at the expense of the broad market.

We see ourselves in vertical markets—I don't know if you'd call desktop publishing a vertical market; that's probably a horizontal market. We see ourselves entering the desktop publishing market. We see ourselves in the graphics market, in the illustrators' market, using some things like the Genlocks and the Frame Grabbers, in addition to the broad base of Amiga buyers. So, I think what you're going to see is the Amiga continue to be acceptable to the hobbyist, who's after the technology more than anything else, who's, I guess, in the higher income bracket for expensive home machines. And I can see them getting into the corporate market, not so much as an alternative to, let's say, corporate America's PC market; but in the corporate markets where the Amiga has capabilities that the PC doesn't have that use the Amiga's graphics and color and sound capabilities.

So, yes, I've noticed that myself—(the reports) that Commodore's thrust was more into vertical markets. I think what we're saying is that there's an *additional* thrust going into vertical markets.

Gazette: Many people would like to see Commodore lower the price and make the Amiga competitive with the Atari ST and the PC clones by the end of this year. Or, on the other hand, have a different version of the Amiga at more of a massmarket level. Is either of those a possibility? Shepherd: Well, I'd say that both are. When you come up with a base product, like the Amiga 1000, in terms of future development, we do two things: We look at cost reduction and we look at product enhancement. It's very difficult to do both. Sometimes it's an either/or: How can you enhance the product, but get some cost out of it.

So, we're certainly looking at just how we can cost-reduce the Amiga. And we're also looking at a more powerful Amiga. Neither of these would you see this year. And we haven't pushed the button on one or both of them. Certainly, our target in 1987 is to have an enhanced Amiga, and if possible and it may be a separate machine also to have a lower-cost Amiga.

Gazette: One last question. Some third-party software developers have told us that the 64C, and the large installed base of the 64, and sales of the 128 mean that their commitment to that market could be for at least another three years and that it's open-ended after that. What's Commodore's view on commitment to the 64 and 128? **Shepherd:** Essentially, they both come from the same operating system. And the 128 certainly has enhancements on that.

We believe that the 64 and 128 product line certainly goes into 1988. I think we'd be naïve to say that we'd be selling them in 1990. If we'd be selling them four years from now, they would need continued enhancements. It's quite possible. Two years ago, we never thought and neither did anybody else, that something like *GEOS* would come along. There are things that we're now capable of doing technology-wise that two years ago we didn't think we were capable of doing on the 64.

So, that basic 64 product line and I include the 128 in that—we think lends itself to additional development. And we'd certainly see it through 1988. I'm not going to quote our friend from Apple who said that suddenly the Apple II is the machine of the 1990s [laughs].

But, yes, you're looking at a solid two to three years out of that [64 and 128] machine.



# The ARA Commodore Educational Software

Selby Bateman, Features Editor

One of the toughest challenges faced by any software company is developing educational computer programs that can be simultaneously effective, engaging, and useful in the home and classroom. In addition, there have been too many companies chasing too few buyers, which has resulted in an industry shakeout among educational software producers. And yet, some companies have survived and are doing well by carefully targeting their customers and understanding what kinds of programs are needed in homes and schools. For Commodore owners, the result is a growing supply of good educational programs.

When purchasers of the new Commodore 64C computer open the package, one of the first things they'll find is an educational software program named Odell *Lake*, created by MECC, the Minnesota Educational Computing Corporation.

MECC is no newcomer to educational software, although home computer users may be less familiar with the company than those in education. The company was started in 1973, which is almost ancient history in microcomputer circles. And since that time, MECC has established a solid reputation in schools across the country.


But this does mark the first time that Commodore has chosen to bundle an educational program with one of its computers. MECC's involvement and Commodore's effort both say a lot about many people's perception of the 64 as an inexpensive and versatile learning machine for both classroom and home environments.


Now, with Odell Lake and selected



## Now Get Inside Your Commodore with COMPUTE!'s Gazette Disk.







Now there's a way to get all the exciting, fun-filled programs of **COMPUTE!'s Gazette**—already on disk—with **COMPUTE!'s Gazette Disk**.

Subscribe today, and month after month you'll get a new, fullytested 5<sup>1</sup>/<sub>4</sub>-inch floppy disk guaranteed to run on your Commodore 64, Commodore 128, or VIC-20 personal computer.

**COMPUTE!'s Gazette Disk** brings you all the latest, most challenging, most fascinating programs published in the corresponding issue of **COMPUTE!'s Gazette**. So instead of spending hours typing in each program, now all you do is insert the disk...and your programs load in seconds.

RESULT: You have hours more time to enjoy all those great programs which appear in **COMPUTE!'s Gazette**—programs like Disk Editor, Face-Off, Turbo Copy, Arcade Baseball, Sound Designer, SpeedScript, and hundreds of others.

So don't waste another moment. Subscribe today to **COMPUTE!'s Gazette Disk** at this money-saving price. Take a full year's subscription for just \$69.95. You save 55 percent off the single issue price. Subscribe for two years and save even more! Return the enclosed card or call toll-free 1-800-247-5470 now (in Iowa call 1-800-532-1272).

Individual issues of the *Disk* are available for \$12.95 (plus \$2.00 shipping and handling) by calling 1-800-346-6767 (in NY 1-212-887-8525).

## If you own a C-64, you The one you purchased. And the



GEOS realizes the technical potential that has been in the C-64 all along. Speed. Power. Ease of use. Sophistication. Elegant, practical applications you might

expect of a high-end personal computer, all made possible with GEOS. It's so simple but then, so was fire. Once it caught on.

To begin at the beginning. GEOS stands for GRAPHIC ENVIRONMENT OPERATING SYSTEM. Why?

**GRAPHIC:** Because menus and icons replace long, typed command lines. Point and click, that's it.

**ENVIRONMENT:** Because GEOS provides a consistent, powerful way to use your computer. Learning new applications is a snap (or should we say click).

**OPERATING SYSTEM:** Because GEOS orchestrates every function so that they all work together systematically, even symphonically.

**Some basics.** Icons are graphic images which represent files or utilities. Each is different, and all are easy to recognize and easy to use.

A menu is just that: a list of functions available for selection. When a menu appears, move the pointer to any item you wish. Click. Click. You're on your way.

A pointer is used to select and activate items. To move the pointer, roll the mouse or trackball or rotate the joystick. Once on target, click once to select; click a second time to activate.

Fonts are a new way of looking at text. Choose from 5 different fonts (with more on the way). Try Dwintle, or Roma, **bold**, or *italics*, even <u>underline</u> and Outline. Need to fit more words on a line? Pick a smaller point size, like University 6 point, and get over one hundred characters per line.

All this and fast too. Because the integrated diskTurbo software improves 1541 disk drive performance 5 to 7 times. That's right. On both reads and writes.

GEOS can be divided into 4 areas: two functional aspects (deskTop and Desk Accessories), and two major applications (geoPaint and geoWrite).



**deskTop.** deskTop is a graphic interface, making file organization and management easy. As always, you call the shots. Load a disk. Files appear as icons on the

disk notepad; to flip through, point at the folded corner and click. Prefer a file appear on a different sheet? Move it. It's easy.



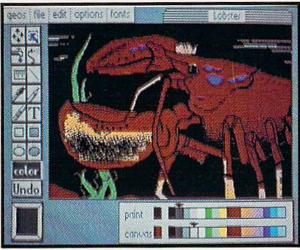
Create a new document or re-name an existing one. Want to copy a file onto the same or a different disk? Fine. Forgotten what a file contains? Select "get info" from the file menu. A description of that file's contents appears. Finished with a file? Print it. Save it. Or drop it in the trash and have done with it. Your call.



**geoPaint.** A full-featured, color graphics workshop at your fingertips. The pointer operates any one of the fourteen graphic tools and shapes in the drawing menu.

Create masterpieces on the Drawing Window. By turns, use a pencil, an airbrush or a paint brush, each with a character all its own. Draw straight lines, squares, rectangles or circles. Fill in with any of the 32 patterns. Switch to pixel-mode, where each dot in a selected section is magnified many times its size for easy manipulation.

# own two Machines. personal computer GEOS<sup>™</sup> unlocks.



Second thoughts? Erase what you don't want. Or "UNDO" your last act. (If only life could imitate art!)

Add text if you like, in different fonts, styles or point sizes. Even change its position or layout at will.

Move or copy any part of your creation. Once done, you can include your artwork in another document—a letter home perhaps. (Won't Mother be pleased?) GEOS makes it easy.



Fonts are a new way of looking at text Choose from 5 of them (with more on the way). Try **Duinclic** or **Roma bold** or *statics*, even underline and **OUDDING** Need to fit more words on a line? Pick a smaller point size, use uncenter a point, and get the departments per use 1

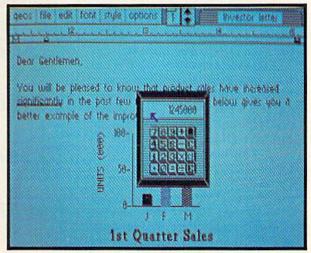


geoWrite. An easy to use, "what you see is what you get" word processor. Create documents. Insert, copy, move or delete text as you wish. Choose from 5 different

fonts in many different styles and point sizes. Preview your page exactly as it will

appear off the printer. Typists will appreciate tabs, word-wrap and page breaks.

Documents may contain up to 64 pages. What's more, you can move to any page instantly. If you like, you can cut selected text from one section and move or copy it to another. Add graphics from geoPaint. It's a cinch.





**Desk Accessories.** Handy programs you can use while in any GEOS application. These include an alarm clock, a notepad for reminders, a four-function

calculator, and photo and text albums which store pictures and phrases you may then paste into applications. The Preference Manager even lets you establish parameters for everything from mouse speed to the date and time—even background color. Civilized options, every one.



# GEOS, A Whole New World for the C-64.

#### \$59.95 TO ORDER: 800-443-0100 x234

GEOS Diskette includes deskTop, diskTurbo, geoPaint, geoWrite and desk Accessories \$59.95. CA residents add 6.5% tax. (\$4.50 US/7.50 Foreign shipping and handling.)

CA residents add 6.5% tax. (\$4.50 US/7.50 Foreign shipping and handling.) US Funds only. B.S.W Order Processing, PO Box 57135, Hayward, CA 94545 Commodore 64 and C-64 are trademarks of Commodore Electronics, Ltd. GEOS, deskTop, geoPaint, geoWhite, diskTurbo and Berkeley Softworks are trademarks of Berkeley Softworks. titles from MECC's software line, home users will increasingly be exposed to the company's products. This movement from the school market to the home user is only one example of the ways in which educational software companies are attempting to bridge the gap between the two markets—home and school.

A reverse trend is occurring with some other educational software companies such as CBS Interactive Learning. Previously known as CBS Software, the new Interactive Learning group has recently been concentrating more on sales to the education market than to home users. And the result, say representatives for both CBS and MECC, has been effective in different ways.

Both attempts rest on the premise that there *is* common ground between school and home for educational software, and that the right products and the right packaging can have an impact in both arenas.

"The home market complements the education market," says Dr. Richard Pollock, MECC's director of special projects. Pollock also believes that having more knowledgeable purchasers in the home and school markets is today providing a more discriminating consumer base for good educational software.

And, as he says, "The software itself is becoming more sophisticated and closer to the way teachers teach. Before now, teachers had to adapt to the way a program worked."

For MECC, the approach to the home computer market has been a slow, but steady progression. For the past three years, MECC has had Commodore products availablesome 30 in all now. But only recently has the company worked directly with Commodore to provide a series of educational programs for the home market. The first of these, Odell Lake, is free with the 64C. Eight more titles, all in the younglearning area, are now available through Commodore. MECC also provides a free catalog of its entire product line to anyone who would like more information.

While CBS has had a very large presence in the home computer market over the past several years, one of the most successful areas of their "The software itself is becoming more sophisticated and closer to the way teachers teach."

business has turned out to be the school market, says Marylyn Rosenblum, director of sales and marketing for CBS Interactive Learning.

"Like lots of other people, we realized at some point that the consumer market wasn't going to live up to the expectations or the investment we had made. But at the same time, we had, almost without knowing it, a lovely small, profitable business selling some of our software to schools.

"Because CBS is very heavily involved in the educational market, it looked to people here like it would make sense to take what we had—a very valuable body of products and focus on the area where we could realize a significant return. That's what really started us turning toward the education market."

The marketing considerations confronted by both of these companies are being repeated across numerous other software producers. And the net result has been that almost all of the successful software companies producing educational programs have been carefully, and usually quite cautiously, exploring both sides of the street—home and school.

Literally hundreds of educational software programs are available for the Commodore 64, developed during a period of over four years. While a compilation of all this software would be impossible to fit into one article, there is a variety of new programs that can help teachers, parents, and serious students get a flavor of the mixture of approaches being taken. The products and companies included below provide an overview of some of the newer educational software packages you'll find available for your Commodore computer.

American Educational Computer: AEC continues to offer an extensive line of curriculum-based software for many computers. Some of the newer Commodore programs available offer education in the areas of spelling, phonics, reading, vocabulary, grammar, Spanish, French, U.S. and world geography and history, and U.S. government. (American Educational Computer, 801 N.W. 63rd St., Oklahoma City, OK 73116)

Arrakis Technologies: A new marketing arrangement for Arrakis software is making several of the company's curriculum-based packages available in Commodore versions. Already well known in the schools, Arrakis has more than a dozen curriculum-oriented education programs for Commodore computers. The products, all aimed at grades 7-12 in a variety of subject areas, have recently begun to be distributed in the United States by the Webster Division of McGraw-Hill, and in Canada by Grolier Electronic Publishing. The schooloriented packages include algebra, trigonometry, statistics, physics, chemistry, biology, and other curriculum-based topics. (Computer Marketing, Webster Division, 28th Floor, McGraw-Hill, 1221 Avenue of the Americas, New York, NY 10020, or Grolier Electronic Publishing, 95 Madison Ave., New York, NY 10016)

BCI Software: During the past year, low-cost educational software from BCI has become available, including a variety of Commodore education programs in the areas of mathematics, English–Spanish vocabulary, science, history, and geography, covering grades one through ten. (BCI Software, P.O. Box 730, Ringwood, NJ 07456)

Brøderbund: Brøderbund's bestselling Print Shop has recently spawned both the Print Shop Companion and Print Shop Graphic Libraries for the Commodore 64. These programs are popular in the school and home as hands-on introductions to creating cards, posters, banners, and similar printed material. Brøderbund also recently announced a Commodore 64 version of the popular Where in the World Is Carmen Sandiego? that was first developed for the Apple computer. (Brøderbund, 17 Paul Dr., San Rafael, CA 94903-2101)

**CBS Interactive Learning:** Within the past year, CBS has changed its focus quite a bit, moving more into the schools and less aggressively into the home market. Among the newest Commodore entries is a series of reading motiva-


tion programs based on famous books that are frequently taught in the schools. Called The Novel Approach Series, these programs offer supplementary support before, during, and after reading the volumes. By this fall, CBS will have Commodore versions of Animal Farm, Lord of the Flies, A Tale of Two Cities, The Call of the Wild, and Romeo and Juliet. The CBS Success with Math and Success with Algebra series continue to be popular in both the home and the classroom. (CBS Interactive Learning, CBS, 1 Fawcett Pl., Greenwich, CT 06836)

Davidson & Associates: Bestsellers such as *Math Blaster!* and *Word Attack!*, first available on the Apple computers, have been released in Commodore format by Davidson, which has a strong presence in the Apple community. There are a variety of other Commodore programs, as well. (Davidson & Associates, 3135 Kashiwa St., Torrance, CA 90505)

DesignWare and EduWare: Among the newest Commodore educational packages from Design-Ware are European Nations & Locations, a European facts and geography program; The Grammar Examiner, covering basic grammar skills; Remember!, a memory learning tool for high school students and adults; and The Notable Phantom, a music learning program for youngsters five to ten years old. EduWare also offers several Commodore educational programs. (DesignWare and EduWare Services, 185 Berry St., Bldg. 3, Suite 158, San Francisco, CA 94107)

**DLM Teaching Resources:** Another well-known educational software company with a strong presence in the schools is DLM Teaching Resources. The company's newest Commodore software includes the new Create with Garfield, in which students create their own posters, labels, and cartoons as they practice writing, creative thinking, design, and organization skills. The company also sells approximately two dozen other Commodore educational programs in math, language arts, and early childhood learning. (DLM, One DLM Park, P.O. Box 4000, Allen, TX 75002)

Gamco Industries: Gamco publishes educational software for Apple, Radio Shack, and Commodore computers. Its programs offer practice in learning many of the major subject areas taught in schools. Two of its latest Commodore products are *Money Squares*, a tic-tac-toe game that drills players in money skills; and *Time Explorers*, a two-player adventure game that teaches how to tell time. (Gamco Industries, P.O. Box 1911, Big Spring, TX 79720)




The Learning Company: The Learning Company built a reputation in the educational market with its acclaimed *Rocky's Boots*. Titles that have more recently become available in Commodore versions include *Reader Rabbit*, *Robot Odys*sey I, and Magic Spells. There are also a number of older titles in Commodore versions. (The Learning Company, 545 Middlefield Rd., Suite 170, Menlo Park, CA 94025)

Learning Technologies: Learning Technologies' educational strategy is to build what they call a Lifetime Learning Library. The company's programs are presented in three series: Early Learning, Thinking Strategies, and Math Concepts. Among recent titles are Animal Hotel, Lion's Workshop, Number Please, Gremlin Hunt, and Math in a Nutshell. Each package contains a Learning Kit, which includes a full-color poster illustrating the program's graphics, a custom lesson plan, three worksheets, user management charts, and award certificates. (Learning Technologies, 4255 LBJ, Suite 265, Dallas, TX 75244)

MECC: Odell Lake is a new environmental simulation that teaches children from five to eight years of age how a lake habitat functions. Other MECC titles, newly available from Commodore, include Adventures with Fractions; Expeditions (American history); The Friendly Computer (elementary introduction to the computer); The Glass Computer (how computers work internally); The Market Place (elementary economics); Path Tactics (racing robots to learn math skills); Pre-Reading (reading readiness); and Spelling Bee (elementary spelling). These MECC titles are available directly from Commodore. (Commodore Business Machines, 1200 Wilson Dr., West Chester, PA 19380)

Numerous other Commodore titles are available directly from MECC. (MECC, 3490 Lexington Ave. North, St. Paul, MN 55126)

**Micro-Ed:** Micro-Ed has been a major supporter of Commodore computers in educational settings for quite a while. Currently, about 1000 Micro-Ed programs are available for the Commodore 64, a line



The Commodore version of CBS's popular Success With Math series has been recently revised.

of curriculum-based software that is primarily sold into the schools, but is now also available to the retail market. Some of these titles include *Capitalization Series* and *Basic Grammar* (language arts series); U.S. *Time Zones, The Calendar, and The Clock* (social studies series); Story Problems in Addition and Subtraction and Math Spin (math series); and *The Atom* and Save the Whales (science series). (Micro-Ed, P.O. Box 444005, Eden Prairie, MN 55344)

Mindscape: Some of Mindscape's earliest products were educational programs, though the company has since branched out to offer entertainment packages as well. The most recent Commodore educational titles include The Halley Project, Crossword Magic, The Perfect Score, Bank Street Music Writer, Bank Street Story Book, Tink's Subtraction Fair, and Castle Clobber. (Mindscape, 3444 Dundee Rd., Northbrook, IL 60062)


Simon & Schuster: Simon & Schuster's newest Commodore educational title is *Chem Lab*, a software-based chemistry laboratory for children interested in science. The company also has Commodore versions of many other titles, including such recent programs as *Kermit's Electronic Storymaker* and *The Great Gonzo in Wordrider*. (Simon & Schuster Software, Gulf and Western Bldg., One Gulf and Western Plaza, New York, NY 10023)

Spinnaker Software: Spinnaker, which earlier this year absorbed the product line of Hayden Software, recently released Commodore versions of two Homework Helpers Series programs, Writing and *Word Problems*, both for students in grades 7–12. The company also offers its Early Learning Series, Learning Discovery Series, Learning Adventure Series, and Fisher-Price Series. (Spinnaker Software, One Kendall Square, Cambridge, MA 02139)

Springboard Software: On the heels of Springboard's popular The Newsroom newspaper/newsletter printing program, the company has recently released Commodore versions of Clip Art Collection 1 and 2 for use with The Newsroom. The program is used in both schools and homes, and is being further enhanced with Springboard's Commodore version of the Graphics Expander, 1, which adds more tools to The Newsroom. Two of the company's most popular products have been Early Games for Young Children and Easy As ABC. (Springboard Software, 7808 Creekridge Circle, Minneapolis, MN 55435)

Sunburst: Sunburst has more than 30 Commodore educational programs, ranging from preschool to adult-level packages. Most recently, the popular Muppet Learning Keys tablet, first available on Apple computers, has become available in a Commodore version with supporting software. Two of the new Learning Keys programs are Getting Ready to Read and Add and Tiger's Tales, both young-learning packages. There are many other Commodore products, and the company publishes six catalogs a year featuring products for both the school and home markets. (Microcomputer Courseware Division, Sunburst Communications, Inc., 39 Washington Ave., Pleasantville, NY 10570)

Weekly Reader Family Software: Weekly Reader continues to introduce new titles in its successful Stickybear series of software products for younger children. Already available for Commodore are Stickybear Town Builder, Stickybear Spellgrabber, Stickybear Typing, Stickybear Opposites, Stickybear ABC, Stickybear Shapes, Stickybear Reading, Stickybear Math I, and Stickybear Numbers. (Weekly Reader Family Software, 4343 Equity Dr., P.O. Box 16754, Columbus, OH 43216)



#### The Complete Desktop Publisher

Daniel J. Makuta and William F. Lawrence A comprehensive reference and guide to what is fast becoming one of the most popular uses of computers, this book guides the novice through the intricacies of desktop publishing. Clearly written and understandable, this guide covers all the basics of typography, layout, and design. Sample formats and layout grids make it easy to get started. Details on using graphics to enhance publications, discussions of the desktop publishing software currently available, and comparisons of laser printers, typesetters, and other printing devices give you everything you need to make intelligent decisions. Chapters outline the elements of fitting copy, proofreading, binding and folding, and media conversion. You'll also find a wealth of information on telecommunications-how to transmit your publication for typesetting or printing-as well as tips on dealing with outside design agencies, typographers, and printers. The definitive guide. ISBN 0-87455-065-3

# **GET THE MOST From Your Computer!**

Two new books from COMPUTE! bring you innovative ideas to exploit the capabilities of your computer to the fullest and to make use of it in ways you didn't know were possible. There's an in-depth look at desktop publishing-how to get started and how to set up your publication. A compendium of special software tells you where to purchase inexpensive software that will open up a new world of applications. The information is non-machine-specific and is designed for beginning to advanced computer users.

#### I Didn't Know You Could Do That with a Computer!

Dan Gutman

There's more to computers than processing words, juggling numbers in a spreadsheet, or filing records in a database. A world of unusual, practical, and amazing computer programs is available which can help you do anything from planting a garden to writing a will. These programs range from the simply fascinating to the outright esoteric. More than 100 little-known, vet intriguing commercial software packages are evaluated and reviewed: programs which can plot your astrological future, show you the night skies, plan your next road trip, help you raise your child, and give you the edge at the racetrack. Entertaining-certainly unique-this book puts an end once and for all to the question "Now that I have a computer, what do I do with it?"

\$14.95 ISBN 0-87455-066-1

Look for these books at your local computer or book store.

\$19.95

Or, to order directly from COMPUTE!, call toll-free 800-346-6767 (in NY 212-887-8525), or write COMPUTE! Books, P.O. Box 5038, F.D.R. Station, New York, NY 10150. Please include \$2.00 shipping per book for U.S. and surface mail; \$5.00 airmail. North Carolina residents add 4.5 percent sales tax. New York residents add Please allow 4-6 weeks for delivery. 8.25 percent sales tax.

COMPUTE!" Publications, Inc. Part of ABC Consumer Magazines. Inc. One of the ABC Publing Companies 825 7th Avenue, oth Floor. New York. NY 10019 Publishest of COMPUTE (Service) ComPUTE's Apple Applications, and COMPUTE's Atol ST Disk and Magazine

COMPUTE! books are available in the U.K., Europe, the Middle East, and Africa from Holt Saunders, Ltd., 1 St. Anne's Road, Eastbourne, East Sussex BN21 3UN, England, and in Canada from McGraw-Hill, Ryerson Ltd., 330 Progress Ave., Scarborough, Ontario, Canada M1P 2Z5.

# Update On The Electronic University

Kathy Yakal, Assistant Features Editor

The process of completing a college education can be complicated by many factors. First, finances. Tuition costs have skyrocketed over the last few years. Add to that basic cost the price of books and housing and all of the other necessities that seem to crop up in the course of four years, and you're talking about a fairly expensive proposition. Second, location. If you don't happen to live near a college or university, and are unwilling or unable to relocate, your options are limited. And third, timing. Some people simply cannot fit a college education into their schedules. They start families or take jobs after high school, and can never fit in a college education at the right time.

Correspondence courses are one solution, as are night classes at community colleges. Another option, made possible by the relatively simple, inexpensive process of telecommunications, is TeleLearning System's Electronic University, a unique personal computer delivery system for education. Since its inception in 1983, people of all ages and backgrounds who would otherwise have been unable to attend traditional classes have successfully completed courses-even earned degrees-using their computers to communicate with instructors across the country. The program has received acclaim from business, education, and government leaders, all the way up to the Vice President of the United States.

The Electronic University does not grant degrees. It serves as a delivery system, a liaison between students wanting to take classes and the institutions willing to administer them.

Software is available for Commodore 64, Apple, and IBM computers (Telelearning Systems sells these computers and modems at a discount, if you don't already own one). The registration fee for the network itself is \$195. This, though, is just a starter kit, and does not include the cost of course registration or additional fees.

#### Several Alternatives

You may choose from three different paths in the Electronic University, according to your individual educational goals. First, you can take individual courses without pursuing a degree or certificate. Should you decide in the future to work toward a degree, these earned credits can be applied. Second, you can earn a degree or certificate. A variety of full degrees and specialized certificate programs is available through the Electronic University Network, including an Associate of Arts, Associate of Science in Management, Bachelor of Arts, Bachelor of Science in Business Administration, and Master of Business Administration (MBA). Six specialized certificates in business and computer-related fields are also available. Third, you can accumulate transferable credit. Many students already working toward a degree at a college in their local area take supplementary courses on the network. These course credits are then transferred to the local degree program.

Once you've registered for a course and received the class materials in the mail, you and your instructor communicate via electronic mail on the network. You send completed assignments and questions to your instructor, and receive support and feedback. In addition, there are online forums—classroom situations where you simultaneously discuss topics with other students online.

An Electronic University Network membership gives you access to more than 60 databases and other services through the Electronic Library. Individualized counseling is also available at no charge.

Though this Telelearning Systems project has already offered educational opportunities to people who would otherwise not be able to attend school, its founders think even more can be done. Beginning this fall, a new generation of software, Computer Telecommunicated Instruction, will be available. According to Telelearning Systems president Tim Leister, it's state-ofthe-art, user-friendly software that allows more open-ended communication between student and instructor. It's a separate set of courses with a separate cost structure (undetermined at this writing). "We ourselves have come up over the learning curve over the last three years," says Leister. "It's been a three-year process of really understanding what the customer base needed and wanted. Now we feel we know, and that will be reflected in this new generation of software."

To help motivate students, the new course structure calls for more negotiation between student and instructor to determine the structure and time frame of the course. Students can also continue to communicate with an instructor after a course is completed. Other improvements to the software include word processing capabilities, improved user documentation, and the transmission of all lesson parts to the instructor (in the past, every third lesson was not required to be sent in via modem). Though only a limited number of courses will be available initially with the new software, eventually all courses offered will be included.

For more information on the Electronic University Network, write to: Office of Admissions, Electronic University Network, 505 Beach St., San Francisco, CA 94133; or call 800-22LEARN (California residents call 800-44LEARN).

statistical baseball simulation for one or two players. Game play, manager's tunctions, players, and a statistical library establish graphics, and a the ultimate sports simulation BASEBALL as the ultimate sports simulation BASEBALL's underlying statistical trame-work simulates the realities of baseball like program. Game Play statistics against both left-flanded and right-statistics vis. handed pitchers, and pitchers statistics vis. handed pitchers, and pitchers current alayers handed pitchers, and pitchers statistics vs. handed pitchers, and batters. Every player's left- and right-handed batters, every player's lielding and based posice abilities are also left- and right-handed batters. Every players lielding and base-running abilities are also received the incontract forter when teloing and pase-running admittes are considered (an important factor attempting to steal a base, etc.).

÷

13

e.

B

E

Manager's Functions ing decisions. Built-in manager's functions provide extra versatility you can trade team alouer during Buildin managers functions provide extra versatility. You can trade team players, draft new players, create your own team own Versaminy. You can trave learn players, dram even new players, create your own team, evan torm your own teams the program's stat new players, create your own team, even form your own league. The program's stat-form your own league. The program's season tracker keeps track of your team's reacted statistics and individual player year-to-date stats.

Select the team you'd like to manage, then Select the team you'd like to manage, then Select the team you want to play against. Every pick the team you want to play against. Every team from the 1985 season is accurately team from the 1985 season is accurately team from the 1985 season is accurately Balti from the 1965 \$8350n is accurately represented, along with eight classic teams from the past. Determine your starting tingen represented, along with eight classic learns from the past. Determine your starting lineup, decidentics electron electro fom the past. Determine your starting lineup, designate a starting pilcher, and make player substitutions when necessary you can be designate a starting pitcher, and make played substitutions when necessary. You call the Substitutions when necessary. You call the plays, offense and defense, in a one-player earee your computer concepted dicategorie plays, onense and delense. In a one-player game, your computer opponent displays un-cancy intelligence interacting to trout manager game, your computer opponent displays un-canny intelligence in reacting to your manage

write or call for more information. or write or call for more information. or write or call for more information. available on disk for 128 Commodore 64 and Commodore commodore computers conditectorders please enclose records. See Your Dealer. . . Commodore 64 and Commodore 128 Computers. For direct orders please enclose computers. For direct orders please enclose s49.95 plus \$2.00 for shipping and specify upp or first clace mail delivery vice Master \$49.95 plus \$2.00 for shipping and specify UPS or first class mail delivery. Visa, Master-Card, American Express, and Diners Club carde accorded Commodore 64 and Commodore 128 are trademarks of Commodore Electronics, Ltd. cards accepted. MAJOR LEAGUE BASEBALL PLAYER

1986 MLBPA

sub

C

Order Line: (800) 637. (ercert a wrone August and

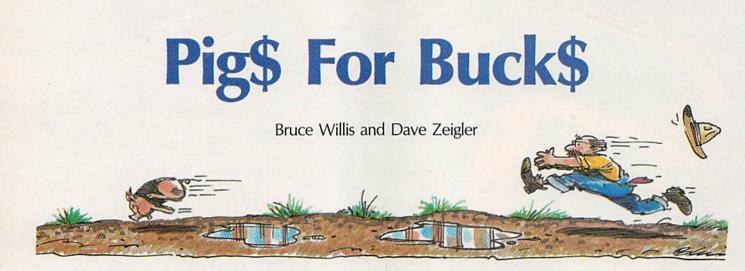
BASEBALL can maintain a complete statisti-BASEBALL can maintain a complete stansi-cal record of each team player's perfor-Call record of each team players perfor-mance. All player stats and game Box Scores can be displayed on the screep of sent to an Statistics mance. All player stats and game Box Scores can be displayed on the screen or sent to an can be displayed on the screen or sent to external printer for a hardcopy printout. BASEBALL also includes a unique Auto-Play BASEBALL also moludes a unique Auto-Fray Option that lets the computer play a complete option that lets the computer play a complete game in less than three minutes. A whole game in less than three minutes. A whole series of games can be played unattended, series of games can be played unattended. series of games can be played unattended, and an entire season of player and team statistics exclose consided aver exclose date and an entire season of player and team statistics can be compiled over several days Statistics can be complied over several days with all game stats printed out for your

animated BASEBALLS highly-detailed animaled graphics give you a perfect view of the playgraphics give you a perfect view of the play-ing field. Each player acts and moves in-Graphics ing field. Each player acts and moves in-dividually on every play. Three different dividually are included with the program, and stadiums are included with the program, and BASEBALL'S stadiums are included with the program, and an optional Stadium Disk lets you play in any an optional Stadium Disk lets you play in any Major League stadium in the United States.

B From the author of FOOTBALL comes an in-From me aumor of FOOTBALL comes an in-credibly sophisticated, realistic and complete statistical bacebul elementation for credibly sophisticated, realistic and complete statistical baseball simulation for one or two

P.

1



Both children and adults will have hours of fun with this innovative and amusing game. The object is to catch each of your squealing and elusive pigs so you can take them all to market. And, as you'll see, keeping your overalls clean—a must as far as meticulous Farmer Brown is concerned means you'll have to stay clear of the many mud puddles. For the Commodore 128. A joystick is required.

As soon as we set eyes on the sprite and sound commands of Commodore's BASIC 7.0, we wanted to see if it was possible to write an arcadestyle game almost entirely in BASIC. The result was "Pig\$ For Buck\$," a nonviolent game that's fun for children and adults. Just one word of warning: The game is extremely habit forming. And it's somewhat difficult: No one has yet made it past level 11.


Farmer Brown raises pigs, and now he must catch them to take them to market. But the price of pigs is dropping, so it must be done quickly to insure a profit.

Farmer Brown is somewhat vain—he must have clean overalls to wear to the market. The pigsty, however, is naturally slippery and full of mud puddles. Stepping in the mud or touching the electric fence will certainly cause him to

slip and fall. His clean overalls will get muddy. But if he does fall, all is not lost. His clothesline contains four clean pairs of overalls, and he'll be able to buy up to four more pairs at the market.

Occasionally a pig will manage to squeeze out of a hole in the fence. Farmer Brown's assistant, positioned outside the fence, will eventually catch the loose pig and return it to the sty. Farmer Brown must be very cautious while leading a pig near the fence because the helpful but mischievous farmhand loves to see his employer fall in the mud. He just might push a pig back through the fence right into Farmer Brown's path.

The object of the game is to catch all the pigs in the pen as quickly as possible. The bank account total is added to your score, and the sooner you sell your pigs,



Farmer Brown (left side of the screen) has just landed in a mud puddle, soiling his last clean pair of overalls—and ending the game.

the more profit you make. When all of your overalls have become muddy, the game ends.

#### Typing It In

The main part of the game is written in BASIC, but also included are one short machine language routine and three sprite definition files. (There are 24 sprites used in the game.)

First type in Program 1, which is written entirely in BASIC. Be sure to save a copy when you're through typing. "MLX," a machine language entry program found elsewhere in this issue, is required to type in the four remaining files. After loading and running MLX, you'll be asked for a starting and ending address. Here are the correct values:



Talking Teacher combines revolutionary software speech, superb graphics and engrossing play action to provide you with the next step in home computer software. No special hardware is required to make your computer talk! Talking Teacher contains three seperate learning games for children ages 2–8. The lessons teach:

 Capital and lower case letter identification and keyboard location

- A basic vocabulary and initial letter sounds of over 100 words.
- Spatial relationships (left, right, higher and lower).

Lesson One pronounces and prints each letter as it is typed. Children can type their names, short messages or just have fun with the keyboard! Ages 2–5.

Lesson Two Leads your child through the alphabet, pronouncing each letter and using it in a word. Typing the right letter causes a countryside filled with fantastic creatures and objects to unfold. Ages 3–6.

Lesson Three asks your child to identify the beginning letter of the words presented in Lesson Two. Mistakes are reviewed and correct answers are musically rewarded. Ages 4–8.

NOTE TO PARENTS: After loading, all three lessons may be enjoyed by your children without your direct supervision. However, the educational value can be enhanced by your participation and encouragement.

FACTSHEET/ORDER HOTLINE: 201.934.7373 FIREBIRD LICENSEES INC. P.O. BOX 49, RAMSEY, N.J. 07446 COMMODORE 64/128 ARE TRADE MARKS OF COMMODORE BUSINESS MACHINES.

### Melodian will teach you to play, compose,



#### A True Breakthrough In Music Education

At last, a program that makes it not only easy but fun to learn music. The Melodian keyboard and software were designed by Harry Mendell who designs custom synthesizer electronics and software for professional musicians such as **Stevie Wonder** and Eric Himy, an award winning concert pianist. The Melodian boasts many of the professional features found only on more expensive equipment. These features include multitrack recording, the ability to create custom instrument sounds and most importantly, ease of use.

Start your lesson with **RhythmMaster** Software. With its built-in metronome, RhythmMaster will display the treble and bass musical staffs and a picture of a piano keyboard. RhythmMaster will then play a measure of music and you must try to play the same measure back on the Melodian keyboard. You're not familiar with the keyboard or can't read music? No problem. RhythmMaster displays the notes you are to play on the musical staff and on the keyboard pictured on the monitor. If you strike the wrong key the note on the musical staff turns red and shows you which key you played wrong, making it ever so easy to correct what you played.

If you should hold a key too long a turtle runs across the screen. Inversely if you should release a key too quickly a rabbit scurries by. If you don't play it correctly RhythmMaster knows it and repeats the measure for you to play.

**ConcertMaster** teaches you how to play 35 pre-recorded songs from Bach to Rock. With ConcertMaster you can analyze music note by note, instrument by instrument and learn how a music composition is put together. Then you can compose your own music and record it right onto your floppy disks.

There are nineteen different instrument sounds to choose from in over a seven octave range giving you a wide choice of instruments to suit your musical taste and expression. You can also create your own instrument sounds. **ScoreMaster** enables you to print out your music in standard music notation for other musicians to play, or for yourself.

#### New York Times Says . . .

Erik Sandberg-Diment of the New York Times states "really useful and instructive item ... Tanya, our to year old beginner quickly caught the spirit of matching the dance of her fingers to the measured metronome." "One piece of educational software that, unlike most of its kinfolk, actually delivers. These software-hardware combinations offer a lot of enter-tainment to the Commodore owner."

#### **RUN Magazine Says...**

Tom Benford of RUN notes "Whenever a selection of products of the same genre is available, one among the bunch rises head and shoulders above the rest. Such is the case with Melodian ConcertMaster keyboard and software. The combined features of RhythmMaster and ConcertMaster give you a complete music tutorial."

#### AHOY! Magazine Says . . .

Peggy Herrington of AHOY! said "The system is so easy to use that I didn't need the documentation". "It's fun, challenging, and educational, and for playability and ease of use it is nothing short of spectacular."

#### **Satisfaction Guaranteed When You Buy Direct**

By selling directly to you, we are able to give you the Melodian Keyboard and Software at far lower prices than ever offered before. You take no risk. If the Melodian keyboard or any of the programs don't please you, for any reason whatsoever, send it back within so days for a full refund!

### and record music in just one evening!!





#### RhythmMaster Software rm-o1



RhythmMaster teaches a beginner how to read music and play it corectly and in rhythm on the musical keyboard.

RhythmMaster will have you reading and playing musical notes in ninutes with fun and excitement.

#### RhythmMaster Features:

Frumpet, organ, violin, and synthesizer instrument sounds. Built in netronome. Pause/Play control. Set-up menu for customizing RhythmMaster.

#### RhythmMaster Teaches:

How to read notes on the treble and bass musical staffs, the names of he notes, where the notes are on the keyboard how to play whole notes, half notes, quarter notes, eighth notes and sixteenth notes in combinations, in both 3/4 and 4/4 time. How to play in different empos.

#### RhythmMaster Requires:

A Commodore 64 or Commodore 128 with disk drive. Melodian Musical Keyboard kb-oi is required to study the reading and playing of musical notes.

#### Melodian Musical Keyboard kb-01



to Keys (A-C) in professional gauge spring loaded to give the feel and esponse of a real keyboard instrument. Polyphonic.

#### Registers (with ConcertMaster)

Organ, Trumpet, Flute, Clarinet, Piano, Harpsicord, Violin, Cello, Bass, Banjo, Mandolin, Calliope, Concertino, Bagpipe, Synthesizer 1, Synthesizer 2, Clavier 1, Clavier 2, which can be played over a 7 octave range. Programmable sounds as well.

#### Recording (with ConcertMaster)

Three track sequencer (recorder) with overdubbing and multitimbral different instrument sounds at the same time) effects.

#### Interface

Built in interface for Commodore 64, Commodore 128, plugs right in to joystick port no. 2 and user port.

#### Power Supply

Powered direct by the computer, no batteries and cords required. Finish

Table Model in white high-impact material, with carrying handle, prolective key cover, and built in music stand. Size 29 -1/8 X 9-9/16 X 3-11/16, weighs 9 pounds.

#### ConcertMaster Software cm-o1



ConcertMaster teaches how a composition is put together, note by note, instrument by instrument. You learn to play 35 pre-recorded songs from Bach to Rock. Then you can compose your own songs and record them right onto your floppy disk.

#### **ConcertMaster Teaches:**

Scales, Bass lines, Familiar Beginner Songs such as "Jingle Bells", Easy classical songs such as "Bach Minuet" and Ravel's "Bolero", Advanced classics like "A Midsummer's Night Dream" by Mendelssohn, Popular hits such as "Thriller"

#### **Instruments Sounds**

Organ, Trumpet, Flute, Clarinet, Piano, Harpsicord, Violin, Cello, Bass, Banjo, Mandolin, Calliope, Concertina, Bagpipe, Synthesizer 1, Synthesizer 2, Clavier 1, Clavier 22, which can be played over a zoctave range. Programmable sounds as well.

#### **Recording Functions:**

Three track sequencer (recorder) with overdubbing and multitimbral (different instrument sounds at the same time) effects. Each track can be set to one of seven different functions:

Monitor: Lets you use a track to play music live, without recording it.

• Record: Records a track as you play.

 Playback: Lets you hear whatever has been recorded or loaded into the track. You may playback one track while recording another to build layers of instruments.

• Mute: Turns a track off. This is useful when you want to listen to or record one or two tracks at a time.

- Save: Stores a track to the disk.
- · Load: Loads a track from the disk.
- Protect: Write protects a track.
- **Create New Instrument**

#### Sounds

SM-01

Choose from pulse, sawtooth, triangle and noise sound sources. Control the sound envelope with attack, decay, sustain, and release times. Ring Modulation and Syncronization effects. Set Low pass, band pass, and high pass filter frequencies.

#### **ConcertMaster Requires:**

A Commodore 64 or Commodore 128 with disk drive. Melodian Musical Keyboard kb-01 is required to study the reading and playing of musical notes.

#### **Melodian ScoreMaster**



TM

With the ScoreMaster program your music can be printed out in music notation, which other musicians can read and play. Any music recorded with the ConcertMaster program can be printed by ScoreMaster.

#### ScoreMaster Requires:

A Commodore 64 or Commodore 128 with disk drive and printer compatible with the Commodore graphics mode such as the Commodore MPS 803, 1515, and 1525. Melodian ConcertMaster program.

#### ACCESSORIES

Demonstration Disk	\$ 9.95
RECORDINGS	
Christmas Carols	\$12.95
Tchaikowsky Nutcracker	\$12.95
Bach's Hits	\$12.95

#### FOR CREDIT CARD ORDERS, CALL TOLL-FREE 1-800-327-4566 IN FLORIDA, CALL 1-800-351-8777

For our International customers: Please send credit card number or international money order in U.S. dollars, or call 305-979-3777. For Canada and Mexico, add \$15.00 for air mail. Overseas add \$16.00 for surface mail, and \$70.00 for air mail.

The new, fast way to learn, play and compose music. 1985, Melodian, Inc., 970 W. McNab Rd., Fort Lauderdale, FL 33309. All rights reserved.



#### C. Itoh's Riteman C+ is Commodore's First Mate.

If you've been looking for a quality printer for your Commodore® one that's small enough to fit in a briefcase or on the corner of your desk, sturdy enough to take day-in, day-out printing without a whimper, and inexpensive enough to save your wallet from that empty feeling, look no further.

C. Itoh's Riteman C + gives you more printer for the money.

For starters, the C+ gives you easy-to-read print with full descenders. In bold, italic, underline, subscript, superscript and more. At up to 44 lines per minute. And one button shifts you from draft to crisp, readable Near Letter Quality.

What's more, the Riteman C + features an exclusive front paper feed design that makes loading paper really easy for the first time. According to PC Magazine, which awarded the printer its coveted Editor's Choice, "The most unique aspect of the [Riteman C+] is its paper feed and platen system. The paper never jams, alignment is easy and the impression is good. In addition [it] supports a high-resolution graphics mode like that of the IBM® and Epson FX® series printers."

Like all printers in the C. Itoh Riteman line-up, the C+ is quality built and backed by a full one-year warranty.

Want a great little First Mate for your Commodore? Get yourself a Riteman by C. Itoh. For the name of the dealer nearest you, call C. Itoh today at (800) 423-0300.



Telephone: (213) 327-2110 or (800) 423-0300

Program 2 Starting Address: 1E06 Ending Address: 1F05

Programs 3, 4, and 5 Starting Address: 0E00 **Ending Address: OFFF** 

Be sure to save each of these programs with its respective filename:

**Program 2: PIG.ML** Program 3: PIG.SPR1 **Program 4: PIG.SPR2 Program 5: PIG.SPR3** 

Also, be sure to save each of the five programs to the same disk.

Note that several lines in Program 1 are packed with commands. This was done to maintain speed during the main program loop. The decimal points used in many commands are not errors. They can be used in place of a zero and are slightly faster than variables or constants. Programs 1 and 2 make use of the FAST command, which blanks the screen during DATA POKEing and screen setup.

To start play, load Program 1 and type RUN. (The machine language program and sprite files will be loaded automatically.) Most of the screen is taken up by the pigsty. At the bottom of the screen is a clothesline, bank account balance, your present score, and the high score. The current level is displayed at the top of the screen. The selling price of a pig appears at the top right when one is sold.

#### The Pork Business Isn't Easy

With a joystick-plugged into port 2-chase the pigs and catch them by pressing the fire button when contact is made. But beware: If you collide with a pig while leading another pig out of the pen, you'll trip and fall in the mud. If you see that a collision is unavoidable, press the fire button to release the pig you are leading.

Lead each pig out of the gate in the upper-left corner and go catch the next one. The selling price of a pig is set as soon as you lead it out of the gate. The price starts at \$100 at the beginning of a round and drops \$6 every 10 seconds to a low of \$60. The selling price is added to your present score, along with bonus points if the pig was caught before the selling price hit \$60.

When all the pigs have been captured, you'll automatically purchase as many piglets as you can afford. Piglets-including the food needed to raise themcost \$60 dollars each. You can buy a maximum of seven per round. You'll then be given the option to purchase overalls to replace the ones taken from the clothesline during play. The store has four pairs in stock at the beginning of a game, and sells them for \$25 a pair. When the last pair of pants from the clothesline gets muddy, the game ends, even if there are more pants in stock at the store.

After all pigs have been caught and sold, you advance to the next level. As the levels increase, so do the size and number of mud puddles on the screen. At higher levels, the speed of the farmer will vary.

At the end of a game, you have the option to play again. The high score for the current session of play is displayed at the bottom right.

See program listings on page 121.



## with COMPUTE!'s 40 More Great Flight Simulator Adventures



This follow-up to the popular 40 Great Flight Simulator Adventures brings you 40 more exciting, suspenseful flight simulator scenarios to help you get the most enjoyment from your Flight Simulator or Flight Simulator II software.

#### **40 More Great Flight Simulator Adventures**

Charles Gulick

Microsoft's *Flight Simulator* (IBM PC) and Sublogic's *Flight Simulator II* (Apple II, Commodore 64, Atari) are two of the most popular software packages today. They put you in the pilot's seat, letting you experience the thrill of flight. Now, 40 More Great Flight Simulator Adventures, the second such guide, brings you more dazzling flights drawn from both fact and fancy.

Now you can fly where no one has flown before, with the author as your flight instructor. He helps you explore the unknown regions of flight simulation—taking you through cities, over mountains, under bridges—as you explore America from the air. Complete parameters and instructions at each step make flight easier and more exciting than ever before. **\$9.95** ISBN 0-87455-043-2

Note: The *Flight Simulator* program itself is not included and must be purchased separately.


To order any COMPUTE! book, call toll free 800-346-6767 (in NY 212-887-8525). Or mail in the attached coupon with your payment. Include \$2.00 shipping and handling per book.

Please send me copies of 40 More Great Fligh (ISBN 0-87455-043-2) All orders must be prepaid in U.S. funds.	ht Simulator Adventures at \$9.95 each.
Subtotal	
NC residents add 4.5% sales tax NY residents add 8.25% sales tax \$2.00 shipping and handling per book (\$5.00 per book airmail) Total amount enclosed Payment enclosed (check or money order)	COMPUTE! Books P.O. Box 5038 F.D.R. Station New York, NY 10150
Charge Visa MasterCard American Express	
Name	· · · · · · · · · · · · · · · · · · ·
Address	
City State State	Zlp

COMPUTE! Publications, Inc.

COMPUTE! books are available in the U.K., Europe, the Middle East, and Africa from Holt Saunders, Ltd., 1 St. Anne's Road, Eastbourne, East Sussex BN21 3UN, England and in Canada from McGraw-Hill, Ryerson Ltd., 330 Progress Ave., Scarborough, Ontario, Canada MIP 225.

Foll OF ACC Constitution indextinate inc. One of the ABC Publishing Component 825 7th Avenue, 6th Floor, New York, NY 10019 Routine of Committe, Committe Gauteric Confection Science and Committer apple Applications.



# Persuasion

Kevin Mykytyn and Mark Tuttle


#### Match wits with a friend in this unique strategy game. There are no random game elements, so the best player always wins. For the Commodore 64. A joystick is required.

"Persuasion" is a different kind of strategy game. Players take turns "persuading" neutral zones to join their domain. There are a few obvious thematic similarities to the American Civil War—North vs. South, blue vs. gray—but the comparison ends there. Persuasion is a nonviolent game with no random factors. Like checkers or chess, the outcome is decided entirely by player movements.

#### Blue Vs. Gray

After typing in the program, save a copy to tape or disk. To play, type RUN. Be sure to plug a joystick into port 2 (both players share the same joystick in this game). Player 1, who starts at the top of the playing field, is the North player. Player 2, the South player, begins at the bottom. Player 1 always moves first.

As you can see in the game photo, the playing field consists of 30 locales, each colored red, laid out in a hex pattern. The field is positioned on top of a screen divided by the players' colors, blue and gray. The number of locales owned is shown in each player's color area on the left. On the right is the game title—Persuasion—which is alternately displayed in the blue or gray area to indicate whose turn it is. To win, you must capture 16 locales. However, a tie is possible if each player captures 15 locales.



The North player has landed on a neutral locale and changed it from red to green. The South player has just claimed a locale and tied the score.

To begin the game, move your piece (a yellow border around the active player's piece always indicates whose turn it is) to an adjacent locale by moving the joystick diagonally to the desired destination. For example, to move southeast, move the joystick in that direction. As you move to the locales, they change color. At the beginning, all are red. The first time a locale is entered by either player, it turns green. If either player enters a green locale, it turns two colors-light blue and dark blue for the North player, or light gray and dark gray for the South player. With one more reentry by the same player, the locale turns a solid color (blue or gray), and that locale is in the player's domain. The score is then updated.

If the opposing player enters a two-color locale, one that's about to fall to his or her rival, it's turned back to green. Once a locale has been won over, a movement into that area by the owning player will turn it back to red, the neutral color. This is an important feature because it may determine your strategy. As you'll see, it's not difficult to box yourself in where your only move is to reenter a controlled locale, thus undoing all your hard work. Once a locale is totally owned (solid gray or solid blue), the opposing player cannot change it.

Persuasion might appear a bit complicated at first, but after a few minutes with your first game, you'll see that it's easy to play. A good strategy is the key to winning. See program listing on page 107.

# Make Any Computer Do Exactly What You Want With McGraw-Hill's Contemporary Programming & Software Design Series

My Jamiy P.

Budget Plan

Declining Interest

loan

#### From Writing Your Own Programs to Modifying Existing Software, Here's the New, Easy, and Low Cost Way to Unlock the Secrets of Your Computer

Whether you use computers for business, for personal applications, or for fun, off-the-shelf programs will never do everything you want them to do for you. That's because they were written by programmers to satisfy what they perceived as the needs of the greatest number of potential users—often missing some or many of your specific needs.

That's why McGraw-Hill's new Contemporary Programming and Software Design Series teaches you how to create your own software...either from scratch or by making key modifications to existing programs.

There is nothing magical about it. You learn the process of building a computer program step-bystep with McGraw-Hill *Concept Modules* sent to you one at a time, once a month. Each of the ten modules in the Series takes you through an important step in the development of the structure and detailed logic of a program, including testing, debugging, and documentation.

#### **Unique Interactive Hands-On Instruction**

Each module includes an easy-to-understand guide PLUS a 5¼" floppy disk containing typical programs and interactive instruction that you can run on Commodore 64 and 128 computers, IBM PCs and PC compatibles for hands-on experience.

In the first Module, for example, when your sample program (Declining Interest Loans) appears on your screen, you'll find errors on certain program lines. You'll also see that the program is only three-quarters completed.



Now comes the fun part. You'll discover how this program is built, and in the process you'll learn how to identify and correct errors. And by the end of Module 1, you'll actually have completed this program yourself.

But there's more. Special graphics on your screen work in conjunction with the accompanying guide to amplify, illustrate, and deepen your understanding of software design principles.

#### The Crucial 95%—Learn the Foundation of Computer Programming

While the Series includes interactive disks that run on specific computers, everything you learn you can apply to any language or machine. Why is this possible? Because McGraw-Hill knows programming is far more than coding a program into the computer using a specific language. In the real world of computers, 95% of the programming process is carried out using design techniques that are independent of specific language or machine. It is this crucial 95% that you thoroughly understand and master in the Series.

Make no mistake. Almost all books and courses on "programming" teach you only the final 5% of the total programming process namely, how to code in a specific language...information of little value if you don't know how to reach the point in the programming process when you are ready to code.

With the Series, however, you'll learn to create your own programs from scratch, even modify off-the-shelf programs. You'll learn enough BASIC and machine language to get you started on the remaining 5% of the programming process.

#### **Build Your Own Personal Software Library**

The sample programs you work with throughout the Series are excellent learning tools. But they're more than that. By combining the sample programs onto one master disk, you'll have the start of your own personal software library. In addition to the programs you've written and modified throughout the Series, you'll also receive dozens of the most popular public domain and user-supported programs, such as data base manager, word processor, calendar generator, appointments reminder and much,

dar generator, appointments reminder and mus

#### 15-Day No-Risk Trial

CREATE

To order your first module without risk, send the postage-paid card today. Examine the first module for 15 days and see how the Series will help you

the Series will help you make your computer do exactly what you want it to do!



If someone has beaten you to the card, write to us for ordering information about the Contemporary Programming and Software Design Series.



McGraw-Hill Continuing Education Center 3939 Wisconsin Avenue Washington, DC 20016







# **Ringside Karate**

Anthony Bertram

In this outstanding commercial-quality, arcadestyle game, you go head-to-head with another player to see who deserves a black belt. For the Commodore 64. Two joysticks are required.

As in real karate, skill, speed, and timing are the necessary ingredients to play "Ringside Karate." Each player controls one fighter with a joystick. Moving the stick right and left moves the fighter forward and back. To punch, move the joystick toward your opponent and press the fire button. To kick, push the joystick away from you (diagonally, northeast for the left player and northwest for the right player) and press the fire button. To footsweep, move it southeast (left player) or southwest (right player) and press the fire button. Pressing the fire button in any other position causes a defensive block. To win, you must score ten knockdowns, each worth 100 points.

Timing is crucial because the fire button must be released for a

be made. If the button is pressed rapidly, the fighter won't move and will likely be knocked down. Blocking provides a limited defense and is best used just before a counterattack or when backing up. Those who have played an arcade karate game will find the controls easy.

#### Typing It In

Ringside Karate is written entirely in machine language. "MLX," the machine language entry program found elsewhere in this issue, is required to type it in. After loading and running MLX, enter the following addresses at the prompts:

Starting Address: 3000 Ending Address: 45BE

The game is fairly long, but much of the sprite and screen moment before another attack can | DATA are repeated numbers, |



The white player needs one more knockdown to win this match.

which makes the typing a little easier.

To load the game, disk users should type LOAD "filename",8,1 (where filename is the name you used to save the program). Tape users should type LOAD "filename",1,1. To start the game, type SYS 15490. The joystick plugged into port 1 controls the fighter dressed in white, and the joystick in port 2 controls the fighter in black. When the game is over, a winner is declared, and another game may be started by pressing any key.

See program listing on page 109.

# Introducing a new printer that's based on an old favorite.



#### The new Star Gemini II. The printer that was made for your Commodore PC.

We took all the best features from our original Gemini, our best-selling printer for Commodore<sup>®</sup> users. Then we added enhanced Near Letter Quality printing ... a built-in Commodore interface (with cable included) ... a rear tractor feed ... and an array of front panel controls that makes printing easier than ever. The result? The new Star Gemini II. A printer designed to help your Commodore's performance. Without hurting your budget. Now at Toys 'R' Us and other major chain stores.

In front with quality up front.



Commodore is a registered trademark of Commodore Business Machines, Inc.

0



т

0

L

L

F

R Ε

E

1

8

0

0

2 3

3

8

7

6

0

#### **MARKETING & CONSULTANTS**

NEW HOURS Mon-Thur-9AM-8PM Fri-9AM-6PM Sat-10AM-6PM

PRINCETON GRAPHICS 

COMMODORE 1571.....CALL 1541.....CALL

INDUS GT Commodore..... 179

COMTEL Enhancer 2000 (C-64)... 149

#### COMMODORE

128CALL
C 1902-A CALL
C 1350 Mouse 39
C 1700 128 K RAM 145
C 1750 512 K RAM 269
Sane
Perfect Writer 45
Perfect Calc 45
Perfect Filer 45

#### EPYX-64

Movie Monster24.75	
Vorpol Kit 22.75	
Fast Load	
Summer Game II24.75	
Super Cycle	
World Games 24.75	
Football	

5¼" DISKETTES
MAXELL
SSDD 9.99
DSDD 12.99

VERBATIM 

SSDD 6.99 DSDD ..... 7.50

SKC SSDD ..... 8.50 DSDD......9.50

3.5" DISKETTES 3M SSDD...... 16.99 DSDD......23.99

MAXELL SSDD.....16.99 DSDD.....23.99

VERBATIM SSDD...... 16.99 DSDD......24.99

SSDD.....14.99 DSDD..... 19.99

XETEC Font Master II 64....32.95

ACTIVISION
(C-64/128)
Alter Ego
Hacker 18.75
Little People 20.75
Game Maker 24.75
Borrowed Time 18.75
Space Shuttle 18.75
Music Studio 22.75
Mind Shadow 18.75
Road Race 18.75
Fast Tracks
Count Down 18.75
Basketball 18.75

#### SUBLOGIC

Nightmission	
Pinball	18.95
Flight Simulator.	29.95
Set Simulator	25.95
Football	25.95
Scenery Disk	Each 14.95
Set 1-6	69.96

#### BATTERIES INCLUDED

rapercip		4.4	 33.95	
Consultant			 35.95	
Paperclip				
W/Spell Pack	• •	5.	 48.95	

#### BRODERBUND

SSI
Colonial Conquest 22.75
Wings of War 22.75
Computer Ambush32.75
Field of Fire
Fighter Command 34.75
Kampfgruppe 34.75
Mech Brigade 34.75
Market Garden 22.75
Sux Gun Shootout 22.75
Computer Baseball 22.75
Computer
Quarterback 22.75
Imperium Galactum 22.75
Phantasie
Cartels & Cutthroats 22.75
50 Mission Crush 22.75
Questron 22.75
Gemstone Warrior 22.75
Battellion
Commander 22.75
Panzer Grenider 22.75
Norway 85 22.75
U.S.A.A.F
Battlegroup
NAM
Phantasie II
Wizards Crown 22.75
Rings of Zelphin 22.75

#### ACTIVISION (Amiga)

Hacker	26.75
Mind Shadow	26.75
Music Studio	34.75
Borrowed Time	26.75

ACC	ESS
IC-64 -	Amina)

(CO4 Aninga)
Leader Board24.75
Leader Board
Amiga
Tournament 1 12.75
MACH 128
10th Frame 24.75

#### Buy Lyco and Enjoy

\* THE LOWEST PRICES \* TOLL FREE ORDER LINE \*

\* Free shipping on prepaid cash orders in U.S. \* All Merchandise Factory Fresh \* Fast Service from one of the oldest and most established Computer Supplier \* 24 hrs. shipping on in-stock product \* Access to our Multi Million \$ inventory \* No deposit on UPS C.O.D. orders \* Orders outside PA Save state sales tax \* Air freight service available \* Full Manufacturer's Warranty apply! \* Full accessory line in stock \* Purchase orders Accepted from educational institutions! \* We check for stolen credit cards! \* We ship to our servicemen overseas! \* You'll love our Courteous Sales Staff! \* We satisfy more customers monthly than most of our competitors combined \*



#### C.ITOH 1550 SP+ ..... CALL

Prowriter Junior.....CALL Prowriter S10SP+...CALL

PANASONIC 1080 ..... 195 1091 ..... 225 249 3131 .....

1092 309 1592 419

OKIDATA Okimate 10XE.....179 292 CALL 292 ..... 293 ..... ..... CALL 192..... 348 93 ..... CALL

JUKI Juki 6100..... CALL 5510 Juki CALL Juki 6300 CALL 6100 Sheet Feeder.... 209

EPSUN
LX80 CALL
FX85CALL
DX10 CALL
HI80 CALL
HS80 CALL
FX286 CALL
LQ800CALL
LQ1000CALL

EDCON

STAR MICRONICS NB-15..... CALL SB-15..... CALL SD-15 ..... 438 SR-10 ..... 469

SR-15 .....

578

1595 595	and the second		A REAL PROPERTY OF A REAL PROPER	
1080 \$19	5 SAVE	IN THESE PRIN	TERS	NX-10CALL
<b>SEIKOSHA</b> SP-1000 VC (C-64) 175 SP-1000 AC entronics 195 SP-1000 IBM	<b>CITIZEN</b> 120-D 179 MSP-10 285 MSP-15 385 MSP-25 485 Premier 35 469	LEGEND 808	<b>SILVER REED</b> EXP 420PCALL EXP 600P	DIABLO           D25         549           P-32 COI         699           635         1029           P-38         1749           D-80 IF         2395 <b>TOSHIBA</b> 321 P/S         495           351 Sheet Feeder         529           P 341P         969           P 351+         1149
<b>TEKNIKA</b> MJ-10 149 MJ-22 249 MS-305 RGB 309	HITACHI MM-1218 12" Green	MONITORS           PANASONIC           TR-122 MYP           12" Amber TLL           12" Green TLL           139           TX-12H3p 12" RGB           10" RGB           349	THOMPSON 365 12" RGB CALL NEC Multisync	ZVM 1220
CARDO G-Wiz (C-64) Super G (C-64) C/2 PS (C-64)			<b>MODEN</b> <b>DSI</b> 64/128	<b>SUPRA</b> 064 Modem (C-64)

TYMAC 49 Connection (C-64)....

**ORANGE MICRO** Grappler CD (C-64)......79

COMMODORE 1670 Modem ...... 155


Compuserve....18.95

#### 33-8 80 6

In PA 717-494-1030 Customer Service 717-494-1670 or send order to MasterCard VISA Lyco Computer P.O. Box 5088 Jersey Shore, PA

17740

RISK FREE POLICY In stock items shipped within 24 hours of order. No deposit on C.O.D. orders, Free shipping on prepaid cash orders within the continental U.S. Volume discounts avaita-ble. PA residents add sales tax. APO. FPO. and international orders add S5.00 plus 3% for priority mail service. Advertised prices show 4% discount for cash, add 4% for MasterCard and Visa. Personal checks require 4 weeks clearance before shipping. We do not guarantee compatibility. We only ship factory fresh merchandise. Ask about UPS Blue and Red label shipping. All merchandise carried under manufacturer's warranty. Return restriction applicable. Return authorization required. All items subject to change without notice.



# Math Attack

Dan Dickerman

School children of any age can sharpen their math skills with this clever educational program for the Commodore 64. It offers a choice of addition, subtraction, and multiplication challenges at four levels of difficulty.

Many of today's educational programs don't hold a child's attention. Others do—but they're better as games than as educational tools. My goal in writing "Math Attack" was to present a riveting game with lots of color and sound—in which math problems played the central role. That way, players would receive painless drills in the basic math skills. I designed the math problems as sprites, so they could move smoothly about the screen to play an active role in the game.

Math Attack is easy to learn and easy to play. The premise is fairly simple: Sets of math problems have begun to descend upon an almost helpless city, and the only weapons available to defend it are the correct answers. In testing this game, I found that many of the young testers quickly overcame their initial fear of math problems once they saw how easily a descending swarm of them could be eliminated.


#### The Player's Choices

After typing in the game and saving a copy, load it and type RUN. The screen is cleared and the city assembled. The player is then asked which type of problem he or she wishes to tackle: addition, subtraction, or multiplication. To respond, press either the +, -, or x key. I used the letter x to represent multiplication because it's similar to the symbol children use in school. Also, I avoided division to lend a more common appearance to the problems and to avoid other complications such as fractions and long decimals.

The player next chooses a starting level of difficulty (selected by pressing either 1, 2, or 3) in which upper limits are set on the sizes of the numbers in the incoming problems. This also provides the player with slower starting speeds at higher levels—a kind of reward for choosing a more difficult problem to begin with.

Now the onslaught begins. Three math problems appear in the sky, descending menacingly toward the city. The player enters answers from the keyboard, and launches them via the RETURN key. The - key should be used before the answer if a negative value is required, and typos may be erased using the INST/DEL key. A correct answer destroys an attacking problem and lifts the sprite (math problem) beyond the top of the screen, where it soon reappears as a new problem. An incorrect answer sends the whole set of problems closer to the city or, in some cases, increases the rate of their descent. If a problem reaches the city,

# Calling Complete Users!





Three new books from COMPUTE! bring you fully tested and completely documented machine language programming tutorials, exciting games, valuable

utilities, and easy-to-use applications for home, business, and school.

#### Exceptional new books from COMPUTE! for your 64 and 128.

110.0

prehensive memory guide for BASIC and machine language programmers

#### Mapping the Commodore 128

Ottis R. Cowper

This clearly written, comprehensive memory map and programmer's guide, written by the technical editor of COMPUTE! Publications, provides a detailed explanation of the inner workings of the Commodore 128 computer. Topics include memory management, BASIC 7.0, I/O chip registers, the operating system, system RAM, and much more. This is an important reference for both BASIC and machine language programmers. **\$16.95** ISBN 0-87455-060-2

#### COMPUTEI's Machine Language Games for the Commodore 64

Edited This collection of the best machine language games from *COMPUTE!* magazine and *COM-PUTE!'s Gazette* is a must for 64 game players and machine language programmers. The book includes both the source code (studying these listings is an excellent way to improve your machine language programming) and object code for the popular games "Cut-off!," "Campaign Manager," "Nessie," "Miami Ice," "Heat Seeker," "Whirtybird," and "Laser Beam." A disk is available for \$12.95 which includes programs in the book, 610BDSK. \$16.95 ISBN 0-87455-061-0

#### The Complete 64

Edited

A book/disk combination with seven powerful, sophisticated applications on disk. The book has complete, easy-to-follow documentation for each of the six applications. It features *SpeedScript* and *SpeedCalc*, COMPUTEI's commercial-quality word processing and spreadsheet programs; "Plus/Term," an easy-to-use, yet versatile, telecommunications program; and "Sidplayer," a powerful music editor and player. "Hi-Resolution Sketchpad," "Ultra-Font +," and "Mini-filer" are also included. All the applications are on a disk ready to load and use on the Commodore 64 and 128 running in 64 mode. **\$29.95 for book/disk package** ISBN 0-87455-062-9

Visit your local book or computer store and ask for one of these new summer releases from COMPUTE! Books.

You can order directly from COMPUTE! by calling toll-free 800-346-6767 (ih NY 212-887-8525) or writing COMPUTE! Books, P.O. Box 5038, F.D.R. Station, New York, NY 10150.

Please include \$2.00 per book or disk for shipping and handling in U.S. and surface mail or \$5.00 per book airmail. NC residents add 4.5 percent sales tax. NY residents add 8.25 percent sales tax.

Please allow 4-6 weeks for delivery.



COMPUTE! books are available in the U.K., Europe, the Middle East, and Africa from Holt Saunders, Ltd., 1 St. Anne's Road, Eastbourne, East Sussex BN21 3UN, England, and in Canada from McGraw-Hill, Ryerson Ltd., 330 Progress Ave., Scarborough, Ontario, Canada M1P 225.

One of the ABC Publishing Companies 825 7th Avenue, oth Floor, New York, NY 10019 Publishes of COMPUTEI COMPUTE's Gazette, COMPUTE's Gazette Disk, COMPUTE's Books, COMPUTE's Apple Applications, and COMPUTE's Aton \$1 Disk and Magazine.

#### COMMODORE BRAND SOFTWARE FOR THE 64 AND 128 COMPUTERS BELOW ORIGINAL WHOLESALE

PROGRAMMING A	IDS	VIDEO ARCADE		PUBLIC DOMAIN	
Assembler Super Expander (C) Pilot Screen Editor EDUCATION & LEAF	\$15 12 14 12 NING	Kickman (C) Clowns (C) Visible Solar System (C) Tooth Invaders (C) Blue Print (C) Solar Fox (C)	\$5 5 6 6 8	Business English I English II English III English IV English V	S
A Bee C's (C) EZ Match/EZ Count Whats Next Fishmetic INFOCOM MIND GA	\$6 6 6	Star Rangers (C) Viduzzles (C) Satan's Hollow Triad Chess Rally Speedway	8 8 10 9 10	English VI English VII Math I Math II Math III Math IV Math V	
Zork II Zork III Suspended Starcross Deadline ORDERING INFORM	\$11 11 11 11 11 11 NATION	NOTE: ALL SOFTWARE IS ON DISK EXCEPT WHERE NOTED WITH A (C) WHICH IS ON CAR- TRIDGE.		Math VI Math VII Math VIII Science I Science II Science IV Technology History	

iers check or money order. Personal checks allow 3 weeks to clear. COD charges \$3.00. Please add 5% for shipping please include 5% sales tax. All goods are new and factory sealed. All sales are final.

S & R MARKETING P.O. BOX 9597

CORAL SPRINGS, FL 33075-9597

TO ORDER CALL TOLL FREE 1-800-523-4874 IN FL CALL 305-685-5423 BETWEEN 9 a.m. - 4 p.m. E.T. MONDAY - FRIDAY

Games III

3



#### MASTER COMPUTERS IN YOUR OWN HOME

Now you can write programs and get a computer to do just what you want. Get the most out of any computer, and avoid having to pay the high price of pre-packaged



#### LEARN AT YOUR OWN PACE IN YOUR SPARE TIME

Our independent study program allows you to learn about computers, operations, appli-cations and programming in your spare time, at home. Our instructors provide you with one-on-one counseling

LEARN EVEN BEFORE YOU DECIDE ON A COMPUTER Everything is explained in simple language. You will enjoy learning to use a computer-EVEN IF YOU DON'T OWN ONE. Learn to program on any personal computer; IBM, APPLE, COMMODORE, TRS, and more.

#### **BE YOUR OWN COMPUTER EXPERT**

Programming is the best way to learn to use computers, and we can show you the best-and most economical-way to learn programming! Send today for your free information package. No obligation. No salesman will call

halix	CENTER FOR COMPUTER EDUCATION
NSTITUTE	1543 W. Olympic = 226 Los Angeles. CA 90015-389
HALIX INSTITUT	E CENTER FOR COMPUTER EDUCATION DEPT.
	62 10
YES! Send me ir gramming	normation on how I can learn about computers and pro- at home!
Name	Ape
Address	
	State/Zip

#### **CONVERSE WITH** YOUR COMPUTER

AT LAST! A FULL IMPLEMENTATION of the original ELIZA pro-gram is now available to run on your Commodore 64!

Created at MIT in 1966, ELIZA has become the world's most celebrated artificial intelligence demonstration program. ELIZA is a non-directive psychotherapist who analyzes each statement as you type it in and then responds with her own comment or question-and her remarks are often amazingly appropriate!

Designed to run on a large mainframe, ELIZA has never before been available to personal computer users except in greatly stripped down versions lacking the sophistication which made the original program so fascinating.

original program so tacchareng. Now, our new Commodore 64 version possessing the FULL power and range of expression of the original is being offered at the introductory price of only \$25. And it you want to find out how she does it (or teach her to do more) we will include the complete SOURCE PROGRAM for only \$20 additional.

Order your copy of ELIZA today and you'll never again wonder how to respond when you hear someone say, "Okay, let's see what this computer of yours can actually do!"

READ WHAT THE EXPERTS SAY ABOUT OUR VERSION OF ELIZA: "Much more than a mere game... You'll be impressed with ELIZA... A convincing demonstration of Artificial Intelligence." -PC MAGAZINE

"Delightful entertainment...An ideal medium for showing off your system." — MICROCOMPUTING MAGAZINE system.

"ELIZA is an astounding piece of software ... A fascinating program to use and study." — BARON'S MICROCOMPUTER REPORTS


"ELIZA is a great way to introduce your friends to computers...A very funny party game." — PETER A. McWILLIAMS

"ELIZA is an exceptional program, one that's fun to use, shows off your machine, and has great historical interest." —POPULAR COMPUTING MAGAZINE

"This version of ELIZA is the best we have seen. As a party game, it is unmatched." — HOME APPLICATIONS FOR THE C-64 is unmatched." ELIZA IS AVAILABLE IN THE FOLLOWING FORMATS:

2. Un-protected Commodore 64 BASIC Source Version ..... (Source Version can be listed and modified as well as run) Both versions include a six page user manual. . \$45

Please add \$2.00 shipping and handling to all orders (California residents please add 612% sales tax) ARTIFICIAL INTELLIGENCE RESEARCH GROUP



VISA



Three menacing multiplication problems descend toward the city-and the only defense is the correct answers.

it explodes into a cloud which then retreats to the top of the screen. It then regenerates as another problem to fall from the skies.

After 20 problems have been correctly answered, the player is informed that the level has been completed, and that the new limits on the problems' sizes have been increased by a factor of ten. In all, there are four basic levels, with combinations of one-, two-, and three-digit numbers, the highest level having problems comprised of two- and three-digit numbers. This final level cannot be accessed directly at the start of the game. It can only be reached by progressing from the lower levels.

The game ends either when the fourth level has been successfully completed (that is, 20 problems on this level have been correctly answered) or after three problems have reached the city and exploded on its surface. At the end of the game, the player is presented with the number of correct and incorrect answers given during the course of the game, and the number of math problems reaching the city (which will always be three, unless the player completes the fourth level). It's up to the parent or teacher to decide whether the student may use a calculator.

When played by children just learning to solve simple math problems, Math Attack provides an exciting and effective drill of the basics, which increases in difficulty as their skill grows. For us older kids, it will stump the best of us on its higher levels. In fact, I challenge anyone to keep the city intact through the fourth level in multiplication without using a calculator. See program listing on page 112.

#### reviews



#### The FSD-1 Disk Drive

Just when everyone thought the Commodore 64 was on its last legs, the arrival of new, improved, and innovative hardware and software products not only revived the 64, but stretched its capabilities to new limits.

In the hardware area, new peripherals are faster and more sophisticated than their predecessors. Collectively, third-party manufacturers have developed products which have expanded the capabilities of the 64 and improved the overall quality and reliability of Commodore computer peripherals. One such entry into the market is the FSD-1, a 1541-compatible disk drive from Emerald Components International (ECI). Produced in Japan by the original manufacturer of Commodore's 1541 drive, the FSD-1 is a significant improvement over the 1541: It's less expensive, sturdier in construction, and more reliable.

In specifications, the FSD-1 is identical to the 1541 in capacity (174K storage, 144 directory entries, 256 bytes per sector, 35 tracks), and while the FSD-1 has somewhat faster data loading and writing speed, it is not a speed demon. Capacity and speed are two sacrifices necessary to obtain true compatibility with the 1541. A mistake some other 1541 compatibles make is to try to improve speed and capacity, but this only yields significant impairment of compatibility with the 1541 and software designed to run on the 1541. The FSD-1, however, does have a larger memory buffer than the 1541. Also, its reliability is superior to that of the 1541, with an average MTBF (mean time between failures) of 8000 hours.

The FSD-1's shape is sleek and its construction is sturdy. It's considerably smaller than the 1541, with dimensions of 2-3/4 × 6-3/8 × 13 inches. It weighs 6-1/4 pounds. The FSD-1 has a metal case which, combined with the built-in solid state power supply, allows the FSD-1 to run cool and avoid the overheating problems of the 1541. It also eliminates any of the radio frequency interference sometimes associated with the 1541 and its plastic case. In operation, the FSD-1 runs quietly, with only an occasional faint whirring noise to give you a clue that the drive is in operation. The only head knocks I | culties).

heard using the FSD-1 were caused by software copy protection.

As you would expect, the FSD-1 has dual serial ports to daisychain disk drives and printers. An unexpected (and welcome) feature, however, is a DIP switch on the bottom of the drive to permit the drive's device number to be changed. You can easily change the number of the drive to 9, 10, or 11 without the need to open up the case and cut and solder wires (as you must do with the 1541 to permanently use it as a second drive).

The user's manual accompanying the FSD-1 is brief, but has a complete explanation of setup instructions, disk commands, and troubleshooting tips. Since the manual is a bit short on technical data, advanced users may wish to write ECI for more information. The FSD-1 is warranted by the manufacturer for six months, which is three months longer than most computer peripheral warranties cover.

Where the FSD-1 really shines is in its compatibility with software designed to run on the 1541. The FSD-1 appears to be truly 100-percent compatible with the 1541. Every piece of 64 software I tried (over 300 programs) loaded on the FSD-1. The programs I loaded using the FSD-1 included some of the latest available and have some of the most complicated copy protection schemes: The Newsroom, GEOS, Paperback Writer (now Pocket Writer), Vizastar, and Elite. GEOS was a particularly good test of the FSD-1, since it not only has sophisticated copy protection, but also utilizes its own operating system, has a built-in disk drive speedup feature, and implements a virtual memory routine that requires extensive disk access. The FSD-1 performed flawlessly with GEOS.

Loading has been a problem with some compatible disk drives, since copy protection schemes often depend heavily on the intricacies of the 1541 ROM. This apparently is not the case with the FSD-1. In fact, the FSD-1 is more compatible with the 1541 than the Commodore 1571. The FSD-1 can load several programs that the 1571 has problems with (or at least had problems with until the software manufacturers corrected the incompatibility difficulties).



C128 Disks 44' ea.\*

 Comstar Writer 64 \$19.95 13" Color Monitor \$139.95

#### CALL BEFORE YOU ORDER

COMMODORE 64 COMPUTER \$149.95 You pay only \$149.95 when you order the powerful 84K COMMODORE 64 COMPUTER! LESS

the value of the SPECIAL SOFTWARE DISCOUNT COUPON we pack with your computer that allows you to SAVE OVER \$250 off software sale prices!! With only \$100 of savings applied, your net computer cost is \$49.95!!

\* C128 DOUBLE SIDED DISKS 44' EA. Get these 5<sup>1</sup>/<sub>4</sub>" Double Sided Floppy Disks specially designed for the Commodore 128 Computer (1571 Disk Drive). 100% Certified, *Lifetime Warranty*. Automatic Lint Cleaning Liner included. 1 Box of 10 - \$4.40. 5 Boxes of 10 -\$22v00., 10 Boxes of 10 -\$44.00. Boxes of 10 limit 1,000. (Add .50 per box for shipping & handling)

13" COLOR MONITOR \$139.95 You pay only \$139.95 when you order this 13" COLOR MONITOR. LESS the value of the SPECIAL SOFTWARE DISCOUNT COUPON we pack with your monitor that allows you to save over \$250 off software sale prices! 1 With only \$100 of savings applied, your net color monitor cost is only \$39.95. (16 Colors).

#### Premium Quality 150-170 CPS Comstar Aero 160 Printer \$199.00

The COMSTAR Aero 160 gives you a 10" carriage, 150-170 CPS, 9 x 9 dot matrix with double strike capability for 18 × 18 dot matrix with doble strike quality), high resolution bit image (120 × 144 dot matrix), underlining, back spacing, left and right margin setting, true lower decenders with super and subscripts, prints standard, block graphics and special characters. It gives you print quality and features found on printers costing twice as much!! (Centronics Parallel Interface) List \$499.00 Sale \$199.00.

#### 9" SAMSUNG GREEN SCREEN MONITOR

Super High Resolution composite green screen monitor. Perfect for 80 column use with The C128 computer (Req. \$19.95 Cable) List \$129.95 Sale \$59.95.

#### **80 COLUMNS IN COLOR** COMSTAR WRITER 64 WORD PROCESSOR \$19.95

This COMSTAR WRITER 64 WORD PROCESSOR is This COMSTAR WRITER 64 WORD PROCESSOR is the finest available for the COMMODORE 64 computer! The ULTIMATE FOR PROFESSIONAL Word Processing, DISPLAYS 40 or 80 COLUMNS IN COLOR or black and white! Simple to operate, powerful text editing, complete cursor and insert/delete key controls line and paragraph lesertion automatic deleting, conteins insertion, automatic deletion, centering, margin settings and output to all printers! List \$99.00. SALE \$19.95. Ltd. Qty Closeout Item



#### SPECIAL SOFTWARE COUPON

We pack a SPECIAL SOFTWARE DISCOUNT COUPON with every COMMODORE 64 COMPUTER, DISK DRIVE, PRINTER, or MONITOR we sell! This coupon allows you to SAVE OVER \$250 OFF SALE PRICES!!

(Examples) **PROFESSIONAL SOFTWARE** COMMODORE 64

Name	List	Sale	Coupon
PaperClip	\$59.95	\$34.95	\$29.95
Consultant	\$59.95	\$49.95	\$39.95
Leader Board	\$39.95	\$24.95	\$22.95
The Print Shop	\$44.95	\$27.95	\$26.95
Halley's Project	\$39.95	\$22.95	\$19.95
Practicalc (spread sheet)	\$59.95	\$19.95	\$14.95
Voice Command Module	\$79.95	\$39.95	\$34.95
Nine Princes in Amber	\$32.95	\$24.95	\$21.95
Super Bowl Sunday	\$35.00	\$22.95	\$19.95
Flip and File Disk Filer	\$24.95	\$14.95	\$12.95
Pro Joy Stick	\$19.95	\$12.95	\$10.00
PartyWare	\$19.95	\$14.95	\$11.95
Dust Cover	\$ 8.95	\$ 6.95	\$ 4.60
Financial Planner			
Sylvia Porter	\$59.95	\$38.95	\$35.95
Hardball	\$29.95	\$18.95	\$16.95
C64 Troubleshoot &			
Repair Guide	\$24.95	\$15.95	\$12.95

(See over 100 coupon items in our catalog)

Write or call for

Sample SPECIAL SOFTWARE COUPON!

#### ATTENTION **Computer Clubs** We Offer Big Volume Discounts CALL TODAY!

#### PROTECTO WARRANTY

Il Protecto's products carry a minimum 90 day warranty. If anything fails within 90 days from the date of purchase, simply send your product to us via United Parcel Service prepaid. We will IMMEDIATELY send you a replacement at no charge via United Parcel Service prepaid. This warranty proves once again that We Love Our Customers.

#### C128 Commodore **Computer &** 1571 Disk Drive -00SAC)

 Voice Synthesizer \$39.95 • 12" Monitor \$79.95

#### PRICES MAY BE LOWER

#### C128 COMPUTER & 1571 \$499.00

Now you can get the C128 Commodore computer & the 1571 Disk Drive for one low price of only \$499.00, List \$698.00 SALE \$499.00.

#### 340K 1571 COMMODORE DISK DRIVE \$259.00

Double Sided, Single Disk Drive for C-128 allows you to use C-128 mode plus CPM mode, 17 times faster than 1541, plus runs all 1541 formats. List \$349.00. Sale \$259.00.

#### SUPER AUTO DIAL MODEM \$29.95

Easy to use. Just plug into your Commodore 64 computer and you're ready to transmit and receive messages. Easier to use than dialing your telephone, just push one key on your computer! Includes exclusive easy to use program for up and down loading to printer and disk drives. Best in U.S.A. List \$99.00. SALE \$29.95. Coupon \$24.95

#### VOICE SYNTHESIZER \$39.95

For Commodore-64 computers, Just plug it in and you can program words and sentences, adjust volume and pitch, make talking adventure games, sound action games and customized talkies!! PLUS (\$19.95 value) TEXT TO SPEECH program included FREE, just type a word and hear your computer talk — ADD SOUND TO "ZORK", SCOTT ADAMS AND OTHER ADVENTURE GAMES!! (Disk or tape.) List \$89.00. SALE \$39.95

#### **12" SAMSUNG AMBER SCREEN MONITOR \$79.95**

Super High Resolution amber screen monitor, 80 columns x 24 lines, easy to read, a must for wordprocessing . Fantastic value. list \$129.00. Sale \$79.95.

(C128 cable \$19.95. C64, Atari cable \$9.95)

#### PRINTER/TYPEWRITER COMBINATION \$199.95

daisy quality, wheel Superb letter printer/typewriter combination. Two machines in one — just a flick of the switch. Extra large carriage, typewriter keyboard, automatic margin control compact,lightweight, drop in cassette ribbon! (90 day warranty) centronics parallel interface Built -in. List \$349.00. SALE \$199.95. (Ltd. Qty.)

#### 14" RGB & COMPOSITE COLOR MONITOR \$239.95

Must be used to get 80 columns in color with 80 column computers (C128 - IBM - Apple). (RGB Cable \$19.95) Add \$14.50 shipping. List \$399.00. SALE \$239.95.

• LOWEST PRICES • 15 DAY FREE TRIAL BEST SERVICE IN U.S.A. • ONE DAY EXPRESS MAIL

PHONE ORDERS 8 a.m. - 8 p.m. C.S.T. Weekdays 9 a.m. - 12 noon C.S.T. Saturdays 9 a.m.

• 90 DAY FREE REPLACEMENT WARRANTY OVER 500 PROGRAMS • FREE CATALOGS

Add \$10.00 for shipping, handling, and insurance. Illinois residents please add 61/2 % sales tax. Add 20.00 for CANADA, PUERTO RICO, HAWAII, ALASKA APO-FPO orders. All orders must be in U.S. Dollars. WE DO NOT EXPORT TO OTHER COUNTRIES EXCEPT CANADA. Enclose Cashier Check. Money Order or Personal Check. Allow 14 days for delivery, 2 to 7 days for phone orders, 1 day express mail. Prices & Availability subject to change without notice.

VISA — MASTER CARD — C.O.D. C.O.D. on phone orders only



We Love Our Customers 22292 N. Pepper Rd., Barrington, Illinois 60010 312/382-5244 to order

#### • Word Processing • Program Listings • Graphics • Quiet Operation • Upper and Lower case • All points addressable Graphics • Underline • Enhanced • Much much More

nter S

**Famous National Brand** 

Commodore<sup>®</sup> Atari<sup>®</sup> Apple<sup>®</sup> IBM<sup>®</sup>

We Like this Printer so much **/e Bought Out the Factor**y



#### • 90 Day Immediate Replacement Warranty

#### **Super Print Quality**

This printer was made by Canon® for one of the largest computer manufacturers in the world. The Big Blue printer comes ready to hook up to the serial port of the IBM®PC jr. Plus with low cost adapter cables you can connect the Big Blue printer to the IBM®PC, IBM®XT, IBM®AT, IBM Compatibles, Apple®II,IIe,IIc, Apple Compatibles, Commodore® 64,128, Atari®, plus many more. (Also VIC 20)

#### 15 Day Free Trial-Satisfaction or Money Back

Now you can have a full fledged 8<sup>1/2</sup>" letter size 80 column printer for less than the cost of a large box of paper. This printer uses advanced thermal technology to print upper and lower case (with true lower descenders), underline, enhanced, all points addressable graphics (works with Printshop) plus More. Print out pictures, program listings, wordprocessing pages, graphics and more. Perfect for the homeowner or student and definitely affordable. Fantastic Printer at an unbeatable price. List \$199.00 Sale \$39.95 Paper (2 Rolls) List \$19.95 Sale \$9.95

Intelligent Commodore Interface— Allows you to connect the Big Blue printer to the printer port of the Commodore 64 and 128 computer. Print Commodore graphics, use Printshop, Word processors and more... List \$49.95 Sale \$24.95 Intelligent Atari Interface— Allows you to connect the Big Blue printer to Atari computers (except 1200). Print Atari graphics, Printshop ,word processors, and more... List \$49.95 Sale \$24.95

IBM®PC,AT,XT,PC Jr. Apple® RS-232 Adapter— Adapts the Big Blue printer to be used with any RS-232 port. List \$19.95 Sale \$9.95 IBM. Apple. Canon. Commodore. Atori are trademarks of International Business Machines. Apple Computer. Canon Inc. Commodore Business Machines. Atori Inc. Respectively.

Add \$10.00 for shipping, handling, and insurance. Illinois residents please add 6¼% sales tax. Add 20.00 for CANADA, PUERTO RICO, HAWAII, ALASKA, APO-FPO orders. All orders must be in U.S. Dollars. WE DO NOT EXPORT TO OTHER COUNTRIES EXCEPT CANADA. Enclose Cashier Check, Money Order or Personal Check. Allow 14 days for delivery, 2 to 7 days for phone orders, 1 day express mail. Prices & Availability subject to change without notice.

VISA — MASTER CARD — C.O.D. C.O.D. on phone orders only.

PROTECTO We Love Our Customers 22292 N. Pepper Rd., Barrington, Illinois 60010 312/382-5244 to order **Commodore Software Sale** 

#### For more information send for a free cataloa today!

#### Phone Orders

(T) Tape, (C) Cartridge, (D) Disk

#### Games

#### Access

0120       Courses for Leader Board (D)         \$12.9         6010       10th Frame (D)       \$22.9         3033       Beachhead 2 (D)       \$19.9         0451       Beachhead (D or T)       \$17.9         0752       Raid Over Moscow (D)       \$19.9         Accolade       6022       Ace of Aces (D)       \$17.9         6024       Deceptor (D)       \$17.9         5958       Dam Busters (D)       \$17.9         5954       Fight Night (D)       \$17.9         5955       Hardball (D)       \$17.9         5956       PSI 15 Trading Co. (D)       \$17.9         5956       PSI 15 Trading Co. (D)       \$17.9         5956       PSI 15 Trading Co. (D)       \$14.9         5140       Black Thunder (D)       \$14.9         5956       Super Bowl Sunday (D)       \$19.9         5234       Season Disk (D)       \$19.9         5234       Season Disk (D)       \$14.9         3576       The Masters (D)       \$14.9         3600       Tournament Golf (D)       \$18.9         2375       Computer Title Bout (D)       \$19.9         5986       Where is Carmen Sandiego (D)       \$19.9	5 5 5
6010       10th Frame (D)       \$22.9         3033       Beachhead 2 (D)       \$19.9         0451       Beachhead (D or T)       \$17.9         0752       Raid Over Moscow (D)       \$19.9         Accolade       6022       Ace of Aces (D)       \$17.9         6024       Deceptor (D)       \$17.9         5958       Dam Busters (D)       \$17.9         5954       Fight Night (D)       \$17.9         5950       Hardball (D)       \$17.9         5950       Hardball (D)       \$17.9         5950       Hardball (D)       \$17.9         5950       Hardball (D)       \$17.9         5951       Pis Trading Co. (D)       \$17.9         5956       PSI 15 Trading Co. (D)       \$14.9         0396       Super Bowl Sunday (D)       \$19.9         5234       Season Disk (D)       \$14.9         0396       Super Bowl Sunday (D)       \$19.9         5234       Season Disk (D)       \$14.9         3576       The Masters (D)       \$14.9         3600       Tournament Golf (D)       \$19.9         375       Computer Title Bout (D) \$19.9       \$17.9         5986       Where is Carmen Sandiego (D)	5 5 5
3033       Beachhead 2 (D) \$17.9         0451       Beachhead (D or T) \$17.9         0752       Raid Over Moscow (D) \$19.9         Accolade       6022       Ace of Aces (D) \$17.9         6024       Deceptor (D) \$17.9         5958       Dam Busters (D) \$17.9         5958       Dam Busters (D) \$17.9         5954       Fight Night (D) \$17.9         5950       Hardball (D) \$17.9         5950       Hardball (D) \$17.9         5951       Law of the West (D) \$17.9         5952       Law of the West (D) \$17.9         5956       PSI 15 Trading Co. (D) \$17.9         Avaion Hill       5140         5140       Black Thunder (D) \$14.9         0396       Super Bowl Sunday (D) \$19.9         5234       Season Disk (D) \$14.9         3576       The Masters (D) \$14.9         3576       The Masters (D) \$14.9         3660       Tournament Golf (D) \$18.9         2375       Computer Title Bout (D) \$19.9         Broderbund       5986         5986       Where is Carmen Sandiego (D	5 5
0451       Beachhead (D or T) \$17.9         0752       Raid Over Moscow (D) \$19.9         Accolade       6022       Ace of Aces (D) \$17.9         6024       Deceptor (D) \$17.9         5958       Dam Busters (D) \$17.9         5954       Fight Night (D) \$17.9         5950       Hardball (D) \$17.9         5950       Hardball (D) \$17.9         5950       Hardball (D) \$17.9         5950       Hardball (D) \$17.9         5951       Law of the West (D) \$17.9         5956       PSI 15 Trading Co. (D) \$17.9         Avalon Hill       5140         5140       Black Thunder (D) \$14.9         0396       Super Bowl Sunday (D) \$19.9         5234       Season Disk (D) \$14.9         0375       Computer Title Bout (D) \$19.9         5767       The Masters (D) \$14.9         0860       Tournament Golf (D) \$18.9         2375       Computer Title Bout (D) \$19.9         Broderbund       5986         5986       Where is Carmen Sandiego (D \$14.9	5
0752       Raid Over Moscow (D)\$19.9         Accolade       6022       Ace of Aces (D)\$17.9         6024       Deceptor (D)\$17.9         5958       Dam Busters (D)\$17.9         5954       Fight Night (D)\$17.9         5950       Hardball (D)\$17.9         5950       Hardball (D)\$17.9         5950       Hardball (D)\$17.9         5951       Law of the West (D)\$17.9         5952       Law of the West (D)\$17.9         5956       PSI 15 Trading Co. (D)\$17.9         Avalon Hill       5140         5140       Black Thunder (D)\$14.9         0396       Super Bowl Sunday (D) \$19.9         5234       Season Disk (D)\$14.9         0396       Super Bowl Sunday (D) \$19.9         5234       Season Disk (D)\$14.9         0375       Computer Title Bout (D) \$19.9         8060       Tournament Golf (D)\$14.9         0860       Tournament Golf (D)\$14.9         5986       Where is Carmen Sandiego (D\$21.9         2905       Karateka (D)\$19.9         5170       Lode Runner (D)\$19.9         5170       Lode Runner (D)\$19.9         5038       Champ Lode Runner (D) \$19.9	
Accolade         6022       Ace of Aces (D)       \$17.9         6024       Deceptor (D)       \$17.9         5958       Dam Busters (D)       \$17.9         5954       Fight Night (D)       \$17.9         5950       Hardball (D)       \$17.9         5950       Hardball (D)       \$17.9         5950       Hardball (D)       \$17.9         5951       Law of the West (D)       \$17.9         5956       PSI 15 Trading Co. (D)       \$17.9         Avalon Hill       \$140       Black Thunder (D)       \$14.9         5140       Black Thunder (D)       \$14.9         0396       Super Bowl Sunday (D)       \$19.9         5234       Season Disk (D)       \$14.9         0396       Super Bowl Sunday (D)       \$19.9         5767       The Masters (D)       \$14.9         0375       Computer Title Bout (D)       \$19.9         3757       Computer Title Bout (D)       \$19.9         Broderbund       \$19.5       \$19.5         5986       Where is Carmen Sandiego (D	Э
6022       Ace of Aces (D)       \$17.9         6024       Deceptor (D)       \$17.9         5958       Dam Busters (D)       \$17.9         5958       Dam Busters (D)       \$17.9         5954       Fight Night (D)       \$17.9         5950       Hardball (D)       \$17.9         5950       Hardball (D)       \$17.9         5951       Law of the West (D)       \$17.9         5952       Law of the West (D)       \$17.9         5954       PSI 15 Trading Co. (D)       \$17.9         Avalon Hill       \$14.9       \$14.9         5140       Black Thunder (D)       \$14.9         0396       Super Bowl Sunday (D)       \$19.9         5234       Season Disk (D)       \$14.9         3576       The Masters (D)       \$14.9         3576       The Masters (D)       \$14.9         3660       Tournament Golf (D)       \$18.9         375       Computer Title Bout (D) \$19.9       \$17.9         Broderbund       \$19.5       \$170       Lode Runner (D)       \$19.5         5986       Where is Carmen Sandiego (D       \$19.9       \$19.9         5070       Lode Runner (D)       \$19.5       \$170	
6024       Deceptor (D)       \$17.9         5958       Dam Busters (D)       \$17.9         5954       Fight Night (D)       \$17.9         5950       Hardball (D)       \$17.9         5950       Hardball (D)       \$17.9         5951       Law of the West (D)       \$17.9         5952       Law of the West (D)       \$17.9         5954       PSI 15 Trading Co. (D)       \$17.9         Avalon Hill       \$14.9       \$14.9         5140       Black Thunder (D)       \$14.9         0396       Super Bowl Sunday (D)       \$19.9         5234       Season Disk (D)       \$14.9         3576       The Masters (D)       \$14.9         3574       Pebble Beach (D)       \$14.9         3660       Tournament Golf (D)       \$18.9         2375       Computer Title Bout (D)       \$19.9         Broderbund       \$19.9       \$17.0         5986       Where is Carmen Sandiego (D       \$14.9         2903       Lode Runner (D)       \$19.9         5170       Lode Runner's Rescue (D)       \$19.9         5170       Lode Runner's Rescue (D)       \$14.9         3027       Conan (D)       \$9.9	
5958       Dam Busters (D)       \$17.9         5954       Fight Night (D)       \$17.9         5950       Hardball (D)       \$17.9         5950       Hardball (D)       \$17.9         5952       Law of the West (D)       \$17.9         5956       PSI 15 Trading Co. (D)       \$17.9         Avalon Hill       \$140       Black Thunder (D)       \$14.9         5140       Black Thunder (D)       \$14.9         5234       Season Disk (D)       \$12.9         5276       The Masters (D)       \$14.9         5776       The Masters (D)       \$14.9         5786       Tournament Golf (D)       \$14.9         3576       The Masters (D)       \$14.9         3577       Computer Title Bout (D) \$19.9       \$14.9         3660       Tournament Golf (D)       \$19.9         375       Computer Title Bout (D) \$19.9       \$17.9         Broderbund       \$19.9       \$17.9         5905       Karateka (D)       \$19.9         2905       Karateka (D)       \$19.9         5170       Lode Runner 'S Rescue (D)       \$19.9         5170       Lode Runner's Rescue (D)       \$19.9         3025       Bruc	5
5954       Fight Night (D)       \$17.9         5950       Hardball (D)       \$17.9         5952       Law of the West (D)       \$17.9         5954       PSI 15 Trading Co. (D)       \$17.9         Avalon Hill       \$140       Black Thunder (D)       \$14.9         5956       PSI 15 Trading Co. (D)       \$17.9         Avalon Hill       \$140       Black Thunder (D)       \$14.9         5936       Super Bowl Sunday (D)       \$19.9         5234       Season Disk (D)       \$14.9         5234       Season Disk (D)       \$14.9         3576       The Masters (D)       \$14.9         3576       The Masters (D)       \$14.9         3577       Computer Title Bout (D)       \$19.9         375       Computer Title Bout (D)       \$19.9         Broderbund       \$19.9       \$17.0         5986       Where is Carmen Sandiego (D)       \$19.9         2905       Karateka (D)       \$19.9         2903       Lode Runner (D)       \$19.9         5170       Lode Runner (D)       \$19.9         3038       Champ Lode Runner (D)       \$21.9         3025       Bruce Lee (D)       \$14.9	5
5950       Hardball (D)       \$17.9         5952       Law of the West (D)       \$17.9         5956       PSI 15 Trading Co. (D)       \$17.9         Avalon Hill       \$140       Black Thunder (D)       \$14.9         0396       Super Bowl Sunday (D)       \$19.9         5234       Season Disk (D)       \$12.9         3576       The Masters (D)       \$14.9         3574       Pebble Beach (D)       \$14.9         3575       Computer Title Bout (D)       \$19.9         375       Computer Title Bout (D)       \$19.9         375       Computer Title Bout (D)       \$19.9         376       Karateka (D)       \$19.9         377       Lode Runner (D)       \$19.9         3038       Champ Lode Runner (D)       \$19.9         5170       Lode Runner's Rescue (D)       \$19.9         5170       Lode Runner (D)       \$19.9         3038       Champ Lode Runner (D)       \$21.9         3025       Bruce Lee (D)       \$14.9         3027       Conan (D)       \$9.9         5218       The Goonies (D)       \$17.9         6026       Never Ending Story (D)       \$17.9         5220       Zorr	5
5952       Law of the West (D) \$17.9         5956       PSI 15 Trading Co. (D) \$17.9         Avalon Hill         5140       Black Thunder (D) \$14.9         0396       Super Bowl Sunday (D) \$14.9         5234       Season Disk (D) \$14.9         5234       Season Disk (D) \$14.9         5576       The Masters (D) \$14.9         3576       The Masters (D) \$14.9         3574       Pebble Beach (D) \$14.9         3575       Computer Title Bout (D) \$19.9         Broderbund       5986         5986       Where is Carmen Sandiego (D \$21.9         2905       Karateka (D) \$19.9         2905       Karateka (D) \$19.9         5170       Lode Runner (D) \$19.9         5170       Lode Runner 's Rescue (D) \$19.9         3038       Champ Lode Runner (D) \$21.9         3025       Bruce Lee (D) \$14.9         3027       Conan (D) \$9.9         5218       The Goonies (D) \$14.9         6026       Never Ending Story (D) \$17.9         6028       Mind Pursuit (D) \$17.9         5200       Zorro (D) \$14.9         5176       Carriers at War (D) \$29.9	
5956       PSI 15 Trading Co. (D) \$17.9         Avalon Hill         5140       Black Thunder (D) \$14.9         0396       Super Bowl Sunday (D) . \$19.9         5234       Season Disk (D) \$14.9         3576       The Masters (D) \$14.9         3576       The Masters (D) \$14.9         3574       Pebble Beach (D) \$14.9         3575       Computer Solution (D) \$19.9         Broderbund       \$100         5986       Where is Carmen Sandiego (D	
Avalon Hill         5140       Black Thunder (D)\$14.9         0396       Super Bowl Sunday (D)       \$19.9         5234       Season Disk (D)       \$12.9         3576       The Masters (D)       \$14.9         3574       Pebble Beach (D)       \$14.9         3574       Pebble Beach (D)       \$14.9         3574       Pebble Beach (D)       \$14.9         3575       Computer Title Bout (D)       \$19.9         2375       Computer Title Bout (D)       \$19.9         Broderbund       \$986       Where is Carmen Sandiego (D         59705       Karateka (D)       \$19.9         29055       Karateka (D)       \$19.9         5170       Lode Runner (D)       \$19.9         5170       Lode Runner's Rescue (D)       \$19.9         5170       Lode Runner (D)       \$19.9         3038       Champ Lode Runner (D)       \$21.9         3025       Bruce Lee (D)       \$14.9         3027       Conan (D)       \$9.9         5218       The Goonies (D)       \$14.9         6026       Never Ending Story (D)       \$17.9         6028       Mind Pursuit (D)       \$17.9         5200	
5140       Black Thunder (D)\$14.9         0396       Super Bowl Sunday (D).\$19.9         5234       Season Disk (D)\$14.9         3576       The Masters (D)\$14.9         3576       The Masters (D)\$14.9         3577       Pebble Beach (D)\$14.9         3578       Pebble Beach (D)\$14.9         3574       Pebble Beach (D)\$14.9         3575       Computer Title Bout (D) \$19.9         Broderbund       S         5986       Where is Carmen Sandiego (D	
0396       Super Bowl Sunday (D) . \$19.9         5234       Season Disk (D) \$14.9         3576       The Masters (D) \$14.9         3576       The Masters (D) \$14.9         3577       Pebble Beach (D) \$14.9         3574       Pebble Beach (D) \$14.9         3575       Computer Title Bout (D) \$19.9         Broderbund       5986         5986       Where is Carmen Sandiego (D	5
5234       Season Disk (D)       \$12.9         3576       The Masters (D)       \$14.9         3574       Pebble Beach (D)       \$14.9         3575       Computer Title Bout (D) \$19.9       \$19.9         375       Computer Title Bout (D) \$19.9       \$19.9         5986       Where is Carmen Sandiego (D       \$21.9         2905       Karateka (D)       \$19.9         2903       Lode Runner (D)       \$19.9         5170       Lode Runner's Rescue (D)       \$19.9         5170       Lode Runner's Rescue (D)       \$19.9         3038       Champ Lode Runner (D) \$21.9       \$14.9         3025       Bruce Lee (D)       \$14.9         3027       Conan (D)       \$9.5         5218       The Goonies (D)       \$14.9         6026       Never Ending Story (D)       \$17.9         5220       Zorro (D)       \$14.9         5176       Carriers at War (D)       \$29.5	
3576       The Masters (D)\$14.9         3574       Pebble Beach (D)\$14.9         3574       Pebble Beach (D)\$14.9         360       Tournament Golf (D)\$18.9         2375       Computer Title Bout (D) \$19.9         Broderbund       5986         5986       Where is Carmen Sandiego (D	5
3574       Pebble Beach (D)\$14.9         0860       Tournament Golf (D)\$18.9         2375       Computer Title Bout (D) \$19.9         Broderbund       5986         5986       Where is Carmen Sandiego (D	
0860       Tournament Golf (D)\$18.5         2375       Computer Title Bout (D) \$19.9         Broderbund       5986         5986       Where is Carmen Sandiego (D	5
Broderbund           5986         Where is Carmen Sandiego (D           2905         Karateka (D)         \$19.9           2903         Lode Runner (D)         \$19.9           5170         Lode Runner's Rescue (D)         \$19.9           3038         Champ Lode Runner (D)         \$21.9           3038         Champ Lode Runner (D)         \$21.9           3025         Bruce Lee (D)         \$14.9           3027         Conan (D)         \$9.9           5218         The Goonies (D)         \$14.9           6026         Never Ending Story (D)         \$17.9           5220         Zorro (D)         \$14.9           5120         Zorro (D)         \$14.9           5120         Zorro (D)         \$14.9           5120         Zorro (D)         \$14.9           5126         Flectronic Arts         \$17.9	95
5986       Where is Carmen Sandiego (D         2905       Karateka (D)       \$19.9         2903       Lode Runner (D)       \$19.9         5170       Lode Runner's Rescue (D)       \$19.9         3038       Champ Lode Runner (D) \$21.9       \$19.9         3038       Champ Lode Runner (D) \$21.9       \$14.9         3025       Bruce Lee (D)       \$14.9         3027       Conan (D)       \$9.9         5218       The Goonies (D)       \$14.9         6026       Never Ending Story (D)       \$17.9         6028       Mind Pursuit (D)       \$17.9         5220       Zorro (D)       \$14.9         5176       Carriers at War (D)       \$29.9	5
\$21.5         2905       Karateka (D)       \$19.5         2903       Lode Runner (D)       \$19.5         5170       Lode Runner's Rescue (D)       \$19.5         3038       Champ Lode Runner (D)       \$21.5         Datasoft       3025       Bruce Lee (D)       \$14.5         3027       Conan (D)       \$9.5       \$218       The Goonies (D)       \$14.5         6026       Never Ending Story (D)       \$17.5       \$220       Zorro (D)       \$14.5         5120       Zorro (D)       \$14.5       \$14.5       \$17.5         5218       The Goonies (D)       \$17.5       \$220       \$14.5         6026       Never Ending Story (D)       \$17.5       \$14.5         5120       Zorro (D)       \$14.5       \$14.5         5176       Carriers at War (D)       \$29.5	
2903       Lode Runner (D) \$19.5         5170       Lode Runner's Rescue (D)	
2903       Lode Runner (D) \$19.5         5170       Lode Runner's Rescue (D)	5
5170         Lode Runner's Rescue (D)           3038         Champ Lode Runner (D) \$21.9 <b>Datasoft</b> 3025           3025         Bruce Lee (D)         \$14.9           3027         Conan (D)         \$9.9           5218         The Goonies (D)         \$14.9           6026         Never Ending Story (D)         \$17.9           5220         Zorro (D)         \$14.9 <b>Electronic Arts</b> \$17.6         Carriers at War (D)	5
\$19.9         3038       Champ Lode Runner (D) \$21.9         Datasoft         3025       Bruce Lee (D)	5
3038       Champ Lode Runner (D) \$21.5         Datasoft       3025         3025       Bruce Lee (D)\$14.5         3027       Conan (D)\$9.5         5218       The Goonies (D)\$14.5         6026       Never Ending Story (D) .\$17.5         6028       Mind Pursuit (D)\$17.5         5220       Zorro (D)\$14.5 <b>Electronic Arts</b> 5176       Carriers at War (D)\$29.5	5
Datasoft           3025         Bruce Lee (D)\$14.9           3027         Conan (D)\$9.9           5218         The Goonies (D)\$14.9           6026         Never Ending Story (D) .\$17.9           6028         Mind Pursuit (D)\$14.9           5220         Zorro (D)\$14.9           Electronic Arts         \$17.6           5176         Carriers at War (D)\$29.9	5
3025         Bruce Lee (D)\$14.5           3027         Conan (D)\$9.5           5218         The Goonies (D)\$14.5           6026         Never Ending Story (D) .\$17.5           6028         Mind Pursuit (D)\$17.5           5220         Zorro (D)\$14.5           5176         Carriers at War (D)\$29.5	
3027         Conan (D)         \$9.9           5218         The Goonies (D)         \$14.9           6026         Never Ending Story (D)         \$17.9           6028         Mind Pursuit (D)         \$17.9           5220         Zorro (D)         \$14.9           Electronic Arts         \$176         Carriers at War (D)	5
5218         The Goonies (D)\$14.5           6026         Never Ending Story (D).\$17.5           6028         Mind Pursuit (D)\$17.5           5220         Zorro (D)\$14.5           Electronic Arts         5176           5176         Carriers at War (D)\$29.5	5
6026         Never Ending Story (D) . \$17.9           6028         Mind Pursuit (D) \$17.9           5220         Zorro (D) \$14.9           Electronic Arts         5176           5176         Carriers at War (D) \$29.9	
6028         Mind Pursuit (D)\$17.5           5220         Zorro (D)\$14.5           Electronic Arts           5176         Carriers at War (D)\$29.5	
Electronic Arts 5176 Carriers at War (D)\$29.5	25
5176 Carriers at War (D) \$29.9	95
0000 D 101	25
3830 Dr. J & Larry Bird (D) \$12.9	95
5180 Heart of Africa (D) \$12.9	95
6038 Lords of Conquest (D) \$22.9	95
3601 Super Boulderdash (D) . \$12.9	95
5192 Pinball Construction (D) \$12.9	25
5178 Reach For Stars 2 (D) \$26.9	
3840 7 Cities of Gold (D) \$12.9	95
5192 Pinball Construction (D) \$12.9	

Epyx 0360 Jet Combat (D) .....\$18.95 1556 Movie Monster (D) ..... \$20.95 6065 Super Cycle (D).....\$20.95 Summer Games 2 (D) ... \$20.95 0382 5210 World Karate Champ (D) \$18.95 0365 W.G. Baseball (D) ..... \$18.95

#### Mindscape

3702	Bop'N Wrestle (D)\$19.95
5118	The Halley Project (D) \$19.95
5120	Indiana Jones (D)\$29.95
3690	Infiltrator (D)\$19.95
5916	Lords of Midnight (D)\$9.95
5912	Luscher Profile (D)\$19.95

#### **Strategic Simulation Inc.**

1561	Battle of Antietam (D)\$27.95
5156	Colonial Conquest (D) \$22.95
3021	Computer Baseball (D) \$22.95
6002	Gettysburg (D) \$32.95
1565	Mech Brigade (D) \$32.95
6036	Nam (D)\$22.95

#### Educational

#### **American Educational Computer**

2521	AEC Spelling (D) \$19.95
2499	Biology Facts (D)\$9.95
2496	French Vocabulary (D) \$9.95
2495	Spanish Vocabulary (D) \$9.95
2493	Grammar Word Use (D) \$9.95
3747	Learn to Read (D)\$19.95
3745	Phonics (D)\$19.95
2519	U.S. Geography (D)\$9.95
2520	U.S. Goverment (D) \$9.95
2498	U.S. History (D) \$9.95
Desig	inware
5100	Algebra 1 (D)\$12.95
2518	Body Transparent (D) \$22.95
2517	European Nations (D) \$17.95
0824	Grammar Examiner (D) \$22.95
0980	Mission Algebra (D) \$22.95
5102	Remember (D)\$34.95

Spelling/Reading Primer (D) 5105 .....\$12,95

0832 States & Traits (D).....\$22.95

#### DLM

3806 Alien Addition (D) ..... \$14.95 Alligator Mix (D) .....\$14.95 3808 3800 Alphabet Circus (D) .... \$14.95 Call 8 to 8 C.S.T.-M-F 312-382-5244

#### Spinnaker

5300	Alphabet Zoo (C)	\$4.95
5090	Delta Drawing (C)	
5301	Facemaker (C)	
5303	Kindercomp (C)	\$4.95
3077	Number Tumblers (C)	\$4.95
3078	Sea Spellers (C)	\$4.95
3076	Up & Add 'Em (C)	\$4.95

#### **Fisher Price**

3095	Alpha Build (C)\$4.95
3070	Dance Fantasy (C) \$4.95
3069	Linking Logic (C)\$4.95
3072	Memory Manor (C)\$4.95
3073	Logic Levels (C) \$4.95

#### Weekly Reader

2515	Stickybear ABC (D) \$14.95
5130	Stickybear Math (D)\$14.95
2512	Stickybear Numbers (D) \$14.95
5132	Stickybear Reading (D).\$14.95
2516	Stickybear Shapes (D)\$14.95
5129	Stickybear Typing (D) \$14.95

#### Miscellaneous

#### **Batteries Included**

6060	Home Inventory (D)\$8.95
6062	Address Book (D) \$8.95
6064	Mail List (D)\$8.95
6066	Checkbook (D)\$8.95
6068	Recipes (D) \$8.95
6018	Keys to Typing (D) \$9.95
6020	Cal-Kit (D)\$9.95
1253	PaperClip (D)\$34.95
1254	Consultant (D) \$34.95

#### Software Country

3633	Chessmaster 2000 (D) \$26.95
	Golden Oldies (D)\$17.95

#### **Business**

C128	<b>Software From Tim</b>	eworks
5022	Word Writer (D)	\$59.95
5024	Data Manager 2 (D)	\$39.95
3048	Sylvia Porter (D)	\$39.95
5030	Partner (C)	\$39.95
5026	SwiftCalc/Sideways	

Add \$10.00 for shipping, handling, and insurance. Illinois residents please add 6½ % sales tax. Add 20.00 for CANADA, PUERTO RICO, HAWAII, ALASKA, APO-FPO orders. All orders must be in U.S. Dollars. WE DO NOT EXPORT TO OTHER COUNTRIES EXCEPT CANADA. Enclose Cashier Check, Money Order or Personal Check. Allow 14 days for delivery, 2 to 7 days for phone orders, 1 day express mail. Prices & Availability subject to change without notice. C.O.D. on phone orders only VISA - MASTER CARD - C.O.D.



We Love Our Customers 22292 N. Pepper Rd., Barrington, Illinois 60010 312/382-5244 to order


# **Famous Comstar National Brand** Printer Sale **Includes Commodore**

Near Letter Quality

Interface Near Letter Quality

**Best Value in the USA** 

• 100 CPS draft/20CPS near-letter quality • Dot Addressable Graphics • Adjustable Tractor and Friction Feed • Automatic Paper Loading • Right and Left Margin settings • Pica, Elite, Condensed, Italics • Superscript • Subscript • Underline, Bold print, Double Strike • Superb NEAR LETTER QUALITY



#### Fantastic Graphics

The Comstar 1000 is one of the best values in the United States today. Print your letters, documents, programs, pictures, and more at a blazing 100 Characters Per Second or 20 cps in the Near Letter quality mode. ( Looks just like it came from a typewriter. ) Plus, choose your printing mode (NLQ, Draft) from your wordprocessor or by simply pushing the controls on the front panel. Fantastic Quality at a Fantastic Price.List \$349.00 SALE\$179.95.

**Print Method** Serial impact dot matrix (9 pin) **Print Speed** 

Draft- 100 CPS NLQ- 20 CPS

**Character Sets** 

96 ASCII Characters, Marker, Symbols (includes italic font)

Ribbon (Life exp.) Black: cassette (2.5 million characters) Dimensions 15.4 (W) x 10.9 (D) x 4.7 (H) Inch Weight Approx. 10 lbs **Character Spacing** Fixed

#### **Line Spacing**

1/6, 1/8, 7/72, and 1/216 Inch **Paper Feed** Adjustable tractor and friction feed **Paper feeding Direction Bi-directional** Copies 2 plus original

#### Supply is Limited so Buy Today

Add \$10.00 for shipping, handling and insurance. Illinois residents please add 6% tax. Add \$20.00 for CANADA, PUERTO RICO, HAWAII, ALASKA, APO-FPO orders. Canadian orders must be in U.S. dollars. WE DO NOT EXPORT TO OTHER COUNTRIES, EXCEPT CANADA Enclose Cashiers Check, Money Order or Personal Check, Allow 14 days for delivery, 2 to 7 days for phone orders, 1 day express mail! VISA - MASTER CARD - C.O.D.



312/382-5244 to order

No C.O.D. to Canada, APO-FPO

In putting the FSD-1 through its paces, I daisychained the drive with a 1571 and my Commodore 128. The drive operated perfectly. Since most of the 128's software is still on singlesided disks and will probably continue to be for the foreseeable future, 128 owners should seriously consider the FSD-1 as an inexpensive alternative to the 1571, especially as a second disk drive.

Frankly, I have yet to find fault with the drive. It works well with Epyx's Fast Load cartridge and Access's Mach 128 cartridge. The drive runs smoothly, efficiently, and without heat buildup. It runs everything that the 1541 will, and easily daisychains with other drives. The FSD-1 is one of the best of the new hardware offerings to come out for use with the 64 and the 128. Considering all of its features and the price, I highly recommend the FSD-1 to 64 and 128 users.

-Scott Thomas

Emerald Components International Dept. DD414 540 Willamette St. Eugene, OR 97401 \$139

#### GATO

The message from SUBCOM crackles over the radio: "Pilot down! Must rescue. Coordinates 5100, 2100! Repeat: Must rescue!"

You issue the command: "All ahead flank speed," and turn to a bearing to take you to the given coordinates.


As commander of a GATO-class World War II submarine, you have the responsibility of rescuing the downed pilot. You have 150,000 pounds of fuel, a chart of the area, radar, and 24 torpedoes. But your most effective weapon is surprise.

As a precaution, you elect to submerge as you approach the area. You raise the periscope for a quick scan of the area.

It's a trap! The enemy, not SUB-COM, has summoned you here and you're surrounded by warships. Even as you fire your first fish, their first salvo destroys your radio room....

Spectrum Holobyte's *GATO* for the Commodore 64 is more of a game than a realistic simulation. The emphasis is on *fun*. It's the arcade come home, and time spent letting loose a few torpedoes can let loose some steam as well.

In *GATO*, you are the commander. Missions are assigned by a direct radio transmission from SUBCOM (SUBmarine COMmander). You must carry out the missions while avoiding enemy attack. This involves keeping track of depth, speed, heading, diesel and bat-



tery power, oxygen consumption, and enemy movements. The opposition is both smart and aggressive. If—or *when*—your sub is detected, enemy forces will attempt to destroy it.

You control the sub via one- or two-stroke keyboard commands—no joystick is required. Six screens are provided to help you command your vessel.

The Control screen contains the control panel and periscope view. From this you control speed, depth, heading, periscope, power use (diesel/battery), and torpedoes. You also monitor oxygen level and enemy range.

Navigational aids include a chart of the sub's patrol area and a simulated radar display. The chart diagrams an aerial view of the waters. The radar screen is much like an actual one, tracking enemy ships and noting island locations relative to your sub.

In any encounter with the enemy, you're likely to sustain some damage. A Damage Report screen indicates what areas of the sub have been affected. This is done either by list or by filling in sections on a cut-away view of the sub.

The Ship's Log displays the sub's name, the number of missions completed, the number of enemy ships sunk, and the total tonnage sunk. This log is automatic, so that information from each play session is added to that of the previous session. The log can be erased and a new one started if desired.

The Parameters screen allows you to switch levels of difficulty (1–5) and to change the submarine's coordinates.

The manual is detailed and extremely well written, providing play instructions as well as a history of submarines. In addition, there is a removable easy-to-use reference card which saves flipping through the manual during play. Because of the manual, as well as the simplified nature of the simulation, *GATO* is easy to play. Not easy to win, just easy to play.

GATO's lesser sophistication means it has some limitations. There are only four directions in which you can look, either with the raised periscope or from the bridge. There is no indicator of sea-bottom contours or the depth of the water you're in. Although

the more dramatic sounds of submarine operation are built into the program, there is no background engine noise. No sound is provided for running aground either. The graphics for the ships and islands are somewhat crude. The ships look like something made out of blocks rather than finely-defined images. The islands, also artistically unspectacular, all look alike.

On the plus side, however, are several features. The radio messages are excellent. There's a realistic "fuzzy" sound built into the transmission that makes you halfway expect to hear "Tokyo Rose." The "aauuugha" of the diving horn and the "ping" of the enemy sonar are reminiscent of late night submarine movies. The explosions are done so well you can almost feel them. The sub responses are most appropriate—quick at high speeds, sluggish at low. Uncharted sandbars and dud torpedoes are thrown in just to make things more difficult—and realistic.

The final plus is how easy it is to learn. One evening at the controls and you're well into the challenge of matching your wits against those of the enemy's navy. Still, you must remember, World War II wasn't won—or lost—in a day. It took many battles—and the challenge of many battles is what awaits you in *GATO*.


-David and Robin Minnick

Spectrum Holobyte 1050 Walnut, Suite 325 Boulder, CO 80302 \$29.95

#### Phantasie II

A few years ago, there were few exceptionally good computer games. While this was unpleasant for the hobbyist who wanted more high-quality entertainment packages, it insured that the well-done games would be played and replayed until they were mastered.

Things are different now. It seems safe to say that there are more computer games than most people can possibly find time to play, and many of them are good. What separates the games that



are replayed from those that are not is addictiveness.

Addictiveness, in games at least, is a personal thing. What addicts one person does not addict another. But we all know what it means—sitting up until all hours of the night, trying one more time to beat your high score, or to finally defeat the computer, or to complete the long, arduous quest, or to master the intricacies of a coordinated attack. It means waking up in the morning with a sudden inspiration about what to do next, and sitting at the computer for hours at a time working at the game instead of doing the word processing you ought to be doing. It happens, and not always when you would expect it.

When I first examined SSI's *Phantasie*, the forerunner of the Commodore 64 game reviewed here, I was largely unimpressed. The graphics were functional but hardly dazzling, disk access (on my 64) was frequent and annoying, and game play was predictable. I persisted for a while, but my old standards drew me away. When the sequel, *Phantasie II*, came along, I expected more of the same, but, I thought, perhaps there were enough changes to make it more appealing.

I don't know if there are any significant changes from the first game, but there has been a big one in my reaction. I am addicted to Phantasie II. I'm not quite sure why, since graphically it's about the same as the original, and game play is virtually identical. But I am, nonetheless. I don't even particularly like fantasy adventure games that demand killing monsters and getting treasure (which this game certainly does). Nor do I like waiting for my Commodore disk drive to reveal another part of Phantasie II's world to me. But I do like this game. Too much, maybe, for my own good and that of my family.

For a game to be addictive, it must possess several qualities. First, it must present a purpose. High score is one purpose, and most pure arcade games provide this. Winning the game is another, and this purpose is provided by all sports games, games with a time limit, and strategy games like chess and war games. Adventure games, however, depend on fulfilling the quest, the third type of purpose.

ł

Equally important, though, is the ability to achieve the game's purpose. A game that's nearly impossible to crack will fail to addict all but the most dedicated gamer. An addictive game will allow the player to progress. Maybe the computer opponent is too tough at first, but if you can come close after a handful of games, you'll continue to try.

In *Phantasie II*, the quest is unknown (except through hints provided in the documentation) until the player

#### Answer: 1040ST

#### Question: Which computer is the first in the world to give you 1 Megabyte of power for under \$1,000?

The 1040ST is a major breakthrough in personal computers. Indeed, it's the world's first computer with an original list price that represents less than \$1 per kilobyte.

To give you an idea of what an extraordinary accomplishment that is, let's look at the price-per-kilobyte figures for some well-known competitors.

The Macintosh,<sup>™</sup> for example, comes in at over \$4 per kilobyte, the Amiga<sup>™</sup> is over \$5 per kilo-

byte and the PC AT<sup>™</sup> is a whopping \$9. In contrast, the 1040ST comes in at an incredible 98 cents per kilobyte and a total price of just \$999<sup>95</sup> for the complete system: CPU, disk drive and high-resolution monochrome monitor.

ATARI and 1040ST are trademarks of Atari Corp. Amiga is a trademark of Commodore-Amiga, Inc. AT is a trademark of International Business Machines, Inc. Macintosh is a trademark licensed to Apple Computer, Inc. 9 1986 Atari Corp.



makes some progress. What keeps the player going, though, is the promise of progress. A party of adventurers begins in a town, then leaves town for wilderness. There they encounter monsters of various shapes, sizes, and fighting abilities. In most cases they will fight to the death. Some beginning adventurers will die, but some will survive to return to the town and receive training, new spells, new weapons, and other forms of aid. Many games fail in one essential way: Progressing, and staying alive, is nearly impossible. In Phantasie II, though, as long as the player is content with adventuring for a short while, then returning to town, the game is relatively easy. Even beginning adventurers can survive long enough to improve.

And improvement is fairly rapid. Before long, if you do things competently, your party will be at the eighth level or above, and you can start doing some strong adventuring. Three levels of the Netherworld, and several beasts that serve Pluto and have special powers, await an advanced party. Other intriguing elements include the granting of divine spells—their uses unknown to party members. And an amulet that teaches the party about beast runes, but not how to use them. And lots of other things.

The quest itself, as in most of these games, is almost secondary. Getting there is definitely more than half the fun, and the game requires that you keep your wits about you. But it's primarily a fighting game, and a good one at that. The monsters are many (annoyingly so at times), and some are deadly enough to strike fear into the player. The world is large enough to take hours to get through, and the magic spells are potent enough to make nonfighters consider investing in them. I wish there was more interaction and less emphasis on killing monsters and getting treasure, but the game pretends to be nothing else. If you like hack-and-slash fantasy adventuring, Phantasie II should serve you well.

One hint, and only one. Listen to the crazy gnome that runs around the first dungeon. He's a bit machinelike. And the princess is a bit unpredictable. And...sorry—my addiction, you know. —Neil Randall

Strategic Simulations 1046 N. Rengstorff Ave. Mountain View, CA 94043 \$39.95



#### The Keeper

I've always dreamed of turning on my Commodore 64 and having the DOS Wedge ready at my command, or maybe a machine language monitor, or even a word processor, utility, or game. I've wanted to show off my own programs by having them placed on a cartridge so they can start up immediately. Now I can. Thanks to the Keeper from Marvco Electronics, I can store just about anything I want in the cartridge.

The Keeper cartridge is a very exciting and practical device with three important capabilities: It adds 8K of nonvolatile RAM memory to your computer (a 16K version is also being developed); it can be programmed, and it offers autostart capability; and it has switch-selectable options that include RAM/OUT/ROM modes.

What will the Keeper do, and how can these capabilities be put to practical use? In my experience, I've found that it does more than its enclosed literature and advertisements suggest. The cartridge takes up the space at the top of BASIC memory-from 32768-40959 (\$8000-\$9FFF)—as do most cartridges, and will not interfere with BASIC programs. A slide switch on the Keeper allows it to be totally switched out from the computer's view, and helps save wear and tear on the expansion port. The slide switch can also select the RAM or ROM modes. In RAM mode position, the Keeper's memory can easily be changed, and is treated like typical random access computer memory. In the ROM position, the Keeper's memory is read-only, and can't be changed even if you turn the computer off. The Keeper's secret is that it contains a battery that preserves its memory after you turn off the computer.

The Keeper comes with an easy-touse menu-driven program that's written in BASIC. This program guides you through the operation of the Keeper and controls the storing of program information to cartridge. There is also a special KEEP command which may be used to store programs in Keeper's memory in lieu of using the menu program. This command allows the Keeper cartridge to perform like an instant disk drive.

One of the most interesting capabilities of this cartridge is its autostart ability. With it, any program stored in the Keeper will run when the computer is powered up. I've used the Keeper to store many programs, including the DOS Wedge, a machine language monitor, *SpeedScript*, various utilities, and my own programs.

In a search of similar hardware on the market, I noticed a couple of EPROM (Erasable Programmable Read Only Memory) systems—but these lack the flexibility and convenience of the Keeper. For an equivalent EPROM system you'd need an EPROM chip, an EPROM programmer, an EPROM eraser, and a housing cartridge to plug the chip into the computer. The combined cost of these items would be much greater than the cost of the selfcontained Keeper. If you like the idea of an autostart cartridge that you can program yourself and that has the features described here, you'll like the Keeper. —Marvin Green

#### Marvco Electronics 15702 S. Neibur Rd. Oregon City, OR 97045 \$39.95 (plus \$3 shipping and handling)

COMPUTE!'s Gazette is looking for utilities, games, applications educational programs, and tutorial articles. If you've created a program that you think other readers might enjoy or find useful, send it, on tape or disk to:

#### Submissions Reviewer COMPUTE! Publications P.O. Box 5406 Greensboro, NC 27403

Please enclose an SASE if you wish to have the materials returned. Articles are reviewed within four weeks of submission.

COMPUTE!'s GAZETTE TOLL FREE Subscription Order Line 1-800-247-5470 In IA 1-800-532-1272

#### Answer: 1040ST™ Question: Which computer was specially designed for people who hate to wait?

Let's face it, any time you spend waiting on a computer is time wasted. That's why Atari<sup>®</sup> built the 1040ST with a sizzling clock speed of 8 MHz.

And with 1024K bytes of Random Access Memory, the ST<sup>™</sup> gives you an incredible combination of power and speed. (The PC AT,<sup>™</sup> for example, has 512K of memory.)

So you'll spend time working on your ST, instead of waiting on it.

In addition, the 1040ST costs an amazingly low \$999<sup>95</sup>, which makes it the first computer in the world to deliver 1 Megabyte of memory for under \$1,000. (The PC AT costs about \$4,500.)

So if you haven't checked out the ST yet, what are you waiting for? ATABI, ST, and 1040ST are trademarks of Atari Corp.

AT is a trademark of International Business Machines, Inc. 9 1986 Atari Corp.


# Still Searching?

We offer an integrated family of software products that allow you to search the Bible as never before.

With "THE WORD Processor" software (which includes the complete text of the KJV or NIV Bible) you can create indexes on key words, phrases, even concepts, as well as search, display or print, for just \$199.95. Greek and Hebrew Transliterator products which include Strong's Concordance are also available. Or choose from a host of other exciting Biblical software products available in varying price ranges.

So if you're still searching, give us a call. We're anxious to show you how your PC can help you access your Bible as never before.

Include \$3.00 for postage and handling. For Apple, IBM PC, Commodore 64, TRS80, Kaypro, CPM 2.2, MS-DOS.



#### **Gemini II Printer**

Star Micronics made a name for itself a few years ago with Commodore 64 owners when it introduced the Gemini 10X printer. The 10X, based on price and performance, went on to become one of the most popular printer choices for Commodore owners.

At the recent Summer Consumer Electronics Show, Star Micronics premiered the Gemini II, a Commodorespecific dot-matrix printer that combines the most popular features of the earlier model with many ease-ofuse features found on more expensive business printers. With this new addition to its product line, Star has mirrored the industry's move toward producing both hardware and software that can be operated easily by new computer owners. Of particular note are the Gemini II's paper-handling, switch-selectable modes, and quality and variety of type styles.

As with most other printers that come with cables designed for a specific computer, setup is simple and fast. You just plug one end of the specially designed Commodore serial cable into the printer and the other end into the back of the disk drive. The printer cover and paper holder snap easily into place, and are just as easily removed when you want to change from continuous paper feed to single sheet feed.

You can't really appreciate a printer with a slick, well-designed paper feed system unless you've used a poorly designed one. Even if you plan to use your printer only for printing out program listings or rough copies of correspondence, a reliable tractor feed that won't lose its grip on the paper every third or fourth sheet or get stuck and refuse to feed the paper to the next line is essential. The real challenge comes for the user who needs to switch frequently between continuous form-feed paper and single sheets or stationery. The Gemini II handles this operation admirably. You set up the snap-on paper holder that separates the incoming and outgoing streams of form-feed paper at about a 75-degree angle, rest your piece of paper against it, move the papercontrol lever, and your paper is automatically fed around the platen and into position. Switching back to formfeed operation requires you to move the tractors back into the right position and refeed the paper into the tractors. The process may seem a bit clunky and time-consuming at first-having to keep moving the tractors and paper separator-but it's reliable.

A second area in which the Gemini II excels is mode selection. Not only can you easily switch back and forth between draft mode and NLQ (Near Letter Quality) mode by pressing buttons




This is a sample of text Printed by the Gemini II at 80 cPl.

This is a sample of text Printed by the Gemini II at 96 cPl.

This is a sample of text Printed by the Bemini II at 136 cPl.

This is a sample of text printed by the Gemini II in NLO mode.

on the front panel, but you can also choose among three different pitches (characters per line) within draft mode in the same way: 80 characters per line (pica), 96 cpl (elite), and 136 cpl (condensed). Turning boldface on and off is



accomplished the same way. You simply press a button on the control panel. It's unusual to see a printer for the home market in this price range that offers pushbutton control of functions that are often controlled only through software or by adjusting the DIP switches.

The Gemini II is Commodore 1525-compatible with some extra features so that things like underlining, italics, superscript, and subscript are controllable through software. For the novice who has never worked with printer formatting commands, the accompanying documentation offers clear, thorough instructions on how to work with different type variations.

As far as the noise level and speed of the Gemini II go, they're both about average for a printer in this price range. Though the noise is muffled somewhat by the printer cover, long printing jobs may be a bit disturbing to anyone within earshot. But that's a problem with any impact printer; when a metal object is striking something else with the regularity of a printer, there's bound to be some noise. The Gemini II runs at 120 cps (characters per second) in draft mode and 30 in NLQ mode. That can seem pretty slow sometimes when you have several printing jobs in a row, but it's the norm for printers in this general price range.

A manufacturer's reputation for quality products is extremely important to consider when you're shopping for a printer. Star Micronics has a good name. Should you have technical difficulty in setting up or operating your printer (like disk drive lockup when the printer is on), remember that the Commodore 64 has gone through several ROM changes in its four-year life. Operational problems may be the fault of your computer or disk drive, not the printer itself. Should something come up that you think is a problem with the printer, Star operates a toll-free technical assistance line-(800) 367-3119. -Kathy Yakal

Star Micronics 200 Park Ave., Suite 3510 New York, NY 10166 \$329 (includes Commodore interface)

0

#### Answer: 1040ST™ Question: Which computer builds in multiple features instead of hidden costs?

It seems that a lot of our competitors design stripped down computers, and then charge extra for every feature and upgrade you add.

Atari<sup>®</sup> doesn't do that, because we believe the features and level of performance you want should be built in to begin with.

That's why the 1040ST gives you a full Megabyte of memory. While the competition only gives you the chance to spend big dollars trying to improve their memories.

Another trick they use is to make sure their interfaces don't meet industry standards, so you're locked into their system. In contrast, the ST<sup>™</sup> uses standard interfaces across the board, such as the RS-232C port for serial modem communications and the parallel interface for an industry standard printer.

Of course, the ST's best built-in is the price, which is an incredible \$999<sup>95</sup>!

ATARI, ST, and 1040ST are trademarks of Atari Corp. © 1986 Atari Corp.



#### BACKUP PROTECTED SOFTWARE FAST.

From the team who brought you COPY II PLUS (Apple), Copy II PC (IBM) and COPY II MAC (Macintosh) comes a revolutionary new copy program for the Commodore 64 and 128 computers.

- Copies many protected programs—automatically. (We update Copy II 64/128 regularly to handle new protections; you as a registered owner may update at any time for \$15 plus \$3 s/h.)
- Copies even protected disks in under 2 minutes (single drive).
- Copies even protected disks in under 1 minute (dual drive).
- Maximum of four disk swaps on a single drive.

Includes fast loader, 12-second format.

Requires a Commodore 64 or 128 computer with one or two 1541 or 1571 drives.

Call 503/244-5782, M-F, 8-5 (West Coast time) with your in hand. Or send a check for \$39.95 U.S. plus \$3 s/h, \$8 overseas.

#### \$39.95

Central Point Software, Inc. 9700 S.W. Capitol Hwy. #100 Portland, OR 97219

Central P oftware

Backup utilities also available for the IBM, Apple II, Macintosh and Atari ST. This product is provided for the purpose of enabling you to make archival copies only.

# ESCaping With The Commodore 128

Jim Vaughan

The ESC key makes the Commodore 128 an even more powerful machine. With it, 27 new screenediting features can be accessed. This article discusses each of the ESC key sequences and how to use them in your own programs. Two helpful demonstration programs are also included.

The Commodore 128 offers a variety of editing and screen control features which are accessed using the ESC (escape) key, located on the far left of the upper row of gray keys. These features—new to Commodore machines—make Commodore's popular full-screen editing even better.

Each of the 27 features is accessed by first pressing the ESC key, releasing it, and then pressing another key-either a letter from A through Z or the @ (at) symbol. Unlike control characters such as CONTROL-9 ({RVS}) where you hold down one key (CONTROL, Commodore, or SHIFT) while pressing another, you should not hold down the ESC key. You press the ESC key once and then press the other key. The two keystrokes together form an escape sequence. The escape sequence functions can also be used within programs by printing the character code for ESC (CHR\$(27)), followed by the appropriate letter for the sequence you

wish to use. (It's purely coincidental, but there are 27 new editing sequences for ESC, which is CHR\$(27)). The sequences function identically with shifted and unshifted letters—ESC SHIFT-A does the same thing as ESC A—so the same techniques work if SHIFT LOCK or CAPS LOCK is pressed. (The exception is ESC @, since ESC SHIFT-@ does nothing.)

The new set of commands can be broken down into three categories: editing enhancements, screen control enhancements, and miscellaneous.

#### **Editing Enhancements**

The new editing commands allow quicker movement around the screen and easier entry or deletion of part or all of a program line. These sequences are summarized in Table 1.

The first sequence, ESC A, puts you into auto-insert mode. This allows you to enter text or program lines at the current position of the

cursor without writing over the rest of the line. Auto-insert mode is most useful when you need to go to the middle of a program line and add statements. ESC C cancels the insert mode. (The Commodore 128 System Guide that comes with the computer erroneously states that this sequence cancels quote mode.) Once you're finished inserting text, it's advisable to cancel the mode with ESC C, since printing is noticeably slower when the computer's in auto-insert mode. Note that autoinsert mode is different from the other kind of insert mode which appears when you hold down SHIFT and press the INST/DEL key. With ESC A, you don't have to open up the space first; also, auto-insert mode doesn't act like quote mode. Control characters such as RVS ON won't print in reverse video as they do in quote mode or insert mode.

ESC D allows you to delete the program line the cursor is currently on. (To delete just part of a line, see ESC P and ESC Q below.) Be warned, however, that if the program line extends over more than one physical screen line, this will delete the entire logical line—not just the single screen row the cursor is on.

ESC I allows you to insert a blank line at the current cursor position. This sequence will move down one row all text on and below the line containing the cursor. Anything on the bottom row will be scrolled off the screen, and the cursor will remain on the new blank line. If you insert a line in the middle of a multirow program line, the text on the rows following the new line will still be considered part of the program line. Remember to put the cursor on the screen row where you want the new line to be added before you issue this sequence.

ESC J and ESC K allow quick movement on the program line the cursor is on. ESC J moves the cursor to the beginning of the program line, and ESC K moves the cursor to the position just beyond the last nonspace character in the program line. (Again, these commands work with logical program lines, which may consist of more than one physical screen row.) I find these sequences the most useful when editing, since I'm always adding statements onto the end of program lines. Using ESC K saves me from having to hold down the cursorright key and wait until the cursor reaches the end of the line.

ESC O cancels quote mode. Probably every Commodore programmer has tried editing a portion of a program line between quotation marks and ended up with a collection of reversed characters. The operating system treats editing characters like {DOWN} and {RVS} differently when they are typed within quotation marks. Instead of acting immediately, they appear as reverse characters. This is fine if you're trying to create a string to print cursor-right characters, but annoying if you want to use the cursor-right key to move to the end of the string. By using ESC O, you can cancel quote mode to use the normal editing keys without getting the reverse characters. Insert mode (which is almost identical to quote mode) is in effect when you insert spaces with the INST/DEL key. For example, if you insert five spaces, those five character positions behave as if they were within quotes. ESC O cancels this effect as well. It's not documented in the manual, but pressing ESC twice in a row (ESC ESC) is the same as ESC O—a handy shortcut. (ESC O is erroneously defined in the System Guide as cancelling autoinsert mode. The manual has ESC

## Table 1: Editing Enhancements

- ESC A Enable auto-insert mode
- ESC C Cancel auto-insert mode
- ESC D Delete the current logical line
- ESC I Insert a blank line
- ESC J Move to the beginning of the current line
- ESC K Move to the end of the current line
- ESC O Cancel quote mode (ESC ESC also works)
- ESC P Erase from beginning of line to cursor
- ESC Q Erase from cursor to end of line
- ESC @ Erase from cursor to end of screen

# Table 2: Screen Control Enhancements

- ESC B Set bottom right corner of output window
- ESC L Allow scrolling
- ESC M Disable scrolling
- ESC T Set top left corner of output window
- ESC V Scroll screen up one line
- ESC W Scroll screen down one line
- ESC X Switch between 40- and 80-column modes

#### Table 3: Miscellaneous Sequences

- ESC E Set cursor to nonblinking mode
- ESC F Set cursor to flashing mode
- ESC G Turn on (enable) bell tone
- ESC H Turn off (disable) bell tone
- ESC N Return to normal 80-column display
- ESC R Reverse 80-column character and background colors
- ESC S Change 80-column cursor to block
- ESC U Change 80-column cursor to underline
- ESC Y Restore default tab stops
- ESC Z Clear all tab stops

#### C and ESC O functions reversed.)

ESC P will erase everything from the beginning of a program line to the position of the cursor. That means if you put the cursor in the middle of a program line and then press ESC P, the first half of your line, including the line number, will be erased. ESC Q is the complement of ESC P, meaning that it will erase everything from the cursor to the end of the line. Erased positions are filled with spaces; the cursor and remaining text do not move. As before, it's important to remember that these sequences affect logical lines, not just screen rows. If you press ESC P when the cursor is in the middle of the third row of a program line that spans four screen rows, 2-1/2 rows will be erased-not just the row on which the cursor resides.

ESC @ is an enhanced version of ESC Q. Instead of erasing to the end of the current line, it erases everything from the cursor position to the bottom right corner of the current output window. This can be useful when you're loading a program from the directory. Press f3 to list the disk directory, move the cursor to the program you want to load, and type DLOAD (or RUN) to the left of the filename. Now press TAB two or three times, until the cursor is past the name of the program. Finally, type ESC @ to clear the bottom portion of the screen and press RETURN to load the program.

#### Screen Enhancements

The following group of sequences manipulate the entire screen area as opposed to just editing lines. These sequences are summarized in Table 2. It's not really proper to refer to the screen when talking about the 128's display, since all screen operations actually depend on the height and width of the currently defined output window. It's easy to forget this; the output window is most often set to cover the entire screen, but that doesn't have to be the case. The 128's windowing capabilities aren't as powerful as those of a Macintosh or Amiga you have only one window to work with—but they do allow you great flexibility in designing screen displays.

ESC B and ESC T can be used to change the boundaries of the output window. ESC T defines the current cursor position as the top left corner of the window-the home position of the output display, where the cursor will go when the CLR/HOME key is pressed. ESC B defines the current cursor position as the bottom right corner of the window. Just move the cursor to the desired position and use the sequence to set the new boundary. You probably wouldn't use these escape sequences in a program (although you could) because the WINDOW command is more convenient to use.

There are a lot of creative ways to employ windows when you're programming. For example, you may decide you want to look at a disk directory. Just create a window and press f3. Whatever is outside the window will remain unchanged. You could also compare two sections of a program by listing the first part, setting up a window, and listing the second part. (See "Windows on the 128," COMPUTE!'s GAZETTE, April 1986, for more about windows.)

The window isn't cleared when it is resized, but all lines are unlinked (the text in each row is "disconnected" from that in any previous or following rows). The sequences are easy to remember: ESC T for Top and ESC B for Bottom. Pressing CLR/HOME twice in a row (HOME HOME) will reset the window to full screen size.

ESC M and ESC L control how text is handled when there's no more room at the bottom of the window. Normally, all lines of text in the window scroll upwards to add the text to a new line at the bottom of the window (the previous top line is scrolled off the screen). ESC M turns off the scrolling. When scrolling is disabled and the screen is full, the next PRINT statement will cause the text to be displayed at the top of the screen, unless the PRINT statement is followed by a semicolon (;). When you LIST a program or directory which is longer than the current height of the window, printing automatically jumps back to the top of the window after a line is displayed at the bottom. However, things get a bit strange when the PRINT statement ends with a semicolon. Press ESC M; then try the following line:

## FOR I=1 TO 5000: PRINT

CHR\$(INT(RND(1)\*64+32));: NEXT

When the bottom line of the window fills up, the printing will continue in the position at the lower right corner of the screen, with each successive PRINT overwriting the previous character in that position. This mode is useful when you're trying to display some graphics effects that you don't want to scroll off the screen, but you must plan your PRINT statements carefully when scrolling is disabled. Use ESC L to turn the normal scrolling feature back on.

ESC V and ESC W move all lines of text in the window up (ESC V) or down (ESC W) one row, adding a new blank line at the bottom or top of the screen. Any text that is scrolled off the top or bottom of the window will be lost-it's not recovered when the window is scrolled back in the opposite direction. Scrolling down is an interesting effect which could be exploited in an auto-racing game. You'd put the cursor on the top line, print the two edges of the road, scroll it down, and repeat. It would be relatively easy to add a sprite for the automobile, a joystick movement routine, and a routine that subtracts points when the car hits the side of the road (using the COLLISION command).

The 128 provides both 40- and 80-column displays, but only one can be active at any given time. That is, only one display can have a "live" cursor, and all printing will be sent to that display. The ESC X sequence allows you to switch between the two display modes. This sequence is a toggle: Whenever you use ESC X, the display that is currently active becomes inactive and the one which was previously inactive becomes the active display. This sequence doesn't actually turn either video chip on or off-whatever is currently displayed on the screen which becomes inactive will remain intact until the screen becomes active again (or until the reset button or RUN/STOP- RESTORE is pressed). If you are using the same monitor for both displays, you still must switch the monitor to the desired display. The 40/80 DISPLAY key has no effect on ESC X (other than to determine which display will be active after reset or RUN/STOP-RESTORE).

### Miscellaneous Sequences

This last set of sequences is called the miscellaneous group simply because they don't fall into either of the above two groups. These sequences are summarized in Table 3.

The 128 allows you to customize the cursor to your own tastes. Some people find the blinking cursor irritating, so ESC E stops cursor flashing. The cursor remains visible-it's now a nonblinking block. ESC F will make it flash again. Those who use the 80-column screen have an additional choice. ESC U changes the 80-column display's cursor from a character-size block into a character-width underline (the 40-column cursor is unaffected). ESC E and ESC F can still be used to make the underline cursor nonblinking or flashing, respectively. ESC S changes the cursor back to a block.

The 128 has a feature that is common on most other computers and terminals, but which had been missing on the VIC-20 and Commodore 64: a BELL character. Printing CHR\$(7)—or holding down the CONTROL key and pressing Gcauses a bell-like tone if your monitor is equipped with a speaker. This is a handy way to generate an attention-getting sound, but some programs may make excessive use of the feature. Maybe you just find the noise annoying. Whatever your reason for using it, ESC H disables the tone. Use ESC G to turn it back

The background color of the display is normally determined by the value in a video chip register, and the color of each character is normally determined independently by the value in a color memory location corresponding to the character's position on the display. On the 80-column display, this can be reversed. After you issue the ESC R sequence, all characters take what was previously the background color, and the background for each character is determined by the color value in the corresponding color memory position. (The 40-column display is unaffected.) Use ESC N to return the display to normal. ESC R is useful when you have the 80-column output displayed on a monochrome monitor and want dark characters on a light background.

The two final sequences deal with tab stop settings. Whenever you press the TAB key (located next to the ESC key on the upper row of keys) or print the tab character (CHR\$(9)), the cursor moves to the next column for which a tab stop has been set or-if there are no more tab stops-to the right boundary of the output window. This is useful for aligning columns of text and numbers. When the 128 is turned on or reset, it establishes a tab stop every eight spaces. ESC Z erases all tab stops so the cursor always goes to the right margin of the window when you press TAB. You can change the tab stop setting of the column where the cursor currently resides by pressing SHIFT-TAB (or CONTROL-TAB). This is a toggle: If no tab stop has been previously set at the column, one will be set there when you press SHIFT-TAB or CONTROL-TAB. However, if a tab stop was already set for the column, it will be cleared. You can get the same effect within a program by printing CHR\$(24). ESC Y resets the default tab stops (one every eight spaces). Changing tab settings-including using ESC Y and ESC Z-affects only the active display. Each display has its own tab stop table, so it's perfectly possible to have default tab settings for the 80-column display while having tab stops every four spaces, or no tab stops at all, for the 40-column display.

# Using The Sequences From Within A Program

As noted earlier, even though these new ESC sequences are useful for program editing and for onscreen fun, they can also be used within a BASIC or machine language program to achieve the same results. Some of the sequences may not have an obvious effect while the program is running. For example, since the cursor is turned off when a program is running, changing the cursor mode won't have any immediately visible effect except in IN-PUT commands. Program 1 is a short demonstration of how a few of these ESC codes can be used in a BASIC program. Type in the program carefully, since it contains a lot of cursor control codes inside quotation marks. To use these sequences in a machine language program, print the ESC code (\$1B) using the BSOUT routine (\$FFD2); then print the ASCII code for the desired function. For example, the following code would scroll the display up one line:

- LDA #\$1B JSR \$FFD2
- LDA #\$56 JSR \$FFD2

A handy way to use these sequences is to include them in programmable function key definitions. You can use the line

#### KEY 1, CHR\$(27)+"I"

and a blank line of text will be inserted whenever you press f1. If you want to have the editing definitions loaded automatically whenever the computer is turned on or reset, you can write a key definition and make it an autobooting disk file. Program 2 was written for just that purpose. It assigns an editing function to each of the eight function keys and prints a menu at the bottom of the display for easy reference. The output window is then reduced by two lines so that the menu won't be overwritten. To make the progam autobooting, use the "Autoboot Maker" program on the 1571 Test/Demo disk that came with your drive, or use a program like "128 Autoboot" (COMPUTE's GAZETTE, March 1986).

The key definitions included in Program 2 may not be the ones that you wish to use most often, but it's easy to change any of the definitions to ones that suit you. The definitions currently included in Program 2 are as follows:

- f1 Enable auto-insert mode
- f2 Cancel auto-insert mode
- f3 Insert a blank line
- f4 Delete a program line
- f5 Move cursor to start of line
- f6 Move cursor to end of line
- f7 Delete to start of line
- f8 Delete to end of line

Once you start to learn the ESC sequences, you'll find yourself using them more and more frequently.

See program listings on page 117.



(818) 350-5707 VISA & MASTERCARD ACCEPTED SHIPPING & HANDLING ADD ON ABOVE PRICE DEALERS WELCOMED

# **Menu System**

Don J. Reynolds

With this useful program, you can easily create your own disk directory menus with descriptive filenames. Once you've created the custom menu, all it takes is one keypress to load and run a BASIC or machine language program. For the Commodore 64 and Plus/4.

"Menu System" asks a series of questions and then goes to work for you. And it's very easy to use.

You begin by entering information about files on your disk. Menu System then writes a custom directory menu. This menu remembers and executes the proper load extension (,8 or ,8,1), and it remembers the SYS number or the RUN command if needed. If programs are added or removed from the disk at a later date, the customized menu can be loaded back into Menu System to be edited.

# Making A Menu

Menu System is written entirely in BASIC. It works as listed for the Commodore 64. If you have a Plus/4, add lines 1 and 5 and substitute lines 190, 620, and 630 as shown below:

- KE 1 COLOR Ø,7,4:COLOR 4,7,4 RC 5 KEY1,CHR\$(133):KEY2,CHR\$( 137):KEY3,CHR\$(134):KEY4, CHR\$(138):KEY5,CHR\$(135) XB 19Ø S8\$="70 FORZ=ØTOX:B=131 9+Z:POKEB,13:POKE239,Z: NEXT:PRINT"+CHR\$(34)+"
- [HOME]" HB 620 PRINT"SAVE"+CHR\$(34)+"@ Ø:MENU"+CHR\$(34)+",8:SY S65526[HOME]"
- GP 630 FORZ=0T010:POKE1319+Z,1
  3:POKE239,Z+1:NEXT

After typing it in, be sure to save a copy. To use the program, load it and type RUN. The main menu will appear, and you'll see a list of five available functions. To create a new menu, press f1. The editing screen is displayed, with 20 blank program slots. Follow the prompts on the screen:

- 1. Type E to edit.
- 2. Enter the slot number you want to edit.
- Enter the program name as it should appear on the custom menu.
- Enter the boot name, the actual name of the file in the directory.
- 5. Enter the load extension: a) 0 to load, 8 (BASIC
  - programs)
  - b) 1 to load ,8,1 (machine language programs)
- 6. Enter the SYS number or press RETURN.
- Enter Y if a RUN command is needed, N if it is not.

Continue entering data until you've covered all programs on the disk, up to a maximum of 20 programs. Then press RETURN to display the main menu again. Press f4 to save the menu file to disk. You'll be prompted to insert the disk. A sequential file named ".M" that contains all the information for your custom menu will then be saved to your disk.

To verify that the file was saved correctly, press f1. This erases the file in memory and displays the editing screen again. Press RETURN to get to the main menu. Press f2 to load the menu file from disk. At this point you can edit the menu and resave it, or erase it to create more menus.

The last step is to write the menu driver program MENU to disk by pressing f5. The program driver will be written to your disk and a cold start will take you back to BASIC. The dynamic keyboard technique (lines 600–630) is used to generate the MENU file, and Menu System is erased from memory in the process. If you delete the SYS 64738 (64 version) or SYS 65526 (Plus/4 version) in line 620, the program will end with the menu program in memory. You can then run it or save it to other disks.

The MENU file is identical on all disks. It reads in the file .M, which is unique to each disk. You must always edit and save .M with the Menu System program. Once you've generated a copy of MENU, it can be copied to the other disks by any conventional means.

# Using Your New Menu

Type LOAD "MENU",8 and then type RUN. The program displays your custom menu on the screen. Enter the number corresponding to the program you want to load. The program loads and automatically executes any other commands you have requested, such as SYS 49152 or RUN.

Editor's Note: While you are using this program, we suggest having a printout of your disk directory on hand for entering information. Or you can view your directory—with Menu System in memory—using "MetaBASIC" or with the "Wedge" program on the disk that came with your drive.

See program listing on page 111.

DIRECTORY 的物质不可能不同的

Kevin Mykytyn and Mark Tuttle

Have you ever looked at a cryptic filename like "ZYM/414/LUB" and wondered what it was and where it came from? Have you ever forgotten the SYS for a favorite program? This program will help; it adds up to 55 characters per directory entry—plenty of room for descriptions and information. For the Commodore 64.

Commodore disk drives limit filenames to 16 characters, which sometimes just isn't enough. "Directory Extension" allows you to add a 55-character extension to any or all files on a disk. After creating the descriptions, simply save them on the disk they describe. Then, whenever you want to see the descriptions, load and run Directory Extension. Also, you can update or modify this file as often as you like.

# **Easy Operation**

Directory Extension is written entirely in BASIC. Type it in and save a copy. To use it, type RUN. The program first looks for the description file for the disk in the drive. If one exists, it's loaded into memory. Next, the directory of the disk is read and you're presented with a menu.

The menu offers five options. Option 1 allows you to view the directory and enter or edit the descriptions. To the left is the file number. In inverse black is the filename, and the inverse white area is the place where you enter the descriptions. At the bottom of each screen are five additional options, each chosen when you press the appropriate function key. If the disk contains more than six files, use the f5 and f7 keys to page forward and backward, respectively. The f3 key allows you to edit the descriptions.

After pressing f3 to select a file, enter the file number. The cursor moves to the beginning of the white field next to the file you have cho-

sen. (If you mistakenly choose the wrong file, press RETURN and all will remain intact.) Now you may type up to 55 characters. Any character is allowed except quotation marks. The cursor automatically wraps around at the end of a line. Use the INST/DEL key to erase. When you have finished the description or entered the maximum number of characters, press RE-TURN. You can enter and change descriptions as many times as you like. When you've finished the descriptions, return to the main menu by pressing f1. Choose option 3 and the descriptions will be saved on the disk with the filename DIR FILE. Be sure you have enough room on the disk for this file.

Option 2 allows you to perform various disk functions: scratch, rename, initialize, and validate. Option 3 saves the descriptions to the disk. If DIR FILE already exists on the disk, the program will erase the file and replace it with what is in memory. Option 4 allows you to work with other disks without having to rerun Directory Extension. Option 5 ends the program. See program listing on page 120.

# Sequential File Converter For SpeedScript

Ron Carnell

SpeedScript becomes an even more valuable word processor with this program that converts sequential files into SpeedScript format. It's written in machine language for fast results. For the Commodore 64.

I've been using the Commodore 64 version of SpeedScript, in one version or another, since it was originally published in the January 1984 issue of COMPUTE!'s GAZETTE. The only drawback I've ever found is its incompatibility with sequential files. (SpeedScript uses program files.)

My database uses sequential files, and many downloaded programs are in sequential file format. And I have a few friends that use other word processors that create sequential files. In short, there are many instances when I'd like to load a sequential file into SpeedScript.

Over the years, COMPUTE! and COMPUTE!'s GAZETTE have published several BASIC programs designed to convert sequential files into *SpeedScript* files. And I've used them, mostly with great success. But BASIC is inherently slow; when my database started creating sequential files over 100 blocks long, it became obvious that I needed something faster.

"Sequential File Converter" (SFC), the program accompanying this article, is the solution. SFC accomplishes the same thing as the earlier BASIC conversion programs, but at the speed of machine language.

To type in the program, you'll need ''MLX,'' the machine language entry program found elsewhere in this issue. After loading and running MLX, answer the starting and ending address prompts with the following:

#### Starting address: 0801 Ending address: 0AD0

To use SFC, you need only load it and type RUN. You'll be prompted for the name of the source file (the sequential file) and for the name you'd like for the new *SpeedScript* file. (Be sure to have the correct disk in the drive when you enter the destination name.)

If you load SFC and type LIST, you'll find several lines of BASIC. With one exception, you should never change any of this code. The machine language is attached to the end of the BASIC program, and changing any of the BASIC code will almost certainly cause SFC to crash. The exception is line 140. In this line, SFC is adding ",s,r" to the end of your source filename. The s tells the disk drive to access a sequential file, and the r indicates that it should be read. You can, in this instance, change the s to another letter without changing the length of SFC and therefore without causing the machine language to crash. You might wish to do this if you want to change a file format other than sequential into a SpeedScript file. For example, a few word processors store their text as USR files. By changing that s to a u, you could make SFC a USR converter able to access USR files.

See program listing on page 113.

	es, Amiga RGB Monito orial, Kaleidoscope, an		
<b>COMMODORE</b> <i>INCLUDES:</i> CB128 C Disk Drive, Magnavox RGB/Composite Moni	omputer, CB1571	COMMODORE 64 System Package INCLUDES: CB64 Co CB1541 Disk Drive, Ta Color Monitor	mputer, ENTIRE
DRIVES CBM1541\$19900 CBM1571\$24900 MSD-1\$21900 MSD-2\$45900 INDUS-GT (64/128)\$18900	MODEMS Anchor Volksmodem\$59 Anchor Amiga 80\$139 Anchor 6480 (64/128) 300/1200 Baud\$119 CBM 1660 (C-64)\$59 CBM 1670 (C-128)\$179	Taxan 220 composite\$1790           Magnavox 515\$2890           NEC 1216\$3490	STAR SL10C
<b>DISKETTES</b> MAXELL SS/DD 5 <sup>1</sup> / <sub>4</sub> <sup>5</sup> 11 <sup>99</sup> NASHUA SS/DD 5 <sup>1</sup> / <sub>4</sub> <sup>5</sup> 9 <sup>99</sup> Sony SS/SD 5 <sup>1</sup> / <sub>4</sub> <sup>5</sup> 9 <sup>99</sup> Sony DS/DD 3 <sup>1</sup> / <sub>2</sub>	CompuGuard Surge and S Curtis SP2 Surge and Spi Curtis Safety Strip with 6 Curtis Universal Printer St Computer Specialties Pow	ESSORIES           Spike Protector         \$149           ke Protector         \$399           Outlets         \$199           and         \$149           rer Plus         \$549           5½4''         \$99	<ul> <li>Digital Devices U-Print C\$449</li> <li>Orange Micro Grappler \$899</li> <li>PPI Printer Interface\$349</li> <li>Xetec 8K\$699</li> </ul>
SOFTWARE           ATARISOFT/Commodore           PacMan         \$499           Centipede         \$499           Defender         \$499           Dig Dug         \$499           Donkey Kong         \$499           Robotron         \$499           BRODERBUND         \$499           The Print Shop         \$2999           Graphics Library 1,2,3 ea. \$1799         \$3499           Graphics Companion         \$2499           CARDCO         Freeze Frame         \$3299           S'more Basic         \$4499           Dane-integrated (128)         \$3999           Assembler 64         \$999           Pilot 64         \$999           Geos for 64, 64C, 128         \$999           Data SOFT         Genesis           Stage         \$599		SOFTWAF           399         Hacker.         \$3499           399         Mind Shadow.         \$3499           399         Mind Shadow.         \$3499           Borrowed Time.         \$3290           990         COMMODORE           990         Graphicraft.         \$5990           990         Graphicraft.         \$7990           791         TLC Logo.         \$7990           Amiga Pascal.         \$7990           Lattice "C".         \$11900           299         Amiga Assembler.         \$7993           Lisp.         \$15600           999         Gree on One.         \$3190           999         One on One.         \$3190           999         Arcthon.         \$3190           999         Arctic Fox.         \$3190	RE FOR AMIGA DISCOVERY Marauder Back-up
	ST 200 Shipping and handling. Larger shipments may	E 1-800-233-8 pt. A410, Williamsport, PA 177 S CALL TOLL-FREE 1- require additional charges. Personal and company thecks requires require additional charges. Personal and company thecks requires require additional charges. All prices are subject to charge a require additional charges. Personal and company thecks requires require additional charges. Personal and company the subject to the subject to charge a require additional charges. Personal and company the subject to the subject to the subject to charges a feature to the subject to the s	01 United States and S

# Mastering 128 Sound And Music Part 1

D. C. Holmes

As you'll see in this first installment of a series, you don't have to be a musician to create professional-sounding music on the Commodore 128. Several short, useful programs are included this month and throughout the series—to demonstrate how just a few BASIC commands can make your 128 a powerful and versatile musical instrument.

The Commodore 64 offers extensive music-generating capabilities to the patient and interested programmer. The built-in Sound Interface Device (SID chip) has the potential for producing sophisticated electronic music, with the computer manipulating the various parameters of three independent voices simultaneously. Programming the SID chip is not that easy, however; a tedious process of POKEing values into memory locations is necessary to play even a simple musical composition. I suspect that many a masterpiece has been abandoned at the computer keyboard, owing to the frustration of dealing with PEEKs and POKEs.

Enter the 128. With the new sound commands available in BASIC 7.0, programming the SID chip is much less confusing and tedious. Technical understanding of memory maps and programming details is no longer a prerequisite for composers and arrangers. In fact, once the user becomes familiar with the PLAY statement, the painstaking chore of translating the manuscript into computer language is virtually eliminated. You can type the score directly into the 128—straight from the sheet music.

This series will explore the musical capabilities of the Commodore 128. Each month, we'll discuss different aspects of BASIC 7.0's sound and music statements. Each article will also include programs to illustrate what we've covered. We'll start by examining the default parameters for the ENVELOPE statement, and we'll take a detailed look at the TEMPO statement.

# **Default Envelopes**

Let's first look at the ten default (built-in) envelopes defined in BASIC 7.0. These envelopes are named after the musical instruments whose sound they resemble:

invelope #	Name
0	piano
1	accordion
2	calliope
3	drum
4	flute
5	guitar
6	harpsichor
7	organ
8	trumpet
9	xylophone
Second Second	

This month's first program is a short excerpt from Mozart's The Magic Flute. I programmed the computer to play it over and over again, each time using a different one of the default envelopes. When you run this program, you'll be able to compare the different sounds of the envelopes. It doesn't appear that Commodore necessarily intended for these preset envelopes to imitate the instruments for which they're named. More likely, they wanted to provide a sampling of the various possibilities, and named them to facilitate identification. To suggest that envelope 0 really sounds like a piano or that envelope 8 sounds just like a trumpet stretches the imagination a bit, but some of the envelopes do come reasonably close to the sound of the instrument they are named after.

In particular, I thought that envelope 2 sounded a lot like a steam calliope, so I selected that envelope for the second program this month, ''American Patrol'' by F. W. Meacham.

Take a look at line 80 of the | program:

# 80 PLAY "V1T2V2T2V3T2"

In this line, we've specified that all three of the SID chip's voices (V1,V2, and V3) will play in envelope 2 (T2). Since we've not used the ENVELOPE statement to redefine envelope 2, the 128 uses default envelope #2 (calliope).

After you've typed this program in and saved it, try specifying a different envelope in line 80. To use the organ envelope (default envelope 7), you would type: 80 PLAY "V1T7V2T7V3T7"

Or you could even get fancy and play it with a mixed combo: 80 PLAY "V1T8V2T4V3T5"

This statement specifies envelope 8 for voice 1, envelope 4 for voice 2, and envelope 5 for voice 3. If you don't use line 80 at all, the 128 plays all three voices in the default envelope 0.

# The TEMPO Statement

Composers usually specify a tempo for their works. It may be a general | of n to 8.

CARTRIDCE MATERIAL S

#### marking such as "Largo,""Andante," or "Allegro," or it may be very specific such as " = 126," which indicates the exact tempo (126 beats per minute in this case). The TEMPO statement allows you to control the tempo of your musical program. The format for this statement is

# TEMPO n

where *n* is a variable between 1 and 255. The equivalent musical notation is = 12.49 \* n because the statement defines the duration of a quarter note at 4.805/n seconds, or 12.49 \* n quarter notes per minute. Some examples of TEMPO statements and the corresponding musical notations:

#### TEMPO #

4 = 50	) 9.	= 112
5 🚽 = 62	2 10	= 125
6 ] = 75	5 15	<b>J</b> = 187
7 ] = 82	7 20	= 250
8 ] = 10	00	

If you do not specify a tempo, the 128 automatically sets the value

In Program 1, "The Magic Flute," the TEMPO statement is used in line 10:

# **10 TEMPO 13**

This defines a tempo of 🚽 = 162. In Program 2, American Patrol, it's found in line 20:

#### **50 TEMPO 20**

This defines a tempo of d =250. This might seem to be a very rapid tempo, but I've arranged this piece in 2:2 or cut time, so there are actually only 125 beats per minute.

After you've typed these programs in and saved them, try changing the value of n in the TEM-PO statements to some other number between 1 and 255. Then run the programs again and listen to the effect this change has on the tempo.

Next month we'll explore the programming and synchronization of individual voices playing simultaneously (polyphonic sound). And we'll learn how to code sheet music or your own manuscript arrangements to play on the 128.

See program listings on page 114.

# GREAT PRODUCTS FOR YOUR COMMODORE

# promenade C1™

The Eprom Programmer. Thoughtfully designed, carefully constructed, the promenade C1" is respected around the world for quality and value. The original software controlled programmer does away with personality modules and switches. Intelligent programming capability can cut programming time by 95%! With Disk Software ..... still just \$99.50

# CAPTURE<sup>™</sup>

Take control of your '64 or '128\* with this easy to use cartridge. Lets you make a back-up disk of your memory-resident software. Your program is then fully accessible to you and your program can be re-booted from your disk 3-5 times faster. Or make an autostarting cartridge using the promenade C1 and a CPR cartridge kit. Its magic!

CAPTURE" is a bargain at 39.95

CARTRIDGE MATERIALS:	10000
CPR-3 - Three socket board, case and 3 eproms, for use with CAPTURE™	29.95
PCC2 - Two 2732 (4K) or 2764 (8K) eproms. For '64 or '128 in 64 mode	4.95
PCC4 - Four sockets for 2764, 27128 or 27256 (32K) eproms. Bank switching	17.95
PCC8 - Like the PCC4 but twice the capacity. For multiple programs	29.95
PRB4 - Four sockets, eprom & battery backed RAM combination	24.95
PTM2 - Basic 128 mode cartridge board. Two 2764 or 27128 eproms	5.95†
PTM4 - Four sockets, 27128 & 27256 eproms. 128 mode bank switcher	19.95†
PCCH2 - Plastic case for above cartridges (except PCC8)	2.25
Eproms - Always in stock at competitive prices. †available June '80	
*when in 64 mode	э.

#### EPROM ERASERS:

Datarase - Hobbyist eprom eraser, 2 at a time, 3 to 10 minutes .		34.95
Datalase - Hobbylst epioni eraser, 2 at a time, o to to minutes .		79.95
PE14 - Industrial quality eraser, 7 to 9 at a time		140.05
Starter Set - CAPTURE", promenade G1 and one CPR3 kit		149.95
Deluxe Set - CAPTURE™, promenade C1, Datarase and two CPF		
SHIPPING & HANDLING: USA - UPS SURFACE \$3.00	FOREIGN (AIR MAIL ONLY) \$13.0	0

SHIPPING & HANDLING: USA - UPS SURFACE \$3.00



JASON-RANHEIM 1805 INDUSTRIAL DRIVE AUBURN, CA USA 95603

TO ORDER TOLL FREE 800-421-7731 FROM CALIFORNIA 800-421-7748 TECHNICAL SUPPORT 916-823-3284 FROM OUTSIDE USA 916-823-3285 MC, VISA, AMEX WELCOME

# Line Count

# power basic

#### Kenneth J. Rogerson

This utility is a boon to programmers: It helps you increase the speed of BASIC programs by reporting which lines are executed most often so that your efforts may be concentrated where they will be most effective. Although it's written in machine language, you don't need to know any machine language to use it. Versions for the Commodore 64, 128, Plus/4, and 16.

"Line Count" is a program I had waited a long time for someone else to write. I finally learned enough machine language to write it myself, however, and to make it as useful and efficient as possible. Line Count is a utility that reports which lines are executed most often in a BASIC program. With this information, you can then target inefficient or redundant areas of code that slow the program down.

# Typing It In

Type in the version appropriate for your computer: Program 1 for the 64, Program 2 for the 128, or Program 3 for the Plus/4 and 16. Each of the programs has a checksum feature in line 20, which will detect typing errors in the DATA section. It's also recommended that you use "The Automatic Proofreader," found elsewhere in this issue, for error-free typing.

After you've finished typing in the program, save a copy to disk or tape. To use it, load it and type RUN. (*Plus/4 and 16 users must type the following* before *loading Line Count:* **POKE 44,32: POKE 8192,0: NEW.**) If it's been entered correctly, it will POKE the machine language into memory (locations 49152– 49663 on the 64, 3072–3517 on the 128, and 4096–4479 on the Plus/4 and 16). After Line Count has been loaded and run, load the BASIC program you want Line Count to

check. Before running your program, enter SYS 49155 (64 version), SYS 3075 (128 version), or SYS 4099 (Plus/4 and 16 version) in direct mode, and press RETURN. This activates Line Count. In a moment, the READY prompt and cursor will reappear. Now. run your BASIC program. When it's finished running-or if it stops for any reason—you can then get a report from Line Count. To do this, enter in direct mode SYS 49152 (64 version), SYS 3072 (128 version), or SYS 4096 (Plus/4 and 16 version), and press RETURN. Line Count will list the line numbers that your BASIC program executed, followed by a number indicating how many times each line was executed.

As each section of Line Count reinitializes itself when activated, you can check several programs in succession without having to rerun Line Count. Simply load and run each program to be checked, remembering to activate Line Count with the appropriate SYS and to generate the report with the other SYS listed above.

# Features And Limitations

Because it adds its own routine to the normal functions of BASIC, Line Count causes your program to run more slowly than normal. Line Count cannot keep track of more than 896 lines. If your program is longer, Line Count will record only the *first* 896 lines. And Line Count can count up to 65535. If a line is executed more times than that, Line Count will stop your program with an error message. Also note that Line Count may not work with other cartridges or utilities.

Line Count will not work reliably if either of the SYS commands (used to activate or generate a report) is used within a program. Use Line Count's SYS commands only in direct mode.

It is not important how your

program is numbered or how many commands are on each of your program lines.

If a program runs *without* Line Count resident, it will run *with* Line Count, unless your BASIC program uses any of the following locations:

64 Version	128 Version	Plus/4 and 16 Version
49152-53247	3072-3517	4096-8191
251-254	251-254	251-254
776-777	776-777	776-777

If your BASIC program contains DATA statements, how they are counted will depend on where they are placed. DATA statements at the end of your program, which are not referenced by a GOTO or GOSUB and are preceded by END or STOP, will not be counted, no matter how often the DATA is read. If your program contains DATA statements placed in the normal flow of the program and therefore scanned by the BASIC interpreter, they will be counted once each time they are scanned no matter how often the DATA is read.

You may notice strange results when a FOR-NEXT loop is split between two or more lines. The explanation is simple. Assume that the program below is being checked and that there are no other lines in the program. Because there are no commands on line 100 after the FOR-TO portion of the loop, this line will be counted once, while lines 110 and 120 will be counted 100 times. This will occur in your programs in similar circumstances. If there is a command or statement on the same line after the FOR-TO command, the line will be counted the number of times that the loop itself is executed—in this case, 100 times.

100 FOR X=1 TO 100 110 REM 120 NEXT X See program listings on page 116.

# Learning The Language



## Larry Cotton

We're happy to welcome Larry Cotton and his new column, "BASIC For Beginners," to COMPUTE!'s GAZETTE. Larry is an engineer, keyboard musician, and avid Commodore computer enthusiast. Larry purchased a Commodore 64 in 1982—for \$600—and has been a GAZETTE reader since the first issue in July 1983. He recently built his own MIDI interface for the 64. Several of Larry's programs have been published in the GAZETTE, including "Baker's Dozen," "Zounds!," "Soundpix," and "Super Synth."

Thanks for the welcome. I'm delighted to be here. Let's for a moment go back to June 1982. The home computing revolution was rapidly gathering momentum, and I decided that it was not going to pass me by. But how does one catch a train that's running wild and never stops? And which train to catch anyway? The computer choices in my price range were the Apple II, the Atari 400 and 800, and the Commodore 64.

I finally decided on the 64 primarily because I liked the musical capabilities of the machine. Software for the 64 at that time consisted of a Monopoly clone and a typing tutor originally written for the VIC-20.

It must have been because of the dearth of software that I started learning BASIC programming. Today there's so much software for the 64 that it's more a temptation not to learn to program. But don't succumb to that way of thinking. Learn to program. It will make you think more clearly, make you more organized—and probably keep you up later at night.

This column is for those who may have recently bought a Commodore computer, or who just want to learn BASIC. I'll start from scratch and try not to leave you behind. And I'll assume only that you own a 40-column Commodore computer, a disk drive, and a TV or monitor—all properly connected and working.

# What Is BASIC?

BASIC is a language which any computer with a built-in BASIC interpreter, or translator, understands.

There are several versions of BASIC, each with its own peculiarities. Commodore's version is not totally compatible with Atari's; Atari's is not totally compatible with Apple's. And the Commodore 128's version of BASIC is much larger than the 64's.

Simply typing a BASIC command on the screen and pressing the RETURN key causes something to happen. When you do this, the computer responds immediately it is in the *immediate* mode of operation. If you precede the BASIC commands by numbers, called line numbers, the computer takes them to be part of a program, and puts them into its memory. When you type RUN, the computer executes them in line number order. This is called the *program* mode of operation.

BASIC programming means typing. If you touch type, you're ahead of the game. But if you're unfamiliar with the standard keyboard layout, it may be rather tough learning BASIC and how to type at the same time. There are a lot of good commercial typing tutor programs to help you become more familiar with the keyboard. But even if you decline formal instruction, programming itself can hone your typing skills.

# Keywords: The Heart Of BASIC

The user's guide which came with your computer is jam-packed with information on BASIC program-

ming. If you haven't referred to it (except the part on how to hook up your computer), you really should.

The meat of the guide is the section on BASIC keywords: Englishlike codes which the computer understands—the vocabulary of this language.

One keyword you've probably already used is RUN. Some commercial programs require that you type RUN to start them. When you write your own BASIC programs, that's what you'll type to get them running, too.

Another keyword (or command) which you may know is LIST. LIST usually shows you (on screen) a "list" of the BASIC programs in your computer. It won't show you cartridge programs, or any other programs which don't recognize the word LIST. BASIC recognizes the commands LIST and RUN, but if you type either one with the computer's memory "empty" or with a program in an unusual area, nothing happens.


Turn your computer on. If it's already on with a program in it, remove any cartridge you might be using, and turn the computer off, then on again. This resets its memory, making it ready to accept anything you want to put into it.

The incessantly flashing block you see on the screen is the *cursor* (you'll eventually discover how it got its name); you can make it careen all around the screen with the cursor keys (at the lower right corner of your keyboard). It's a good idea to type BASIC commands in a screen area which has no other typing. Of course, your typing always starts wherever the cursor is.

When you type RUN or LIST and press RETURN, you are utilizing the computer's immediate mode. Most other BASIC commands can be entered in the immediate mode, also.



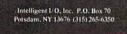
- Connect to temperature, light, sound, mois-ture, fluid level, pressure and vibration sen-sors -plus many more.
- Use as an advanced security system. Perform automated testing and experimenta-
- Use as a sophisticated laboratory data acqui-
- sition system. Use for educational purposes.
- Access each port via one statement in BASIC. No interface could be easier to use.
- 4 8-bit output ports (32 separate output lines).
  4 8-bit input ports (32 separate input lines).



#### Expands to meet your needs:

- 1 channel A-D plug-in conversion module: \$25.
- 8 channel A-D plug-in conversion module: \$50. BH100 User Manual includes instructions, sample programs and diagrams of typical hookups

**ONLY \*129!** 



Rulk cates available

Specify C-64, VIC-20 or Apple 21/2e

Two more keywords which your computer will instantly recognize are PRINT and GOTO, which we'll delve into more deeply in future columns. For now, suffice it to say that PRINT and GOTO mean just what they say-whatever the computer "sees" after the word PRINT will be printed on your TV or monitor screen (not on your printer, if you have one). And GOTO means "go to" a designated program line.

PRINT and GOTO can each be used in immediate mode, but for now, let's see what their effects are in a simple BASIC program. You can use any line numbers you want to, as long as they're in ascending order. Most programmmers prefer to use line numbers in increments of 10, so that if they leave something out, it can be added between existing line numbers.

Clear the screen (press SHIFT and the CLR/HOME key in the upper right corner of the keyboard) and type this program:

**10 PRINT "COME TO BASIC WEL"** (press RETURN) 20 GOTO 10 (press RETURN)

Note the quotation marks around the strange message and the lack of space between the letters in GOTO. When you press the RE-TURN key with the cursor on each line, that line is entered in the computer's memory.

Before you type RUN, try to predict what this program does. Now clear the screen again. The program disappears from the screen, but is very much alive and well in the computer's memory. Type LIST and press the RETURN key. Voilà.

Now type RUN and press RE-TURN. You should see a neverending column of "COME TO BASIC WEL''s.

Line 10 tells the computer to print the words in quotation marks on the screen. Line 20 is then immediately executed, but it does nothing except put the program in a repeating loop by sending control back to line 10 again. Since the screen is not cleared from within the program, the words are automatically printed underneath each other.

How do you stop it? Just press the RUN/STOP key on the left side of the keyboard.

If you don't see a column of "COME TO BASIC WEL"s-or if you see the words ?SYNTAX ER-ROR in line 10 or 20-LIST the program and check your typing carefully. The computer is a perfectionist. When it encounters a command it doesn't recognize, it invariably brings the program to a screeching halt and prints ?SYN-TAX ERROR (in whatever line the error occurred in).

Commodore computers have an excellent built-in screen editor which makes correcting programming errors much easier than on some other computers. The easiest way is to place the cursor over the mistake and type the correction. If you're not familiar with other editing features, consult your user's guide. Be sure to press RETURN with the cursor on that line so the computer knows you've changed it.

BASIC provides a way to arrange PRINTed messages in columns. Immediately after the second quotation mark in line 10, type a comma, and press RETURN. The line should look like this:

# 10 PRINT "COME TO BASIC WEL",

Run the program again. You should see two columns if you're working with a 40-column 128, 64, Plus/4, or 16. On the 80-column 128, you should see four columns.

To make sense out of this message, add a semicolon (;) immediately after the second set of quotation marks in line 10, and press RETURN. Run the program again. Creative possibilities for using the PRINT command should be coming to mind right now.

This is a very elementary exercise, to be sure. We'll investigate many more sophisticated uses of the PRINT command next month.

If you have any questions on Commodore BASIC, send them to me at the address below. I won't be able to answer personally, but I'll save the best for a future column.

(B)

Larry Cotton COMPUTE!'s GAZETTE P.O. Box 5406 Greensboro, NC 27403

Please add \$2 for postage

# Changing Your Computer's Personality



#### Todd Heimarck Assistant Editor

Commodore has sold between five and six million 64s, which makes it the most popular home computer in this country, if not the world. Although production of the 64 was halted once or twice in 1985, continued and steady demand for the 64 forced Commodore to restart production of this old favorite. With the announcement a few months ago of the new 64C, Commodore has made a commitment to continue supporting the 64.

Some 64 owners have expressed concern about compatibility. Is the 64C somehow better than the 64? Is there a way to upgrade an older 64 to a 64C?

The two machines are functionally identical. BASIC is the same, PEEKs and POKEs are the same, input/output ports are the same, and so on. The 64C's keyboard looks something like the 128's case, but the new look has no bearing on software compatibility.

What else is new? The 64C package includes several disks and some improved documentation. First, there's the *Graphics Environment Operating System* (*GEOS*) disk, which includes two programs, *geo-Write*, a word processor, and *geo-Paint*, a graphics program. A manual of 100 + pages explains how to use the programs. A second *GEOS* disk contains various utilities, including a notepad and calculator. (For more about *GEOS*, see the June and August issues of the GAZETTE.)

The flip side of the GEOS disk contains the software necessary to log onto the telecommunications service QuantumLink. In addition, you get an access code which allows you to get into QuantumLink and sign up as a member. Of course, you'll need a modem before you can begin to use this service. Finally, there's an educational children's game, "Odell Lake," which illustrates the interaction between different species within an aquatic ecosystem.

The new System Guide is much better than the User's Guide once included with the 64. The System Guide takes an organized approach to learning BASIC, with plenty of examples. There are also warranty cards and a variety of pamphlets.

The question is, will GEOS catch on among owners of the 64C? GeoWrite is a pretty good word processor; its primary advantage is that it can print multiple fonts: different typefaces, different styles (such as bold, italics, or underline), and different sizes. And geoPaint is a pretty good drawing utility, suitable for making posters or page layouts.

# Software Development For GEOS

Will there be any other programs written for the *GEOS* environment? Berkeley Softworks is said to be working on several projects. Additional typefaces may soon be available, and they're adding printer drivers for printers not currently supported. And there are rumors of a *geoBASIC*, which may come later.

More importantly, they've put together a comprehensive Programmer's Reference Guide, to be published at the end of this year. The preliminary photocopied version appears to be thorough and comprehensive. It includes full details on drawing lines and rectangles, creating icons, clipping areas of the screen, adding character sets, reading the mouse and joystick, using sprites, accessing files, handling strings, displaying dialog boxes, and printing screen dumps, as well as information on turbo (fast disk) routines and math routines. There's also a memory map and a list of equates to use for machine language programming.

By publishing this information, Berkeley Softworks has made it possible for programmers and software publishers to begin developing new applications for use with *GEOS*.

Given the memory limitations and speed of the 64, *GEOS* is a good implementation of an icon-based operating system, similar to what's available on the Apple Macintosh, Commodore Amiga, and Atari ST. You don't have to buy a 64C to get it; if you have a 64, you can obtain *GEOS* for a suggested list price of \$59.95.

# IBM Compatibility For The 128

If you own a 128 and want a Macintosh-like operating system, *GEOS* should be available soon, probably as a disk, but there's an intriguing possibility that it will be available on a chip. The 128 has an empty internal ROM socket, which is addressed as bank 4. The 32K which fits there has plenty of room for *GEOS*. Adding a new operating system would give the 128 a fourth personality to complement 64 mode, 128 mode, and CP/M.

Although Commodores are popular in the home, IBM is still the most popular personal computer for business. If you have an IBM at the office and a 128 at home, you might think that the two machines are totally incompatible. In one sense, they're not.

The 1571 disk drive is valuable in CP/M mode because it can read Osborne, Kaypro, Epson, and IBM CP/M-86 disks. If the 1571 can read IBM CP/M-86 disks, why can't it read standard IBM MS-DOS disks? Well, it can.

The following program reads a specific track and sector from an IBM disk.

- XG 10 BANK15:PRINTCHRS(14)
- DF 20 T=29:S=2:N=1: REM TRACK, SECTOR, NUMBER OF SECTO RS
- QG 30 SD=0: REM SD=1 TO READ S IDE ONE
- BM 40 OPEN15,8,15
- DR 50 PRINT#15, "U04"; PR 60 PRINT#15, "U0"+CHR\$(64OR( SD\*16))+CHR\$(T)+CHR\$(S)+
- CHR\$(N); :SLEEP1 MS 70 FORJ=0T0511:P=PEEK(56576 ):POKE56576,XOR(P,16):A= PEEK(56332): POKE3072+J,A :NEXT
- HD 80 PRINT#15, "UJ": SLEEP2:CLO SE15
- DR 90 A\$="M C00 DFF"+CHR\$(13)
- RJ 100 FORJ=1TOLEN(A\$):POKE841 +J,ASC(MID\$(A\$,J,1)):NE
- XT: POKE208, LEN(A\$) SM 110 MONITOR

Adjust the variables in lines 20 and 30 to read other sectors. Line 50 sends the burst command that tells the 1571 to figure out which kind of disk it's got, and line 60 tells it to start reading. Lines 90-110 use the dynamic keyboard technique to read the memory which has been filled with the characters from the IBM disk. Since the IBM uses true ASCII

The program isn't especially useful, but it does demonstrate that a 128 and 1571 can read an IBM disk.

A company named S.O.G. W.A.P. Software has recently announced a program that takes this idea a step further. Their \$29.95 program, The Big Blue Reader, reads IBM disk files, translates them into Commodore ASCII, and writes them to a Commodore disk. The program can also read a Commodore disk and write back to the IBM disk in true ASCII. This means you could take home an IBM word processing disk from work and make changes or additions to your files on a 128 and 1571.

This adds a potential fifth personality to your 128. With a 512K expander, an 80-column RGB monitor, and the IBM file translator, the 128 begins to look something like an IBM. It might even be possible to create an IBM emulator chip to drop into the empty socket. It's highly

that reads and writes files from Commodore, CP/M, and IBM disks. It would add even more power to the 128.

**COMPUTE**!'s

GAZETTE

TOLL FREE

Subscription

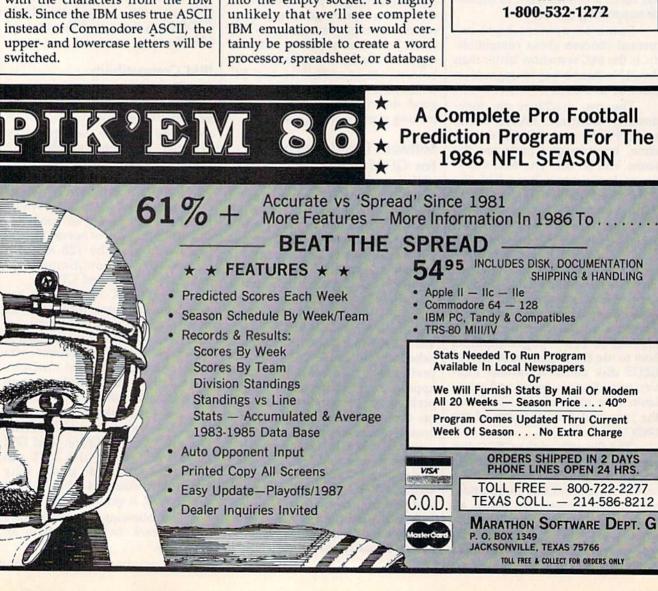
Order Line

1-800-247-5470

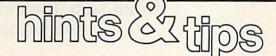
In IA

GEOS Berkeley Softworks 2150 Shattuck Ave. Berkeley, CA 94704 \$59.95

The Big Blue Reader S.O.G.W.A.P. Software 611 Boccaccio Ave. Venice, CA 90291 \$29.95



# **Customized Input**



If you've discovered a clever timesaving technique or a brief but effective programming shortcut, send it to "Hints & Tips," c/o COMPUTE's GAZETTE. If we use it, we'll pay you \$35. We regret that, due to the volume of items submitted, we cannot reply individually to submissions.

# **Commas And Colons** Not Allowed

Steven Dodds

One of the main problems with the INPUT command is that it won't read past a comma (,) or colon (:). If the person using the program enters either of these characters during an input routine, the computer rudely responds with an ?EXTRA IGNORED message.

On the 64, one solution is to place POKE 631, 34: POKE 198, 1 just before the INPUT line. This puts a quotation character (") into the keyboard buffer. (The INPUT routine accepts commas and colons within quotation marks.) On the Plus/4 and 16, substitute POKE 1319, 34: POKE 1343, 1, and on the 128, POKE 842, 34: POKE 208,1. This method isn't perfect, though. If the user types a quotation mark as part of the input, the effect of the POKEd quote is negated.

Another more interesting solution is to call a built-in ROM routine. The routine beginning at location 44025 on the 64 reads keypresses and puts ASCII values into the input buffer at 512. After the SYS 44025, just PEEK 512 and following locations. The end of the input is marked by a zero byte. Try running the following program on a 64:

- MX 10 PRINT"ENTER NAME"
- GK 20 SYS 44025
- PX 30 FORX=512T0600 RD 40 A=PEEK(X):IFA=0THENX=900
- :GOTO6Ø
- FK 5Ø B\$=B\$+CHR\$(A)
- GJ 60 NEXT MF 70 PRINT"YOU ENTERED ";B\$

If you're using a 128, substitute BANK 15: SYS 20371 in line 20 and change the FOR-NEXT loop in line 30 to count from 512 to 771. On the Plus/4 and 16, replace line 20 with SYS 37190 and count from 512 to 609 in line 30.

The FOR-NEXT loop could be revised to watch for certain types of input. When entering a person's name, some people type the last name, a comma, and the first name. Others might type first name and then last name, separated by a space. While the FOR-NEXT loop is checking the input buffer, a comma would indicate that the last name was typed first. If a single space divides the names, the user probably typed the first name first. Checking for commas and spaces would make your program smart enough to accept both types of input.

Another way to use this routine is in an adventure game parser. Spaces separate words, commas separate items in a list, and periods end sentences. By looking for certain characters and punctuation marks, you'll be able to figure out a little more easily which commands have been typed.

# Disabling Keys On The 64

Timothy R. Alexander

Several characters lead to trouble within an INPUT statement. Commas and colons trigger the ?EXTRA IGNORED error mentioned above. The cursor-up and -down keys can make the screen scroll. And CLR clears the screen, which erases any kind of menu of choices you might have printed on the screen.

There are times when it would be simpler to disable certain keys during input. The program below does just that. It's a short machine language routine, for the 64 only, which copies BASIC and the Kernal from read only memory (ROM) to the random access memory (RAM) underneath. It then modifies the

keyboard matrix decode tables, which start at location 60289, to ignore the comma, colon, cursor-up, cursor-down, CLR, and HOME keys. The rest of the keyboard is unaffected.

BS	10 1	FORX=828TO875:READA:CK=C
	1	K+A: POKEX, A:NEXT
PH	20	IF CK<>8492 THEN PRINT"F
	1	LEASE CHECK THE DATA STA
		FEMENTS ": END
CD		SYS828
1000	1000	
MJ	828	DATA 120,169,000,168,13
-		3,251
XQ	834	DATA 169,160,133,252,17
		7,251
GA	840	DATA 145,251,136,208,24
		9,230
PP	846	DATA 252,208,245,169,25
		5,141
HF	852	DATA 136,235,141,174,23
		5,141
SF	858	
		5,141
DP	864	DATA 201,235,141,245,23
DL	004	5,169
ED	070	
EB	87Ø	
		8,096

You may use this as a standalone program or as a one-shot subroutine within a larger program. To turn the six keys off, place a POKE 1, 53 in your program just before the INPUT statement. To turn the keys back on, POKE 1, 55:

Since the first POKE disables the comma, you won't be able to type the second POKE in direct mode; it needs a comma between the 1 and 55. If you get stuck in direct mode without a comma, press RUN/STOP-RESTORE. The keyboard will go back to normal.

There's a much simpler way to use this technique on the Commodore 128. See "KeyDef" in the August issue.

CG 10 POKE1,53 QS 20 INPUTAS: PRINTAS EK 30 POKE1,55

# Drum Suits, Rhythm Sticks, And Digital Pianos



Fred D'Ignazio Associate Editor

Recently I visited the National Association of Music Merchants (NAMM) Show in Chicago, a twicea-year extravaganza showcasing all the latest musical instruments, from nine-foot concert grand pianos to electronic harmonicas and violins. I carried my little Sony 8mm camcorder with me to shoot some of the show's highlights. Here's what I saw:

• The BrocktronX Drum Suit. The inventor, Brock Seiler, demonstrated the drum suit to crowds of enthusiastic showgoers. He strapped drum suit pads around his waist and thighs, and wore percussion-sensing boots (to make "Stompercussion"). All the parts of the drum suit were MIDI-connected to electronic keyboards and drum machines. Brock created some impressive music by banging on different parts of his body with two wooden drumsticks.

• The Dynacord Rhythm-Stick. The Rhythm-Stick looks like a fancy electric guitar—minus the strings. The Rhythm-Stick is really not a guitar at all, but a drum in disguise. You play the Stick by thumping on it with your fingers. Different parts of the Stick can be programmed to make different drum sounds, including high-hats, hand claps, tom-toms, cymbal crashes, and so on.

• The Casio SK-1 Digital Sampling Keyboard. At \$130, the SK-1 costs only one-tenth as much as professional sampling keyboards. Its sampling rate is low (only 9.3 kHz), but it creates credible sounds, and you can carry it anywhere and record any sound—such as a doorbell, telephone ring, or dog barking. Hal Leonard Publishing Company and Sight & Sound make book/cassette packages that give you dozens of prerecorded sample sounds to record on your keyboard. Once the sound is in the keyboard, it appears—at a different pitch—when you press each of the keyboard's 32 keys.

• The Roland Digital Piano. Three members of our family play the piano, and we were recently hunting for a good used baby grand. We found one, but we couldn't afford the price its owners wanted—\$5,000. Now we've found an alternative: the Roland Digital Piano. An extra piano module fits in a box the size of a briefcase. The piano keyboard has 88 full-sized, weighted wooden keys and a stand. The entire unit costs only \$1,400.

The sound that comes out of the piano is unreal—just like that of a nine-foot Steinway grand piano. And if you get tired of that, you can switch to a harpsichord or a barroom honkey-tonk. The instrument has a MIDI connection, so you can plug it into other electronic instruments (like the 64 or 128) in your music studio.

There were almost as many microcomputers at the NAMM Show as keyboard synthesizers and guitars. Here are some of the 64 and 128 products that I saw during my NAMM wanderings:

• SampleScope. You plug your AKAI S-612 sampler into your 64 or 128 and boot up SampleScope to edit sound samples by manipulating graphic images of the sampled sound wave on the computer display screen (Ultimate Media, 275 Magnolia Ave., Larkspur, CA 94939).

• Korg 800 Series Software. You connect your 64 or 128 to a Korg 800 series keyboard via a MIDI interface—for example, Korg/ Passport's MH01-C or MH02-C, Music Data's MIDI Interface, or Dr. T's Interface (Korg USA, 89 Frost St., Westbury, NY 11590).

• Passport Hardware/Software. Passport Designs can be your "one-stop store" for MIDI hardware and software for 64 and 128 computers, including the Passport MIDI Starter Kit, the Passport MIDI Home Pac, the Education Pac, the MIDI Beatles Album, the MIDI Voice Librarian, and the Passport MIDI Interface (Passport Designs, 625 Miramontes St., Half Moon Bay, CA 94019).

• Sonus Software. Sonus's new "Super Sequencer 128" (\$275) is a professional recording system and librarian for the Commodore 128. It lets you record up to 16 sequences (song parts) on eight sound tracks from your keyboard synthesizer to your 128. Sonus also publishes several other programs, including the "Super Sequencer 64," the "MIDI processor," and the "RX-11, 15, 21" for controlling a Yamaha drum machine (Sonus, 21430 Strathern, Suite H, Canoga Park, CA 91304).

• Syntech's MIDI Interface and Studio One. Syntech's MIDI Interface and Studio One turn your 64 or 128 into a multitrack recording studio (Syntech Corporation, 5699 Kanan Rd., Agoura, CA 91301).

• Education Courseware Systems/MEI/Computers & Me. ECS, MEI, and Computers & Me have a large array of 64 and 128 software and hardware products that teach music concepts and interpretation to music students (Electronic Courseware Systems, 1210 Lancaster Dr., Champaign, IL 61821; MEI, 328 E-1 1300 North, P. O. Box 599, Chesterton, IN 46304; Computers & Me, Ashbrook Rd., Exeter, NH 03833-9733).

# The First Steps

# machine language for beginners

Richard Mansfield Senior Editor

Why do people learn machine language? The answer is that it's the best possible, most effective way to program a computer.

Other languages are compromises because they have to be *translated* before the computer can understand them. Machine language (ML) speaks directly to the computer's brain, its microprocessor, in the language the microprocessor itself uses. That's why it's called machine language.

# The Most Effective Programs

Every other language has a provision for calling ML subroutines to help speed things up. In BASIC, the provision is the SYS command, which transfers control of the computer to an ML routine located at the address of the SYS. SYS 40000 will cause the BASIC interpreter to stop while the ML located at address 40000 executes. There's also a provision for returning control to BASIC: ML's RTS command.

But why all this concern about speed? Computers are fast, very fast. Why would we need to maximize their velocity?

Let's look at an example. Suppose you want to write a word processor. You make a list of the features you want to include and then program it in BASIC. When you run it, you find that it moves ponderously, taking 40 seconds to search for a particular word in a short document.

So, because it is by far the most effective way to program a computer, many people take the time to learn ML. As you'll see, it's only a mystery until you know a bit about it.

# What You Need To Get Started

Now let's get going. You'll need a

special tool to write a machine language program: an assembler. The Commodore 64 comes with BASIC built in, so you simply start typing in a BASIC program and it can be run without further ado. However, when you write an ML program, it must be analyzed by an assembler and translated into the raw numbers which make up an executable ML program. This month's program is a simple assembler, written in BASIC. After you type it in, you'll be ready for the first lesson. (Commodore 128 users should be in 40-column mode.)

Load the assembler into your 64 or 128. Then type RUN. You'll see a list of available options, but let's ignore them for now. When the assembler asks you where you want your finished ML program to start in memory, type in 1824 and press RETURN. The screen will go blank, and the assembler will print the first "line number," which is really the address where the assembler will POKE your first command. Next, type LDA #0 and press RE-TURN. The assembler will do two things: It will show you the numbers it translated (169 and 0) and POKE them into memory. Since we're storing this little ML program into screen RAM, you'll actually see the ML being built on the screen (you can put ML programs virtually wherever you want in RAM).

Next type in TAY. Then STA 1024Y. (If you're using a 64, you need to type an extra line—STA 55296Y—following STA 1024Y, to fill color memory.) Then type DEY, and after that, BNE 1827. Then RTS. And finally, END. In each case, press RETURN after typing in the instructions. If you make a mistake, the assembler will tell you and will reprint the address so you can try again. If you make a *big* mistake, such as hitting RUN/STOP-RES-TORE, you'll need to run the assembler and start over.

	Here's v	what you	a should see or
your	screen	if you u	se a 128:
1824	? LDA	#0	169 0
1826	? TAY		168
1827	? STA	1024Y	153 0 4
1830	? DEY		136
1831	? BNE	1827	208 250
1833	? RTS		96

1834 ? END PROGRAM IS FROM 1824 TO 1834

And here's what you see if you use a 64:

? LDA	#0	169 0	
? TAY		168	
? STA	1024Y	153 0 4	
? STA	55296Y	153 0 216	
? DEY		136	
? BNE	1827	208 247	
? RTS		96	
? END			
	? TAY ? STA ? STA ? DEY ? BNE ? RTS	? TAY ? STA 1024Y ? STA 55296Y ? DEY ? BNE 1827 ? RTS	? TAY       168         ? STA       1024Y       153 0 4         ? STA       55296Y       153 0 216         ? DEY       136       136         ? BNE       1827       208 247         ? RTS       96       168

PROGRAM IS FROM 1824 TO 1837

# Try It Out

After you type END, the assembler returns you to the normal BASIC mode. Those strange symbols near the bottom of the screen are the complete ML program. Be very careful that you don't type anything over them, and don't do anything that would cause the screen to scroll or clear. That would wipe out the program. When you run the program, it will print (no, *print* suggests that it will be slow; it will *slap*) 256 @ characters on your screen. Try it. Type SYS 1824.

Next month, we'll explain what these odd three-letter commands mean, and we'll build a useful utility program in ML.

See program listings on page 115.

Tom R. Halfhill, Staff Editor

# simple answers to common questions

Each month, COMPUTE!'s GAZETTE tackles some questions commonly asked by Commodore users. If you have a question you'd like to see answered here, send it to this column, c/o COMPUTE!'s GAZETTE, P.O. Box 5406, Greensboro, NC 27403.

Q. Is there any way to change a disk name without reformatting and losing the rest of the material which might be on the disk? I haven't been able to locate any information that applies to this problem.

A. There's no easy way to do this. The disk name which you assign when formatting a disk (for example, OPEN 15,8,15:PRINT #15, NEW0:diskname,ID'':CLOSE 15) remains in the disk directory until the disk is reformatted. And, of course, reformatting wipes out any existing information on the disk.

It is possible to change the disk name by using a special utility program which lets you examine and alter individual sectors and bytes on the disk. An example of this type of utility is "Disk Editor," published in the February 1986 issue. However, this technique is recommended only for advanced users, since it's very easy to scramble the directory and mess up the whole disk if you're not absolutely sure what you're doing.

A safer—though more tedious—way to change the disk name would be to copy all the files you want to save onto a scratch disk, reformat the original disk with the new disk name you desire, and then copy all the files back onto it from the scratch disk.

Q. Before acquiring my Plus/4, I had read that it would not run BASIC programs written for the Commodore 64. However, I now have several programs that were written for the 64 that run fine on the Plus/4. These range from a database manager to a tax record program. My question is, why not write all BASIC programs in a format that can be run on all Commodore 64s and Plus/4s? I know that machine language programs must be different, but BASIC programs can work for the 64, Plus/4, and 128 in 64 mode.

A. It is possible to write BASIC programs that will work on both the Commodore 64 and Plus/4. It's also possible to write BASIC programs that will run interchangeably on a Commodore, Apple, Atari, and IBM. But the programs would have to be very limited in scope and function. You'd have to restrict yourself to the fundamental commands which are common to nearly all versions of BASIC, avoiding the more advanced commands that take advantage of machine-specific features. Programs written for different computers have to consist entirely of text and use no fancy screen formatting, no graphics, no color, and no sound.

The BASIC programs you mention—including a database manager and a tax record program—apparently meet these requirements. So would many other simple BASIC programs. But more complex programs which attempt to make the most of a computer's special features just cannot be made to work in different dialects of BASIC. The commands for using these features have little or nothing in common.

For example, the Plus/4's BASIC includes several commands that make it relatively easy to create graphics and sound. But the Commodore 64's BASIC does not. Graphics and sound on the 64 must be accomplished with PEEKs and POKEs, commands which directly access memory locations within the computer. These PEEKs and POKEs won't work on the Plus/4 because the two computers have different memory layouts.

Also, parts of some BASIC programs are written in machine language to improve performance. It would be a lucky coincidence indeed if these machine language routines happened to work on a computer for which they weren't designed.

In a way, it's unfortunate that so few computers are compatible with each other, even when programs are written in what's supposed to be the same language. But this is what makes it possible to have many different computers to choose from, each with its own unique combination of special features.

Q. I want to answer the question from the reader about hooking up VIC-20/Commodore 64style joysticks to the Plus/4 and Commodore 16 ["Simple Answers to Common Questions," June 1986]. There is a store in West Germany that has the proper interface cable. Its address is Conrad Electronic Center GmbH & Co., Kurfurstenstrasse 145, 1000 Berlin 30, West Germany. The adapter costs 6.90 in German marks, which is about \$3 in U.S. currency (excluding postage). If you write, ask for the Computerkatalog II. I'm enclosing an order form.

A. Our thanks to Axel R. Oberhauser of the Province of Buenos Aires, Argentina, for supplying this information. Incidentally, the order form he enclosed bears another address for this company: Conrad Electronic GmbH, Klaus-Conrad-Str. 1, Postfach 11 80, D-8452 Hirschau, West Germany. You might try writing either or both addresses. Write to the attention of the Geschäftsführer (proprietor), Klaus Conrad.

# **User Group** Update

When writing to a user group for information, please remember to enclose a self-addressed envelope with postage that is appropriate for the country to which you're writing.

Send typed additions, corrections, and deletions for this list to:

**COMPUTE!** Publications P.O. Box 5406 Greensboro, NC 27403 Attn: Commodore User Groups

#### **User Group Notes**

The Central Dakota Commodore Club's new address is Rt. 3, Captain Leach Dr. #12, Mandan, ND 58554.

The Champaign-Urbana Commodore Users Group's new address is 802 N. Parke St., Tuscola, IL 61935

The Tulsa Area Commodore User's Group (TACUG) has a new address: 2851 East 21st Place, Tulsa, OK 74114.

The Crossroads Commodore User's Group has changed its address to 609 Cambridge, Victoria, TX 77901.

#### **New Listings**

CALIFORNIA Commodore Hayward Users Group, P.O. Box 2072, San Leandro, CA 94577

#### ILLINOIS

Pros and Newcomers in Commodore (PANIC), c/o Vermilion County ESDA, 2 E. South St., Danville, IL 61832

# LOUISIANA

Acadiana Commodore Computer Club (ACCC), P.O. Box 31412, Lafayette, LA 70503

#### MISSOURI

Columbia Commodore Users, P.O. Box 7633, Columbia, MO 65205

#### NEW JERSEY

Garden State Commodore User Group, 89 Stratford Rd., Tinton Falls, NJ 07724

Hunterdon Commodore Users Group, P.O. Box 724, Flemington, NJ 08822

# NEW YORK

St. Francis College Microcomputer Users' Group, Microcomputer Center, 180 Remsen St., Brooklyn, NY 11201

#### OHIO

Cuyahoga Falls Commodore Club, P.O. Box 3025, Cuyahoga Falls, OH 44225

## TEXAS

General Users Group (GUG), P.O. Box 3348, Stinnett, TX 79083

#### WEST VIRGINIA

Mid-Ohio Valley Commodore Club, Inc. (MOVCC), P.O. Box 2222, Parkersburg, WV 26101-2222

# Outside The U.S.

AUSTRALIA Yarra Valley Commodore Users Group, P.O. Box 176, Lilydale, Vic., 3140, Australia

#### BRAZIL

Curitiba Commodore Club (C.C.C), Rua Adolfo Stedile, 52, Bom Retiro, 80.520, Curitiba, Parana, Brasil

#### FINLAND

CSI, c/o Christer Nybergh, Ylapellontie 1.as.l., 39500 Ikaalinen, Finland

#### **DUST COVERS** CUSTOM MADE TO FIT HEAVY 32-oz. VINYL ANTI-STATIC \* EXTENDS EQUIPMENT LIFE \* Choice of Colors Light Tan or Brown COMPUTERS PRINTERS 8.00 C-MPS/803, C-1520 ... C-64; Plus 4 C-128 13.00 Panasonic 1090/91 .... 13.00 Gemini 10 & Star 10's 13.00 C-128 5.00 Datassette (C2N) 5.00 Amiga 1000 11.00 (W/Amiga Man. Stackel) 28.00 Keyboard only 7.00 Atori 800XL 130XE 10.00 Atori 520 ST 14.00 Gemini 15 & Star 15's 16.00 Okidata 92 Okidata 120/192 Okidata 120/192 Okimate 10/20 Epson MX/FX/RX80 Epson LX80/C-1000 Saikosha SP-1000 Comrex 220 13.00 8.00 520 Keyboard (only) 10.00 IBM PC/XT 28.00 13.00

13.00

520 Keyboard (only) 10.00	Epson LX80/C-1000 13.00
IBM PC/XT28.00	Seikosha SP-1000 13.00
IBM 5051 Keyboord 8.00	Comrex 220 13.00
(Dimensions Required	C'ltoh 7500 13.00
for IBM Clones)	Citizen MSP 10 13.00
	Atari 1027 13.00
DISK DRIVES	C/DPS 1101 16.00
C-1541, C-1571 8.00	
Amiga 31/2" D/Drv 8.00	MONITORS
Amiga 5¼" D. Drv 9.00	C-1702, BMC Color
Indust GT, MSD SD-1 8.00	C-1902/Amiga
MSD SD-2 10.00	Amdek 500-700
Enhancer 2000 8.00	Teknika MJ 10/2219.00
FSD-1 8.00	CM-141 (C-1802) 19.00
Atori 1050 8.00	Gold Star 13" Color
	Thompson CM 365-66 19.00
VIDEO RECORDERS	C-1902A/Magnyx 40 19.00
State Make & Model	Magnavox 80 19.00
Include Dimensions	NEC 1225 19.00
	Taxan 220 19.00
PRINTERS	Sakata SC-100 19.00 Zenitth 122/123 19.00
C-1525/MPS 801 10.00	Zenitth 122/123 19.00

19.00 Order by stating MAKE, MODEL and COLOR CHOICE - TAN or BROWN with check or money order plus \$1.50 per item (\$4.50 max.) shipping and handling (Foreign air extra). Calif. Res. Include 6.5% State Tax.

> SPECIAL COVERS WILL BE MADE TO YOUR DIMENSIONS. SEND YOUR REQUIREMENTS FOR OUR LOW PRICE QUOTES.

> Crown Custom Covers 9606 SHELLYFIELD RD., Dept. A DOWNEY, CA 90240 (213) 862-8391



INDIANA RESIDENTS ADD 55 NALES TAX

# A Gateway To Machine Language

Richard Mansfield, Senior Editor

If you're thinking about learning—or starting to explore—machine language, here's an effective approach to this powerful and fascinating programming language. This small dictionary, arranged alphabetically, includes all the major BASIC commands. If you need to accomplish something in machine language—TAB, for example—look it up in this article to see how it's done. If you already understand BASIC, you'll find this an efficient way to quickly grasp the fundamentals of machine language, your computer's own native tongue. Excerpted from 128 Machine Language for Beginners (COMPUTE! Books, 1986), some of the information here is 128-specific, but most applies directly to any Commodore computer.

The following machine language (ML) equivalents for BASIC commands represent only one of several possible solutions to each programming goal. There are usually many ways in ML to accomplish a given task because ML is so much freer than BASIC. Of these choices, one might work faster, one might take up less memory, and one might be easier to program and understand. For this article, example routines were selected to favor those which are easier to program and understand.

In any case, at ML's extraordinary speeds, and with the large amounts of RAM memory available to today's computerists, it will be rare that you will need to opt for velocity or memory efficiency.

# CLR

In BASIC, this clears all variables. Its primary effect is to reset pointers. It is a somewhat abbreviated form of NEW since it does not "blank out" your program as NEW does.

CLR, in fact, is rarely used.

We might think of CLR, in ML, as the *initialization* phase of a program which erases (fills with zeros) the memory locations you've set aside to hold your ML flags, pointers, counters, and so on.

Before an ML program runs, you will usually want to be sure that some of its variables are set to zero. If they are in different places in memory, you will need to zero them individually:

2000	LDA	#\$0	
2002	STA	\$1990	Put zero into one of the
			"variables."
2005	STA	\$1994	Zero another byte which needs to
			be initialized.

On the other hand, if you've put all your variables together at the end of your ML program, the job is easy: Just loop through the list, putting zero in each variable. BASIC sets up a group of its variables (pointers) in zero page, so you can use a loop to zero them out:

2000	LDA	#\$0	
2002	LDY	#\$0F	Y will be the counter. There are 15 bytes to zero out in this example.
2004	STA	\$199,Y	The highest of the 15 bytes.
2007	DEY		g
2008	BNE	\$2004	Let Y count down to zero, BNEing until Y is zero, then the Branch if Not Equal will let the program fall through to the next instruction at \$200A.

# CONT

This BASIC command allows your program to pick up where it left off after a STOP command. You might want to look at STOP, below. In ML, you can't usually get a running program to stop with the RUN/STOP key. If you like, you can write a subroutine which checks to see if a particular key is being held down on

#### the keyboard and, if it is, BRK:

3000	JSR	\$FFE4;	Routine to get the key currently pressed.
3003	BEQ	3000;	If nothing is currently pressed, keep looking.
3005	СМР	#13	This is the RETURN key on your machine, but you'll want to CMP here to the value that appears in the "currently pressed" byte for the key you select as your "stop" key. It could be any key. If you want to use A for your "stop" key, try CMP #\$41.
3007	BNE	\$300A	If it's not your target key, jump to RTS.
3009	BRK		If it is the target, BRK
300A	RTS		back to the routine which called this subroutine.

However, the above routine *requires* that some key be pressed. It will keep branching back to 3000 until someone touches a key. This is the kind of input you would use when you had printed a menu and wanted the program to pause until a selection was made.

There is, however, a location in zero page, the byte at \$D4 on the 128, \$CB on the 64, which detects keypresses on the fly. You could LDA \$D4:CMP #10:BEQ FOUNDA (FOUNDA is the label you gave a routine that does something whenever the user presses the A). Notice that the code for the letter *A* has a value of ten here. Unlike a JSR \$FFE4, the value returned from location \$D4 is not regular ASCII. It's a different code, the "keyboard matrix code," and there's no use learning it or having a chart of it. Carriage return is 1, the letter *A* is 10; when no key is pressed, \$D4 contains an 88 (the 64's \$CB contains, appropriately, a 64). If you need to know sometime what value will be in \$D4 for a particular keypress, just look at \$D4 via BASIC with this simple program:

#### 10 PRINT PEEK(212);:GOTO 10:REM USE PEEK(203) ON THE 64

and then press the key you're interested in.

Now back to CONT, the matter at hand. The 8502 or 6502 chips place the program counter (plus two) on the stack after a BRK. A close analogy to BASIC is the placement of BRK within ML code to cause a halt to program execution. Then, after examining registers or variables or *buffers* (places that hold input or output before it's received or sent), you can restart your program by using the monitor G (go) command. G is the equivalent of CONT.

#### DATA

In BASIC, DATA announces that the items following the word DATA are to be considered pieces of information (as opposed to being thought of as parts of the program). That is, the program will probably *use* this data, but the data elements are not BASIC commands.

In ML, such a zone of "nonprogram" is called a *table*. It is unique only in that the program counter never starts trying to run through a table to carry out instructions. This never happens because you never transfer program control, using JMP, JSR, or a branching instruction, to anything within a table. (This is similar to the way that BASIC slides right over DATA lines.)

There are no meaningful instructions inside a table.

To keep things simple, tables of data are usually stored together either above or below the program. Usually, tables are stored above, at the very end of the ML program (see figure below).

Tables can hold messages that are to be printed to the screen, hold variables, hold flags (temporary indicators), and so on. If you disassemble your BASIC in ROM, you'll find the words STOP, RUN, LIST, and so forth, gathered together in a table. You can suspect a data table when your disassembler starts giving lots of ??? error messages. It cannot find groups of meaningful opcodes within tables.

#### Typical ML Program Organization

DATA	Bottom of Memory
INITIALIZATION	Start of ML Program
MAIN LOOP	
SUBROUTINES	ne perint parties and
DATA	and the second second
	Figur bile rent santave be
the state of the state	a constant sector die San de
Reference and a start of the	a strategick and a state of a

#### DIM

With its automatic string handling, array management, and error messages, BASIC makes life easy for the programmer.

The price you pay for this hand holding is that it slows down the program when it's run. In ML, the DIMensioning of space in memory for variables is not explicitly handled by the computer. You must make a note that you are setting aside memory from \$6000 to \$6500, or whatever, to hold variables. It helps to make a simple map of this "dimensioned" memory so that you know where permanent strings, constants, variable strings, and variables, flags, and so on, are *within* the dimensioned zone. Because this set-aside memory will not contain meaningful ML instructions, it is generally placed at the end of the actual ML program.

A particular chunk of memory (where, and how much, is up to you) is reserved; that's all. There are no ML instructions which set aside the memory. That's why it's best to place tables at the end of your program. This way, they can be enlarged conveniently without affecting any other part of the program.

#### END

There are several ways to make a graceful exit from ML programs. You can JMP to the "warm start" address (\$4003). Or you can go to the "cold start" address (\$4000).

If you went into the ML *from* BASIC with a SYS, you can return to BASIC with an RTS. Recall that every-JSR matches up with its own RTS. Every time you use a

JSR, it shoves its "return here" address onto the top of the stack. If the computer finds another JSR (before any RTS), it will shove another return address on top of the first one. So, after two JSRs, the stack contains two return addresses. When the first RTS is encountered, the top return address is lifted from the stack and put into the program counter so that the program returns control to the current instruction following the most recent JSR.

When the next RTS is encountered, it pulls *its* appropriate return (waiting for it on the stack), and so on. The effect of a SYS from BASIC is like a JSR from within ML. The return address to the correct spot *within BASIC* is put on the stack. In this way, if you are within ML and there is an RTS (without any preceding JSR), what's on the stack will be a return-to-BASIC address left there by SYS when you first went into ML.

Another way to END is to put a BRK in your ML code. This drops you into the machine's monitor on the 128 (there is no internal monitor on the 64). Normally, you use BRKs during program debugging. When the program is finished, though, you would not want this ungraceful exit any more than you would want to end a BASIC program with STOP.

In fact, many ML programs, if they stand alone and are not part of a larger BASIC program, never end at all. They are an endless loop. The main loop just keeps cycling over and over. A game will not end until you turn off the power. After each game, you see the score and are asked to press a key when you are ready for the next game. Arcade games which cost a quarter will ask for another quarter, but they don't end. They go into "attract mode." The game graphics are left running onscreen to interest new customers.

An ML word processor will cycle through its main loop, waiting for keys to be pressed, words to be written, format or disk instructions to be given. Here, too, it is common to find that the word processor takes over the machine, and you cannot stop it without turning the computer off. Among other things, such an endless loop protects software from being pirated. Since it takes control of the machine, this makes it harder for someone to save it or examine it once it's in RAM. Some such programs are "autobooting" in that they start themselves running as soon as they are loaded into the computer.

BASIC, itself an ML program, also loops endlessly until you power down. When a program is running, all sorts of things are happening. BASIC is an *interpreter*, which means that it must look up each word (like INT) it comes across during a RUN (interpreting, or *translating*, its meaning into machine-understandable JSRs). Then, BASIC executes the correct sequence of ML actions from its collection of routines.

In contrast to BASIC RUNs, BASIC spends 99 percent of its time waiting for you to *program* with it. This waiting for you to press keys is its endless loop, a tight, small loop indeed.

It would look like our "which key is pressed?" routine:

2000 LOOP LDA \$D4; THE "WHICH KEY IS BEING PRESSED" LOCATION 2002 CMP #88; IF 88, KEEP LOOPING 2004 BEQ LOOP If there is an 88 in \$D4, this means that no key has been pressed. So, we keep looping until the value in address \$D4 is something other than 88. This setup is similar to INPUT in BASIC because not only does it wait until a key is pressed, but it also leaves a unique value of the key in the accumulator when it's finished.

#### FOR-NEXT

Everyone has had to use delay loops in BASIC (FOR T = 1 TO 1000: NEXT T) which are also tight loops, sometimes called do-nothing loops because nothing happens between the FOR and the NEXT except the passage of time. For example, when you need to let the user read something on the screen, it's sometimes easier just to use a delay loop than to say, "When finished reading, press any key."

In any case, you'll sometimes need to use delay loops in ML just to *slow ML itself down*. In a game, the ball can fly across the screen. It can get so fast, in fact, that you can't see it. It just "appears" when it bounces off a wall. And, of course, you'll need to use loops in many other situations. Loops of all kinds are fundamental programming techniques.

In ML, you don't have that convenient little counter (T in the BASIC FOR-NEXT example above) which decides when to stop the loop. When T becomes 1000, go to the instructions beyond the word NEXT. Again, you must set up and check your *counter variable* by yourself.

If the loop is going to be smaller than 255 cycles, you can use the X register as the counter—Y is saved for the very useful *indirect indexed* addressing. Anyway, by using X, you can count down from 200 to 0:

2000 LDX #200 (or \$C8 hex) 2002 DEX 2003 BNE \$2002

For loops involving counters larger than 255, you'll need to use two bytes to count down, one going from 255 to 0 and then clicking (like a gear) the other (more significant) byte.

To count to 512:

2000	LDA	#\$2	
2002	STA	\$6000	Put the 2 into address 6000, our
			MSB, most significant byte,
			counter.
2005	LDX	#\$0	Set X to 0 so that its first DEX will
			make it 255. Further DEXs will
			count down again to 0, when it
			will click the MSB down from 2 to
			1 and then finally to 0.
2007	DEX		
2008	BNE	\$2007	
200A	DEC	\$6000	Click the number in address 6000
			down 1.
200D	BNE	\$2007	

Here we used the X register as the LSB (least significant byte) and address 6000 as the MSB. Why use address 6000? Why not? Use any RAM byte you want that won't interfere with other things going on in the computer. In practice, you'll want to set aside a byte in your tables at the end of your ML program to be sure that it's not going to interfere with something. See DATA above for a discussion of tables. We could use addresses \$FA and \$FB to hold the MSB/LSB if we wanted. This is commonly useful because then address \$FA (or some available, two-byte space in zero page) can be used for LDA (\$FA),Y. You would print a message to the screen using the combination of a zero-page counter and LDA (zero-page address),Y.

#### FOR-NEXT-STEP

Here you would just decrease your counter (usually X or Y) more than once. To create FOR I = 100 TO 1 STEP -2 you could use:

2000	LDX	#100
2002	DEX	
2003	DEX	
2004	BNE	\$2002

For larger numbers you create a counter which uses two bytes, working together, to keep count of the events. Following our example above for FOR-NEXT, we could translate FOR I = 512 TO 0 STEP -2:

2000	LDA	#\$2		10
2002	STA	COUNTER	This is going to hold our MSB.	
2005	LDX	#\$0	X is holding our LSB.	Th
2007	DEX		enter some regulation og deserver alle	110
2008	DEX		Here we click X down a second	
			time, for $-2$ .	
2009	BNE	\$2007		
200B	DEC	COUNTER		
200E	BNE	\$2007		
COUN	NTER .	BYTE 0; A sin	ngle byte set aside in our	
Tab	les		A REAL PROPERTY AND A REAL PROPERTY.	

To count up, use the CoMPare instruction. FOR I = 1 TO 50 STEP 3:

LDX	#\$0
INX	
INX	
INX	
CPX	#50
BCS	\$2002
	INX INX INX CPX

For larger STEP sizes, you can use a *nested loop* within the larger one. This would avoid a whole slew of INXs. To write the ML equivalent of FOR I = 1 TO 50 STEP 10:

2000	LDX	#\$0
2002	LDY	#\$0
2004	INY	
2005	CPY	#\$0A
2007	BNE	\$2004
2009	CPX	#\$32
200B	BCS	\$2002

# GET

Every computer must have that important "which key is being pressed?" address, where it holds the value of a character typed in from the keyboard. To GET, you create a very small loop which tests this address. See a complete description of this technique under CONT above.

#### GOSUB

This is nearly identical to the command GOSUB inBA-SIC. Use JSR \$NNNN and you will go to a subroutine at address NNNN instead of a line number as in BASIC.

We could use addresses \$FA and \$FB to hold the (NNNN just means that you can substitute any hex number for the NNNN that you want to. This is a form of math shorthand.)

*Parameters* are the number or numbers handed to a subroutine to give it information it needs. Quite often, BASIC subroutines work with the variables already established within the BASIC program. In ML, though, managing variables is up to you. Subroutines are useful because they can perform tasks repeatedly without needing to be written into the body of the program each time the task is to be carried out. Beyond this, they can be *generalized* so that a single subroutine can act in a variety of ways, depending upon the variable (the parameter) which is passed to it.

A delay loop to slow up a program could be general in the sense that the amount of delay is handed to the subroutine each time. The delay can, in this way, be of differing durations, depending on what it gets as a parameter from the main routine.

Let's say that we've decided to use address \$40 to pass parameters to subroutines. We could pass a delay of five cycles of the loop by:

The Main Program	2002	LDA STA JSR	and the second se	
	•			
	•			
	5000	DEC	\$40	
	5002	BEQ	\$500C	If address \$40 has counted all the way down from 5 to 0, RTS back to the main program.
	5004	LDY	#\$0	1.0
	5006	DEY		
The Subroutine	5007	BNE	\$5006	
	5009 500C		\$5000	

A delay which lasted twice as long as the above would merely require a single change to the calling routine: 2000 LDA #\$0A.

#### GOTO

In ML, you use the JMP instruction. JMP is like JSR, except the address you leap away from is not saved anywhere. You jump, but cannot use an RTS to find your way back.

There are two basic kinds of branching in computing. A *conditional* branch would be CMP #0:BEQ 5000. The condition of equality is tested by BEQ, Branch if EQual. BNE tests a condition of inequality, Branch if Not Equal. Likewise, BCC (Branch if Carry is Clear) and the rest of these branches are testing conditions within the program.

GOTO and JMP do not depend on any conditions within the program, so they are *unconditional* branches. The question arises when you use a GOTO: Why did you write a part of your program that you must *always* (unconditionally) jump over? GOTO and JMP are sometimes used to patch up a program, but used without restraint, they can make your program hard to understand later. On the other hand, JMP can many times be the best solution to a programming problem. In fact, it is hard to imagine ML programming without it.

One additional note about JMP: It makes a program nonrelocatable. If you later want to move your whole ML program to a different part of memory, all the JMPs (and JSRs) need to be checked to be sure they aren't pointing to addresses which are no longer correct. (JMP or JSR into your BASIC ROMs will still be the same, but not those which are targeted to addresses within the ML program.)

2000	JMP	\$2005
2003	LDY	#\$3
2005	LDA	#\$5

If you moved this little program up to \$5000, everything would survive intact and work correctly except the JMP \$2005. It would still say to jump to \$2005, but it should say to jump to \$5005, after the move. You have to go through with a disassembly and check for all these incorrect JMPs. To make your programs more "relocatable," you can use a special trick with unconditional branching which *will* move without needing to be fixed:

2000	LDY	#\$0	
2002	BEO	\$2005	Since we just loaded Y with a
2004	NOP		zero, this Branch if EQual to zero instruction will always be true and cause a pseudo-JMP.
	7.000	11.00	
2005	LDA	#\$5	

Your monitor includes a "moveit" routine, invoked with T (Transfer), which will take an ML program and relocate it somewhere else in memory for you. You can go into the monitor and type T 2000 2006 5000 (you give the monitor these numbers in hex). The third number is the target address. The first and second are the start and end of the program you want to move.

The best solution to relocatability, however, is an assembler like LADS. (*Editor's note: LADS is a label-based assembler included with* 128 Machine Language For Beginners.) With it, you never JMP to actual addresses; rather, you JMP or JSR or branch to labels. This way, relocating your program couldn't be simpler. You just change the start address with \*= and reassemble. Everything is taken care of and the program reassembles to the new location flawlessly. With LADS, the example above is written like this:

#### 100 JMP NEXTROUTINE 110 LDY #3 120 NEXTROUTINE LDA #5

(The numbers at the left are not addresses; they are line numbers for your convenience when writing the program, and they have no effect on the resulting ML code after assembly.)

# **IF-THEN**

This familiar and fundamental computing structure is accomplished in ML by combining the CMP instruction with BNE or any other conditional branch: BEQ, BCC, and so forth. Sometimes, the IF half isn't even necessary. Here's how it would look:

2000	LDA	\$57	What's in address \$57?
2002	CMP	#\$0F	Is it \$0F, 15 decimal?

Often, though, your flags are already set by an action, making the CMP unnecessary. For example, if you want to branch to \$200D if the number in address \$57 is zero, just LDA \$57:BEQ \$200D. This works because the act of loading the accumulator will affect the status register flags. You don't need to CMP #0 because the zero flag will be set if a zero was just loaded into the accumulator. It won't hurt anything to use a CMP, but you'll find many cases in ML programming where you can shorten and simplify your coding if you wish to. As you gain experience, you will see these patterns and learn what affects the status register flags.

## INPUT

This is a series of GETs, echoed to the screen as they are typed in, which end when the typist hits the RE-TURN key. The reason for the echo (the symbol for each key typed is reproduced on the screen) is that few people enjoy typing without seeing what they've typed. This also allows for error correction using cursor control keys or DELETE and INSERT keys. To handle all of these actions, an INPUT routine must be fairly complicated. We don't want, for example, the DELETE to become a character within the string. We want it to act immediately on the string being entered during the INPUT, to erase a mistake.

Our INPUT routine must also be smart enough to know what to add to the string and what keys are intended only to modify it. Here is the basis for constructing your own ML INPUT. It simply receives a character from the keyboard, prints it to the screen, and ends when the RETURN key is pressed. We'll write this INPUT as a subroutine. That simply means that when the 13 (ASCII for carriage return) is encountered, we'll perform an RTS back to a point just following the main program address which JSRed to our INPUT routine. Let's do it in the LADS source code format, with line numbers instead of addresses:

10 *= \$B00	
20.5	
30.0	
40 LOOP JSR \$FFE4:BEQ LOOP;	If we got a zero, no key had been pressed.
50 JSR \$FFD2;	Print the character to the screen.
60 CMP #13;	Is it a carriage return?
70 BNE LOOP;	If not, return for more keypresses.
80 RTS;	Otherwise return to the calling routine.

If you try this out, you'll notice that even the cursor keys and delete, screen clear, and so forth, work correctly. This is because when you JSR \$FFD2 (PRINT), it is just as if you printed any character from BASIC (with cursor control codes embedded in a string). However, if we wished, we could make this IN-PUT routine much more complex. As it stands, it will hold the string on the screen only. To save the string, you would need to store it in some buffer of yours in addition to its appearing on the screen. Nonetheless, if you're going to store the string into some safe location where you are keeping string variables, you'll need to refuse to store such things as the delete character or your stored string will be corrupted because it will include that delete. Or you might want to prevent the user from hitting a key like carriage return. In that case, just CMP #13:BEQ LOOP so that nothing is echoed to the screen or stored in your string when the user tries to enter that particular key.

The great freedom you have with ML is that you can redefine anything you want. You can *softkey*: define a key's meaning via software (have any key perform any task you want). You might even decide to use the \$ key to DELETE.

Along with this freedom goes the responsibility for organizing, writing, and debugging these routines.

# LET

Although this word is still available on most BASICs, it is a holdover from the early days of computing. It is supposed to remind you that statements like LET NAME = NAME + 4 is an *assignment* of a value to a variable, not an algebraic equation. The two numbers on either side of the equal sign, in BASIC, are not intended to be equal in the algebraic sense. Most people write NAME = NAME + 4 without using LET. The function of LET applies, though, to ML as well as to BASIC: Values must be assigned to variables.

In the 128, for example, where the RAM bank can change depending on how you configure the computer, there has to be a place where we can find out which bank is the current bank. Address \$FF00 holds this information.

Likewise, a program will sometimes require that you *assign* meanings to string variables, counters, and the like. This can be part of the initialization process, the tasks performed before the real program, your main routine, gets started. Or it can happen during the execution of the main loop. In either case, there has to be an ML way to establish, to *assign*, variables. This also means that you must have zones of memory set aside to hold these variables unless, like the bankswitching location, the computer has already defined a variable's address. Normally, you will store your variables as a group at the end of an ML program.

For strings, you can think of LET as the establishment of a location in memory. In our INPUT example above, we might have included an instruction which would have sent the characters from the keyboard to a table of strings as well as echoing them to the screen. If so, there would have to be a way of managing these strings.

In general, you will probably find that you program in ML using somewhat fewer variables than in BASIC. There are three reasons for this:

1. You will probably not write many programs in ML like databases where you manipulate hundreds of names, addresses, and so forth. It might be somewhat inefficient to create an entire database management program, an inventory program for example, in ML. Keeping track of the variables would require careful programming.

The value of ML is its speed of execution, but its drawback is that it requires more precise programming and, at least for beginners, can take more time to write. So, for an inventory program, you could write the bulk of the program in BASIC and simply attach ML routines for *sorting* and *searching* tasks within the program where high speeds are desirable.

2. The variables in ML are often handled within a series of instructions (not held elsewhere as BASIC variables are). FOR I = 1 TO 10 : NEXT I becomes, in ML, LDY #1:INY:CPY #10:BNE.

Here, the BASIC variable is counted for you and stored outside the body of the program. The ML "variable," though, is counted by the program itself. ML has no *interpreter* which handles such things. If you want a loop, you must construct all of its components yourself.

3. In BASIC, it is tempting to assign values to variables at the start of the program and then to refer to them later by their variable names, as in 10 BALL = 79. Then, anytime you want to PRINT the BALL to the screen, you could say, PRINT CHR\$(BALL). Alternatively, you might define it this way in BASIC: 10 BALL\$ = "O". In either case, your program will later refer to the word BALL. In this example we are assuming that the number 207 will place a ball character on your screen (the letter *O*).

In ML we can use variable names precisely the same way if we are programming with an advanced assembler like LADS. However, with an elementary assembler, you will just LDA #207, STA (screen position) each time. Some people like to put the 207 into their zone of variables (that arbitrary area of memory set up at the end of a program to hold tables, counters, and important addresses). They can pull it out of that zone whenever it's needed. That is somewhat cumbersome, though, and slower. You would LDA 1015, STA (screen position), assuming you had put a 207 into this "ball" address, 1015, earlier.

Obviously, a value like BALL will always remain the same throughout a program. The ball will look like a ball in your game, whatever else happens. So, it's not a true variable; it does not *vary*. It is constant. A true variable *must* be located in your "zone of variables," your variable *table*.

It cannot be part of the body of your program itself (as in LDA #207) because it will change. You don't know when writing your program what the variable will be. So you can't use *immediate mode* addressing because it might not be a #207. You have to LDA 1015 from within your table of variables.

Elsewhere in the program you'll have programmed one or more STA 1015 or INC 1015 instruction, or some other manipulation of this address, which keeps updating this variable. In effect, ML makes you responsible for setting aside areas which are safe to hold variables if you are using the monitor assembler. What's more, you have to remember the addresses and update the variables in those addresses whenever necessary. This is why it is so useful to keep a piece of paper next to you when you are writing ML using the monitor. The paper lists the start and end addresses of the zone of variables, the table. You write down the specific address of each variable as you write your program.

#### LIST

This is done via a disassembler. It will not have line numbers (though, again, advanced assembler packages like LADS do allow line numbers). You will see the address of each instruction in memory. You can look over your work and plan debugging strategies, where to set BRKs into problem areas, and so on. The most common way to list and check your work, however, is to read over the source code. This does not require a disassembler. You write LADS source code as if it were a BASIC program and, thus, can LIST it and modify it as if it were a BASIC program. There is a subtle difference between studying source code and studying object code (via disassembly). The former is most useful for making modifications and for locating the more obvious bugs. The latter is useful when you need to patiently track down those last few stubborn bugs that no amount of reading over the source code seems to uncover.

## LOAD

The method of saving and loading an ML program varies from computer to computer. You have two options: loading from within the monitor or from BASIC. When you finish working on a program, or a piece of a program, on the mini-assembler, you will know the starting and ending addresses of your work. Using these, you can save to disk or tape using the S monitor command (see SAVE below). To load, the simplest way is just to L "FILENAME",1 (for tape) or ,8 (for disk). You can also load ML when you're in BASIC mode by BLOAD. With both the monitor's L and BASIC's BLOAD commands, you can reassign your ML routine to a different target address (see your manual). However, this will not adjust the JSRs, and so on, so you haven't really relocated the program, and it probably would not run at the new location. To truly relocate it, you need to change the start address \*= and reassemble it with LADS. However, loading in a version of your ML program to a different location with the L command and then loading in another version in its normal location does allow you to compare them with the monitor's C command.

# NEW

In Microsoft BASIC, this has the effect of resetting some pointers which make the machine think that you are going to start over again. The next program line you type in will be put at the "start-of-a-BASIC-program" area of memory. Some computers, the Atari for example, even wash memory by filling it with zeros. There is no special command in ML for NEWing an area of memory, though the monitor has a "fill memory" option which will fill an area of memory as large as you want with whatever value you choose.

The reason that NEW is not found in ML is that you do not always write your programs in the same area of memory as you do in BASIC, building up from some predictable address. You might have a subroutine floating up in high memory, another way down low, your table of variables at the end, and your main program in the middle. Or you might not. We've been using \$2000 as our starting address for many of the examples in this book and \$5000 for subroutines, but this is entirely arbitrary.

To "NEW" in ML, just start assembling over the old program.

Alternatively, you could just turn the power off and then back on again. This would, however, have the disadvantage of wiping out your assembler along with your program.

## **ON-GOSUB**

In BASIC, you are expecting to test values from among a group of numbers: 1, 2, 3, 4, 5, .... The value of X must fall within this narrow range: ON X GOSUB 100, 200, 300, ... (X must be 1 or 2 or 3 here). In other words, you could not conveniently test for widely separated values of X (18, 55, 220).

Using CMP, you can perform a multiple branch test: 2000 LDA \$96 Get a value, perhaps input from the keyboard. 2002 CMP #\$50 Decimal 80 2004 BNE \$2009 2006 JSR \$5000 Where you would print "hot," following our example of CASE. 2009 CMP #\$64 Decimal 100 200B BNE \$2011 Print "very hot" 200D JSR \$5020 2010 CMP #\$78 Decimal 120 2012 BNE \$2017 2014 JSR \$5030 Print "intolerable"

This illustrates one way that bugs get into ML-by not cleanly entering and leaving subroutines. The potential problem here is triggering the CMPs more than once. Since you are JSRing and then will be RTSing back to within the multiple branch test above, you will have to be sure that the subroutines up at \$5000 do not change the value of the accumulator. If the accumulator started out with a value of \$50 and, somehow, the subroutine at \$5000 left a \$64 in the accumulator, you would print "hot" and then also print "very hot." One way around this would be to put a zero into the accumulator before returning from each of the subroutines (LDA #\$0). This assumes that none of your tests, none of your cases, responds to a zero.

# **ON-GOTO**

This is more common in ML than the ON-GOSUB structure above. It eliminates the need to worry about what is in the accumulator when you return from the subroutines. Instead of RTSing back, you jump back, following all the branch tests.

2000	LDA	\$96		
2002	CMP	#\$50		
2004	BNE	\$2009		
2006	JMP	\$5000	Print "hot"	
2009	CMP	#\$64		
200B	BNE	\$2010		
200D	JMP	\$5020	Print "very hot"	
2010	CMP	#\$78	all start as here here and in a	
2012	BNE	\$2017		
2014	JMP	\$5030	Print "intolerable"	

Instead of RTS, each of the subroutines will JMP back to \$2017, which lets the program continue without accidentally "triggering" one of the other tests with something left in the accumulator during the execution of one of the subroutines.

# PRINT

You could print out a message in the following way:

2000	LDY	#\$0	
2002	LDA	#72	The letter H
2004	STA	\$0400,Y	An address on the screen
2007	INY	and the second second	
2008	LDA	#69	The letter E
200A	STA	\$0400,Y	
200D	INY		
200E	LDA	#76	The letter L
2010	STA	\$0400,Y	
2013	INY		
2014	LDA	#76	The letter L
2016	STA	\$0400,Y	
2019	INY	deraw 3	
201A	LDA	#79	The letter O
201C	STA	\$0400,Y	
1	arias.	Sector Sector	

But this is clearly a clumsy, memory-hungry way to go about it. In fact, it would be absurd to print out a long message in this fashion. The most common ML method involves putting message strings into a data table and ending each message with a zero. Zero is never a printing character in computers; to print the *number* zero, you use 176: LDA #\$30, STA \$0400. So, true zero (not the code for the character 0) can be used as a *delimiter* (a signal that something has ended) to let the printing routine know that you've finished the message. In a data table, we first put in the message "hello":

1000	\$48	H	
1001	\$45	E	
1002	\$4C	L	
1003	\$4C	L	
1004	\$4F	0	
1005	\$00		The delimiter
1006	\$48	H	
1007	\$49	I	Another message
1008	\$00		Another delimiter

Such a message table can be as long as you need; it holds all your messages and they can be used again and again:

2000	LDY	#\$0	
2002	LDA	\$1000,Y	
2005	BEQ	\$200F	If the zero flag is set, it must mean that we've reached the delimiter, so we branch out of this printing routine.
2007 200A	STA INY	\$0400,Y	Put it on the screen.
200B	JMP	\$2002	Go back and get the next letter in the message.
200F			Continue with the program.

Had we wanted to print HI, the only change necessary would have been to put \$1006 into the LDA at address \$2003. To change the location on the screen that the message starts printing, we could just put some other address into \$2008. The message table, then, is just a mass of words, separated by zeros, in RAM memory.

The fastest way to print to the screen, especially if your program will be doing a lot of printing, is to create a subroutine which will print any of your messages. It can use some bytes in zero page (addresses 0–255) to hold the location of the message within your table of data.

To put an address into zero page, you will need to put it into two bytes. Addresses are too big to fit into one byte. With LADS, you can use the #< and #> pseudo-ops to extract the LSB and MSB of a label and thus store the address of your message into a zero page pointer:

10 MSGADDRESS = 56 20 SCREEN = \$0400 100 LDA #<MESSAGE:STA MSGADDRESS; set up pointer 110 LDA #>MESSAGE:STA MSGADDRESS+1 120 JSR PRINTMSG; go to universal print subroutine 500 PRINTMSG LDY #0:LOOP LDA

(MSGADDRESS),Y:BEQ END:STA SCREEN,Y 510 STA SCREEN,Y:INY:JMP LOOP

520 END RTS

First, you split the hex number in two. The left two digits, \$10, are the MSB (most significant byte) and the right digits, \$00, make up the LSB (least significant byte). If you are going to put this target address into zero page at 56 (decimal):

2000	LDA	#\$00	LSB
2002	STA	\$56	
2004	LDA	#\$10	MSB
2006	STA	\$57	
2008	JSR	\$5000	Printout subroutine
5000	LDY	#\$0	
5002	LDA	(\$56)Y	
5004	BEQ	\$5013	If zero, return from subroutine
5006	STA	\$0400,Y	to screen.
5009	INY		
500A	JMP	\$5002	
500D	RTS		

One drawback to this PRINT subroutine we've constructed is that it will always print any messages to the same place on the screen. That \$0400 is frozen into your subroutine. Solution? Use another zero page pair of bytes to hold the screen address. Then, your calling routine sets up the message address as above, but also goes on to specify a screen address as well.

The 128's screen, in 40-column mode, starts at \$0400 (1024 decimal), so you will want to put 0 and 4 into the LSB and MSB respectively for your screen pointer.

2000	LDA	#\$00	LSB
2002	STA	\$56	Set up message address
2004	LDA	#\$10	MSB
2006	STA	\$57	
2008	LDA	#\$0	LSB
200A	STA	\$58	We'll just use the next two bytes in zero page above our message address for the screen address.
200C	LDA	#\$4	MSB
200E	STA	\$59	
2010	JSR	\$5000	
5000	LDY	#\$0	
5002	LDA	(\$56)Y	

2017

5004 5006	BEQ STA	The second second	If zero, return from subroutine to screen.
5009	INY		
500A	JMP	\$5002	
500D	RTS		
	-	the same and	the set of the second set of the second s

The easiest way to print messages to particular places on the screen, however, is to use the 128's builtin BASIC PRINT routine to send the characters, one by one, each to the next cursor position onscreen. The built-in routine updates and keeps track of the current cursor position for you. So, you can get around having to keep a screen pointer in zero page this way. In the example immediately above, just replace line 5006 with JSR \$FFD2 (the 128's PRINT routine) and remove lines 2008–200E.

# READ

There is no reason for a *read*ing of data in ML. Variables are not placed into "DATA statements." They are entered into a table when you are programming. The purpose of READ, in BASIC, is to assign variable names to raw data, or to take a group of data and move it somewhere, or to manipulate it into an array of variables. These things are handled by you, not by the computer, in ML programming.

If you need to access a piece of information, *you* set up the addresses of the datum and the target address to which you are moving it. As always, in ML you are expected to keep track of the locations of your variables. This pad of paper is always next to you as you program in ML. It would seem that you would need many notes, but in practice an average program of, say, 1000 bytes could be mapped out and commented on, using only one sheet.

Alternatively, with more sophisticated assemblers like LADS, the labels themselves within the program will keep track of things for you, and embedded comments serve to remind you of the use and function of all data.

# REM

You do this on a pad of paper, too, when working with a simple assembler. If you want to comment or make notes about your program (and it can be a necessary, valuable explanation of what's going on), you can disassemble some ML code like a BASIC listing. If you have a printer, you can make notes on the printed disassembly. If you don't use a printer, make notes on your pad to explain the purpose of each subroutine, the parameters it expects to get, and the results or changes it effects.

The more sophisticated assemblers like LADS will permit comments within the source code. As you program, you can include REMarks by typing a semicolon, which is a signal to the assembler to ignore the RE-Marks when it is assembling your program. In these assemblers, you are working much closer to the way you work in BASIC. Your REMarks remain part of the source program, and can be listed out and studied.

## RETURN

RTS works the same way that RETURN does in BASIC: It takes you back to *just after* the JSR (GOSUB) that sent control of the program away from the main program and into a subroutine. JSR pushes, onto the stack, the address which immediately follows the JSR itself. That address, then, sits on the stack, waiting until the next RTS is encountered. When an RTS occurs, the address is pulled from the stack and placed into the *program counter*. This has the effect of transferring program control back to the instruction just after the JSR.

#### RUN

There are several ways to start an ML program. If you are taking off into ML from BASIC, you just SYS to it by giving its address (in decimal) as the argument of the SYS. This acts just like JSR and will return control to BASIC, just as RETURN would, when there is an unmatched RTS in the ML program. By *unmatched*, we mean the first RTS which is not part of a JSR/RTS pair. SYS can take you into ML either in *immediate mode* (directly from the keyboard) or from within a BASIC program as one of the BASIC commands.

If you need to "pass" information from BASIC to ML, it is easiest to use integer numbers and just POKE them into some predetermined ML variable zone that you've set aside and noted on your notepad. Then just SYS to your ML routine, which will look into the setaside, POKEd area when it needs the values from BASIC.

If you are not going between BASIC and ML, you can start (RUN) your ML program from within the built-in monitor. To enter the monitor, press f8. To run an ML program from within the monitor, type G 2000 (that's address 8192 in decimal; this presumes that you've either loaded in your ML program at that address or have just assembled one there).

The 128 expects to encounter a BRK instruction to end the run and return control to the monitor.

#### SAVE

When you save a BASIC program, the computer automatically handles it. The starting address and the ending address of your program are calculated for you. In ML, you must know the start and end addresses. From the monitor, you type S, then the name of your program, then 8 for disk or 1 for tape, the starting address, and the ending address. All these items are separated by commas:

#### S "FILENAME",8,2000,2010

(Note that these addresses are in hex. The addresses are 8192 and 8208, in decimal, but you must use hex from the monitor unless you specify otherwise. For more information about BSAVE and BLOAD, the ML save and load routines in BASIC, please see your User's Guide.)

# STOP

BRK (or an RTS with no preceding JSR) throws you back into the monitor mode after running an ML program. BRK is most often used for debugging programs because you can set "breakpoints" in the same way that you would use STOP to examine variables when debugging a BASIC program.

### SYS

This is BASIC's way of using a piece of ML code, an ML

routine, as a subroutine. The only difference between SYS and GOSUB is that the computer is alerted to the fact that it needs to switch mental gears: The next series of instructions will be ML. In other words, the computer shouldn't try to interpret what it finds at the SYS address as more BASIC instructions. Later, when it comes upon an RTS instruction in the ML program which was not matched by a previous JSR instruction, it will then revert to the BASIC program and pick up where it left off, following the SYS instruction.

There are times when you want to write in ML and use it as a subroutine for a BASIC program. This can greatly speed up the execution of the BASIC program. To put an ML program in RAM where it will be safe from BASIC's dynamic variable storage (where it won't be overwritten by BASIC), you lower the "top-ofmemory" pointer (\$39,3A) to create some space in high RAM of which the computer is "unaware." This pointer contains the address (in the usual LSB,MSB format discussed earlier) beyond which BASIC is forbidden to intrude. If you're going to use only one page of memory (256 bytes), just DEC #3A which has the effect of making it point 256 bytes lower than it normally would. This pointer affects bank 1.

After resetting this pointer, you are free to load in your ML program into the now-safe RAM between where the pointer points and the true highest RAM byte in your computer.

Short ML routines can always be stored in the page between \$B00 and \$BFF without any special preliminaries.

# String Handling

# ASC

In BASIC, this will give you the number of the ASCII code which stands for the character you are testing. ?ASC("A") will result in a 65 being displayed. There is never any need for this in ML. If you are manipulating the character A in ML, you are using ASCII already. In other words, the letter A is 65 in ML programming. The Commodore ASCII code isn't standard ASCII; it stores character symbols in some nonstandard ways, so you will need to write a special program to be able to translate to standard ASCII if you are using a modem or some other peripheral which uses true ASCII.

# CHR\$

This is most useful in BASIC to let you use characters which cannot be represented within normal strings, will not show up on your screen, or cannot be typed from the keyboard.

For example, if you have a printer attached to your computer, you could send CHR\$(13) to it, and it would perform a carriage return. The correct numbers which accomplish various things sometimes differ, though decimal 13—an ASCII code standard—is nearly universally recognized as carriage return, and the 128 uses this convention, too.

Or, you could send the combination CHR\$(27) CHR\$(8), and the printer would backspace.

There is no real use for CHR\$ within ML. If you want to specify a carriage return, just LDA #13. In ML, you are not limited to the character values which can

appear onscreen or within strings. Any value can be dealt with directly.

# LEFT\$

As usual in ML, *you* are in charge of manipulating data. Here's one way to extract a certain "substring" from the left side of a string as in the BASIC statement LEFT\$(X\$,5):

2000	LDY	#\$5	
2002	LDX	#\$0	Use X as the offset for buffer
			storage.
2004	LDA	\$1000,Y	The location of X\$.
2007	STA	\$4000,X	The "buffer," or temporary
			storage area, for the substring.
200A	INX		
200B	DEY		
200C	BNE	\$2004	

## LEN

In some cases, you will already know the length of a string in ML. One of the ways to store and manipulate strings is to know beforehand the length and address of a string. Then you could use the subroutine given for LEFT\$, above. More commonly, though, you will store your strings with delimiters (zeros) at the end of each string. To find out the length of a certain string:

2000	LDY	#\$0	
2002	LDA	\$1000,Y	The address of the string you are testing.
2003	BEQ	\$2009	Remember, if you LDA a zero, the zero flag is set. So you don't really need to use a CMP #0 here to test whether you've loaded the zero delimiter.
2005	INY		
2006	BNE	\$2002	We are not using a JMP here be- cause we assume that all your strings are less than 256 charac- ters long.
2008	BRK		If we still haven't found a zero after 256 INYs, we avoid an end- less loop by just BRKing out of the subroutine.
2009	DEY		The LENgth of the string is now in the Y register.

We had to DEY at the end because the final INY picked up the zero delimiter. So, the true count of the LENgth of the string is one less than Y shows, and we must DEY one time to make this adjustment.

# MID\$

To extract a substring which starts at the fourth character from within the string and is five characters long— MID\$(X\$,4,5):

2000	LDY	#\$5	The size of the substring we're after.
2002	LDX	#\$0	X is the offset for storing the substring.
2004	LDA	\$1003,Y	To start at the fourth character from within the X\$ located at \$1000, simply add three to that address. Instead of starting our LDA,Y at \$1000, skip to \$1003. This is because the first character is not in position 1. Rather, it is at the zeroth position, at \$1000.
			COMPUTE!'s Gazette October 1986 9

2007	STA	\$4000,X	The temporary buffer to hold the substring.
200A	INX		0
200B	DEY		
200C	BNE	\$2004	

# **RIGHT\$**

This, too, is complicated because normally we do not know the LENgth of a given string. To find RIGHT\$ (X\$,5) if X\$ starts at \$1000, we should find the LEN first and then move the substring to our holding zone (buffer) at \$4000:

2000	LDY	#\$0	Shart with the state of the line
2002	LDX	#\$0	and other states and the state of the state
2004	LDA	\$1000,Y	191-2181
			The delimities many is found
2007	BEQ	\$200D	The delimiting zero is found.
2009	INY		
200A	JMP	\$2004	
200D	TYA		Put LEN into A so that we can
			subtract the substring size from it.
200E	SEC		Always set carry before any
2002	one		subtraction.
200F	SBC	#\$5	
2001	SDC	#\$5	Subtract the size of the substring
			you want to extract.
2011	TAY		Put the offset back into Y, now
			adjusted to point to five charac-
			ters from the end of X\$.
2012	LDA	\$1000,Y	
2015	BEO	\$201E	We found the delimiter, so end.
2017	STA	\$4000,X	
201A	INX	41000,11	
201A	DEY		
		*****	
201C	BNE	\$2012	
201E	RTS		

# TAB

This formatting instruction moves you to a specified column on a given line. TAB 10 moves you ten spaces from the left side of the screen.

In ML, you have more direct control over what happens: You would just add or subtract the amount you want to TAB over to. If you were printing to the screen and wanted ten spaces between A and B so it looked like

you could write:

2000	LDA	#\$41	Α
2002	STA	\$0400	Screen RAM address
2005	LDA	#\$42	B
2007	STA	\$040A	You've added ten to the target address.

R

Alternatively, you could add ten to the Y offset (this is LADS format):

#### 10 SCREEN = \$0400 100 LDY #0:LDA #"A:STA SCREEN,Y:LDY #10:LDA #"B:STA SCREEN,Y

As an example, we are writing to the screen here, but in practice, you would print to the screen using \$FFD2 as described below. The examples above, using Y as an offset, are more applicable to storing, say, items in a database or printing hardcopy.

Nonetheless, if you are printing out many columns of numbers and need a subroutine to space your printout correctly, you might want to use a subroutine which will add ten to the Y offset each time you call the subroutine:

5000	TYA
5001	CLC
5002	ADC #10
5004	TAY
5005	RTS

This subroutine directly adds ten to the Y register whenever you JSR \$5000. However, it's more typical to rely on \$FFD2 for screen printing since it will keep track of the cursor position for you. Just LDA with whatever character you want printed and then JSR \$FFD2, and it will be printed at the next available space.

You can see that moving over ten spaces could be accomplished by LDA #32:JSR \$FFD2 performed ten times. The 32 is the blank character. However, here, too, there is a more practical method.

Anything you can print from BASIC you can print from ML. So, all the cursor control characters can be printed—CLR screen, backspace, anything. Most control characters can be entered into LADS directly by typing #"c where c is the control code you desire:

## 5000 LDA #"c 5001 JSR \$FFD2

Alternatively, you can put the actual Commodore ASCII value into the accumulator prior to JSR \$FFD2. One way to find out the ASCII value to, for example, clear the screen, would be to go to BASIC and type CHR\$(" ") to get it.



Pascal 128 is a full ISO implementation. Now you can write programs at home that run on mainframes at school or the office. And, Kyan has the power and features needed to develop state-of-the-art software.

Pascal 128 includes a Full Screen Text Editor, Native Code Compiler, Macro Assembler, 300 page Tutorial Manual, and more!

# Kyan Pascal 128 is a bargain at \$69.95!

Order yours today! See what a real Pascal compiler can do on your C128!

# 415-626-2080

Send Check/Money Order to:

Kyan Software, Inc. Dept. 3 1850 Union Street #183 San Francisco, CA 94123

Please enclose \$4.50 for shipping; \$15.00 outside North America; Calif. residents add 6.5% sales tax. All Kyan products come with a 30 day money back guarantee. Kyan Pascal is also available for the C64.

# How To Type In COMPUTE's GAZETTE Programs

Each month, COMPUTEI's GAZETTE publishes programs for the Commodore 128, 64, Plus/4, 16, and VIC-20. Each program is clearly marked by title and version. Be sure to type in the correct version for your machine. All 64 programs run on the 128 in 64 mode. Be sure to read the instructions in the corresponding article. This can save time and eliminate any questions which might arise after you begin typing.

We frequently publish two programs designed to make typing easier: The Automatic Proofreader, and MLX, designed for entering machine language programs.

When entering a BASIC program, be especially careful with DATA statements as they are extremely sensitive to errors. A mistyped number in a DATA statement can cause your machine to "lock up" (you'll have no control over the computer). If this happens, the only recourse is to turn your computer off then back on, erasing whatever was in memory. So be sure to save a copy of your program before you run it. If your computer crashes, you can always reload the program and look for the error.

# **Special Characters**

Most of the programs listed in each issue contain special control characters. To facilitate typing in any programs from the GAZETTE, use the following listing conventions.

The most common type of control characters in our listings appear as words within braces: {DOWN} means to press the cursor down key; {5 SPACES} means to press the space bar five times.

To indicate that a key should be *shifted* (hold down the SHIFT key while pressing another key), the character is underlined. For example, <u>A</u> means hold down the SHIFT key and press A. You may see strange characters on your screen, but that's to be expected. If you find a number followed by an underlined key enclosed in braces (for example,  $\{8 \ \underline{A}\}$ ), type the key as many times as indicated (in our example, enter eight SHIFTed A's).

If a key is enclosed in special brackets, **E** ], hold down the Commodore key (at the lower left corner of the keyboard) and press the indicated character.

Rarely, you'll see a single letter of the alphabet enclosed in braces. This can be entered on the Commodore 64 by pressing the CTRL key while typing the letter in braces. For example, {A} means to press CTRL-A.

# The Quote Mode

Although you can move the cursor around the screen with the CRSR keys, often a programmer will want to move the cursor under program control. This is seen in examples such as {LEFT} and {HOME} in the program listings. The only way the computer can tell the difference between direct and programmed cursor control is *the quote mode*.

Once you press the quote key, you're in quote mode. This mode can be confusing if you mistype a character and cursor left to change it. You'll see a reverse video character (a graphics symbol for cursor left). In this case, you can use the DELete key to back up and edit the line. Type another quote and you're out of quote mode. If things really get confusing, you can exit quote mode simply by pressing RETURN. Then just cursor up to the mistyped line and fix it.

/hen You R	ead: Press:	See:	When You Read:	Press:	See:	When You Read	: Press:	Se
(CLR)	SHIFT CLR/HOME	明神	(PUR)	CTRL 5		0000		
HOME	CLR/HOME		{GRN}	CTRL 6	一十	<u>t</u>	SHIFT 1	
(UP)	SHIFT CRSR	聯	(BLU)	CTRL 7				
(DOWN)	T CRSR		{YEL}	CTRL 8		For Commodore	e 64 Only	
(LEFT)	SHIFT CRSR -		{ <b>F</b> I}	fi		<b>E</b> 1 3	COMMODORE 1	
{RIGHT}	-CRSR-		{ F2 }	SHIFT A		<b>E</b> 2 3	COMMODORE 2	
(RVS)	CTRL 9		{ F3 }	(3)	/////	E 3 B	COMMODORE 3	
(OFF)	CTRL 0	//	{ P4 }	SHIFT (3		E 4 3	COMMODORE 4	10
{BLK}	CTRL 1		{ F5 }	65		E 5 3	COMMODORE 5	
{WHT}	CTRL 2		{ F6 }	SHIFT f5		E + 3	COMMODORE 6	
{RED}	CTRL 3		{ F7 }	67		<b>€</b> 7 <b>3</b>	COMMODORE 7	
(CYN)	CTRL 4		{ F8 }	SHIFT 17		<b>E</b> 8 3	COMMODORE 8	

# **The Automatic Proofreader**

Philip I. Nelson, Assistant Editor

"The Automatic Proofreader" helps you type in program listings for the 128, 64, Plus/4, 16, and VIC-20 and prevents nearly every kind of typing mistake.

Type in the Proofreader exactly as listed. Since the program can't check itself, type carefully to avoid mistakes. Don't omit any lines, even if they contain unfamiliar commands. After finishing, save a copy or two on disk or tape before running it. This is important because the Proofreader erases the BASIC portion of itself when you run it, leaving only the machine language portion in memory.

Next, type RUN and press RE-TURN. After announcing which computer it's running on, the Proofreader displays the message "Proofreader Active". Now you're ready to type in a BASIC program.

Every time you finish typing a line and press RETURN, the Proofreader displays a two-letter checksum in the upper-left corner of the screen. Compare this result with the two-letter checksum printed to the left of the line in the program listing. If the letters match, it's almost certain the line was typed correctly. If the letters don't match, check for your mistake and correct the line.

The Proofreader ignores spaces not enclosed in quotes, so you can omit or add spaces between keywords and still see a matching checksum. However, since spaces inside quotes are almost always significant, the Proofreader pays attention to them. For example, 10 PRINT"THIS IS BASIC" will generate a different checksum than 10 PRINT"THIS ISBA SIC".

A common typing error is transposition-typing two successive characters in the wrong order, like PIRNT instead of PRINT or 64378 instead of 64738. The Proofreader is sensitive to the position of each character within the line and thus catches transposition errors.

The Proofreader does not accept keyword abbreviations (for example, ? instead of PRINT). If you prefer to use abbreviations, you can still check the line by LISTing it after typing it in, moving the cursor back to the line, and

pressing RETURN. LISTing the line substitutes the full keyword for the abbreviation and allows the Proofreader to work properly. The same technique works for rechecking programs you've already typed in.

If you're using the Proofreader on the Commodore 128, Plus/4, or 16, do not perform any GRAPHIC commands while the Proofreader is active. When you perform a command like GRAPH-IC 1, the computer moves everything at the start of BASIC program space-including the Proofreader-to another memory area, causing the Proofreader to crash. The same thing happens if you run any program with a GRAPHIC command while the Proofreader is in memory.

Though the Proofreader doesn't interfere with other BASIC operations, it's a good idea to disable it before running another program. However, the Proofreader is purposely difficult to dislodge: It's not affected by tape or disk operations, or by pressing RUN/ STOP- RESTORE. The simplest way to disable it is to turn the computer off then on. A gentler method is to SYS to the computer's built-in reset routine (SYS 65341 for the 128, 64738 for the 64, 65526 for the Plus/4 and 16, and 64802 for the VIC). These reset routines erase any program in memory, so be sure to save the program you're typing in before entering the SYS command.

If you own a Commodore 64, you may already have wondered whether the Proofreader works with other programming utilities like "MetaBASIC." The answer is generally yes, if you're using a 64 and activate the Proofreader after installing the other utility. For example, first load and activate Meta-BASIC, then load and run the Proofreader.

When using the Proofreader with another utility, you should disable both programs before running a BASIC program. While the Proofreader seems unaffected by most utilities, there's no way to promise that it will work with any and every combination of utilities you might want to use. The more utilities activated, the more fragile the system becomes.

#### The New Automatic Proofreader

10 VEC=PEEK(772)+256\*PEEK(773) :LO=43:HI=44

- 20 PRINT "AUTOMATIC PROOFREADE R FOR ";:IF VEC=42364 THEN [SPACE]PRINT "C-64"
- 30 IF VEC=50556 THEN PRINT "VI C-20"
- 40 IF VEC=35158 THEN GRAPHIC C
- LR:PRINT "PLUS/4 & 16" 50 IF VEC=17165 THEN LO=45:HI= 46: GRAPHIC CLR: PRINT"128"
- 6Ø SA=(PEEK(LO)+256\*PEEK(HI))+ 6:ADR=SA
- FOR J=Ø TO 166:READ BYT:POK E ADR, BYT: ADR=ADR+1: CHK=CHK +BYT:NEXT
- 80 IF CHK <> 20570 THEN PRINT "\* ERROR\* CHECK TYPING IN DATA STATEMENTS": END
- 90 FOR J=1 TO 5:READ RF, LF, HF: RS=SA+RF:HB=INT(RS/256):LB= RS-(256\*HB)
- 100 CHK=CHK+RF+LF+HF:POKE SA+L F, LB: POKE SA+HF, HB: NEXT
- 110 IF CHK <> 22054 THEN PRINT " \*ERROR\* RELOAD PROGRAM AND {SPACE}CHECK FINAL LINE":EN D
- 120 POKE SA+149, PEEK(772) : POKE SA+150, PEEK(773)
- 130 IF VEC=17165 THEN POKE SA+ 14,22:POKE SA+18,23:POKESA+ 29,224:POKESA+139,224
- 140 PRINT CHR\$(147); CHR\$(17);" PROOFREADER ACTIVE":SYS SA
- 150 POKE HI, PEEK(HI)+1:POKE (P EEK(LO)+256\*PEEK(HI))-1,0:N EW
- 160 DATA 120,169,73,141,4,3,16 9,3,141,5,3
- 170 DATA 88,96,165,20,133,167, 165,21,133,168,169
- 180 DATA 0,141,0,255,162,31,18 1,199,157,227,3 190 DATA 202,16,248,169,19,32,
- 210,255,169,18,32
- 200 DATA 210,255,160,0,132,180 ,132,176,136,230,180
- 210 DATA 200,185,0,2,240,46,20 1,34,208,8,72
- 220 DATA 165,176,73,255,133,17
- 6,104,72,201,32,208 230 DATA 7,165,176,208,3,104,2 08,226,104,166,180
- 240 DATA 24,165,167,121,0,2,13 3,167,165,168,105
- 250 DATA 0,133,168,202,208,239
- ,240,202,165,167,69 260 DATA 168,72,41,15,168,185, 211,3,32,210,255
- 270 DATA 104,74,74,74,74,168,1 85,211,3,32,210 280 DATA 255,162,31,189,227,3,
- 149,199,202,16,248
- 290 DATA 169,146,32,210,255,76 ,86,137,65,66,67 300 DATA 68,69,70,71,72,74,75,
- 77,80,81,82,83,88
- 310 DATA 13,2,7,167,31,32,151, 116,117,151,128,129,167,136 ,137 G

# MLX Machine Language Entry Program For Commodore 64 and 128

Ottis R. Cowper, Technical Editor

"MLX" is a labor-saving utility that allows almost fail-safe entry of machine language programs. Included are versions for the Commodore 64 and 128.

Type in and save some copies of whichever version of MLX is appropriate for your computer (you'll want to use it to enter future ML programs from COM-PUTE!'s GAZETTE). Program 1 is for the Commodore 64, and Program 2 is for the 128 (128 MLX can also be used to enter Commodore 64 ML programs for use in 64 mode). When you're ready to enter an ML program, load and run MLX. It asks you for a starting addresss and an ending address. These addresses appear in the article accompanying the MLX-format program listing you're typing.

If you're unfamiliar with machine language, the addresses (and all other values you enter in MLX) may appear strange. Instead of the usual decimal numbers you're accustomed to, these numbers are in *hexadecimal*—a base 16 numbering system commonly used by ML programmers. Hexadecimal—hex for short—includes the numerals 0–9 and the letters A–F. But don't worry even if you know nothing about ML or hex, you should have no trouble using MLX.

After you enter the starting and ending addresses, you'll be offered the option of clearing the workspace. Choose this option if you're starting to enter a new listing. If you're continuing a listing that's partially typed from a previous session, don't choose this option.

A functions menu will appear. The first option in the menu is ENTER DATA. If you're just starting to type in a program, pick this. Press the E key, and type the first number in the first line of the program listing. If you've already typed in part of a program, type the line number where you left off typing at the end of the previous session (be sure to load the partially completed program before you resume entry). In any case, make sure the address you enter corresponds to the address of a line in the listing you are entering. Other-wise, you'll be unable to enter the data correctly. If you pressed E by mistake, you can return to the command menu by pressing RETURN alone when asked for the address. (You can get back to the menu from most options by pressing RETURN with no other input.)

## **Entering A Listing**

Once you're in Enter mode, MLX prints the address for each program line for you. You then type in all nine numbers on that line, beginning with the first two-digit number after the colon (:). Each line represents eight data bytes and a checksum. Although an MLXformat listing appears similar to the "hex dump" listings from a machine language monitor program, the extra checksum number on the end allows MLX to check your typing. (Commodore 128 users can enter the data from an MLX listing using the built-in monitor if the rightmost column of data is omitted, but we recommend against it. It's much easier to let MLX do the proofreading and error checking for you.)

When you enter a line, MLX recalculates the checksum from the eight bytes and the address and compares this value to the number from the ninth column. If the values match, you'll hear a bell tone, the data will be added to the workspace area, and the prompt for the next line of data will appear. But if MLX detects a typing error, you'll hear a low buzz and see an error message. The line will then be redisplayed for editing.

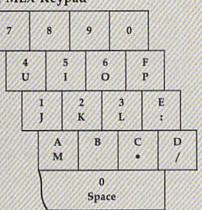
# **Invalid Characters Banned**

Only a few keys are active while you're entering data, so you may have to unlearn some habits. You do not type spaces between the columns; MLX automatically inserts these for you. You do not press RETURN after typing the last number in a line; MLX automatically enters and checks the line after you type the last digit.

Only the numerals 0-9 and the letters A-F can be typed in. If you press any other key (with some exceptions noted below), you'll hear a warning buzz. To simplify typing, 128 MLX redefines the function keys and + and keys on the numeric keypad so that you can enter data one-handed. (The 64 version incorporates the keypad modification from the March 1986 "Bug-Swatter" column, lines 485-487.) In either case, the keypad is active only while entering data. Addresses must be entered with the normal letter and number keys. The figures below show the keypad configurations for each version.

MLX checks for transposed characters. If you're supposed to type in A0 and instead enter 0A, MLX will catch your mistake. There is one error that

# 64 MLX Keypad



# 128 MLX Keypad

14499463	111179199	11111111	*******
A (F1)	B (F3)	C (F5)	D (F7)
7	8	9	E (+)
4	5	6	F (-)
1	2	3	E N
	D		T E R

can slip past MLX: Because of the checksum formula used, MLX won't notice if you accidentally type FF in place of 00, and vice versa. And there's a very slim chance that you could garble a line and still end up with a combination of characters that adds up to the proper checksum. However, these mistakes should not occur if you take reasonable care while entering data.

# **Editing Features**

To correct typing mistakes before finishing a line, use the INST/DEL key to delete the character to the left of the cursor. (The cursor-left key also deletes.) If you mess up a line really badly, press CLR/HOME to start the line over. The RETURN key is also active, but only before any data is typed on a line. Pressing RETURN at this point returns you to the command menu. After you type a character of data, MLX disables RETURN until the cursor returns to the start of a line. Remember, you can press CLR/HOME to quickly get to a line

#### number prompt.

More editing features are available when correcting lines in which MLX has detected an error. To make corrections in a line that MLX has redisplayed for editing, compare the line on the screen with the one printed in the listing, then move the cursor to the mistake and type the correct key. The cursor left and right keys provide the normal cursor controls. (The INST/ DEL key now works as an alternative cursor-left key.) You cannot move left beyond the first character in the line. If you try to move beyond the rightmost character, you'll reenter the line. During editing, RETURN is active; pressing it tells MLX to recheck the line. You can press the CLR/HOME key to clear the entire line if you want to start from scratch, or if you want to get to a line number prompt to use RETURN to get back to the menu.

#### **Display Data**

The second menu choice, DISPLAY DATA, examines memory and shows the contents in the same format as the program listing (including the checksum). When you press D, MLX asks you for a starting address. Be sure that the starting address you give corresponds to a line number in the listing. Otherwise, the checksum display will be meaningless. MLX displays program lines until it reaches the end of the program, at which point the menu is redisplayed. You can pause the display by pressing the space bar. (MLX finishes printing the current line before halting.) Press space again to restart the display. To break out of the display and get back to the menu before the ending address is reached, press RETURN.

#### **Other Menu Options**

Two more menu selections let you save programs and load them back into the computer. These are SAVE FILE and LOAD FILE; their operation is quite straightforward. When you press S or L, MLX asks you for the filename. You'll then be asked to press either D or T to select disk or tape.

You'll notice the disk drive starting and stopping several times during a load or save (save only for the 128 version). Don't panic; this is normal behavior. MLX opens and reads from or writes to the file instead of using the usual LOAD and SAVE commands (128 MLX makes use of BLOAD). Disk users should also note that the drive prefix 0: is automatically added to the filename (line 750 in 64 MLX), so this should not be included when entering the name. This also precludes the use of @ for Save-with-Replace, so remember to give each version you save a different name. The 128 version makes up for this by giving you the option of scratching the existing file if you want to reuse a filename.

Remember that MLX saves the entire workspace area from the starting address to the ending address, so the save or load may take longer than you might expect if you've entered only a small amount of data from a long listing. When saving a partially completed listing, make sure to note the address where you stopped typing so you'll know where to resume entry when you reload.

MLX reports the standard disk or tape error messages if any problems are detected during the save or load. (Tape users should bear in mind that Commodore computers are never able to detect errors during a save to tape.) MLX also has three special load error messages: INCORRECT STARTING ADDRESS, which means the file you're trying to load does not have the starting address you specified when you ran MLX; LOAD ENDED AT address, which means the file you're trying to load ends before the ending address you specified when you started MLX; and TRUNCATED AT ENDING AD-DRESS, which means the file you're trying to load extends beyond the ending address you specified when you started MLX. If you see one of these messages and feel certain that you've loaded the right file, exit and rerun MLX, being careful to enter the correct starting and ending addresses.

The 128 version also has a CATA-LOG DISK option so you can view the contents of the disk directory before saving or loading.

The QUIT menu option has the obvious effect—it stops MLX and enters BASIC. The RUN/STOP key is disabled, so the Q option lets you exit the program without turning off the computer. (Of course, RUN/STOP-RE-STORE also gets you out.) You'll be asked for verification; press Y to exit to BASIC, or any other key to return to the menu. After quitting, you can type RUN again and reenter MLX without losing your data, as long as you don't use the clear workspace option.

#### The Finished Product

When you've finished typing all the data for an ML program and saved your work, you're ready to see the results. The instructions for loading and using the finished product vary from program to program. Some ML programs are designed to be loaded and run like BASIC programs, so all you need to type is LOAD "filename", 8 for disk (DLOAD "filename" on the 128) or LOAD "filename" for tape, and then RUN. Such

programs will usually have a starting address of 0801 for the 64 or 1C01 for the 128. Other programs must be reloaded to specific addresses with a command such as LOAD "filename",8,1 for disk (BLOAD "filename" on the 128) or LOAD "filename",1,1 for tape, then started with a SYS to a particular memory address. On the Commodore 64, the most common starting address for such programs is 49152, which corresponds to MLX address C000. In either case, you should always refer to the article which accompanies the ML listing for information on loading and running the program.

#### An Ounce Of Prevention

By the time you finish typing in the data for a long ML program, you may have several hours invested in the project. Don't take chances-use our "Automatic Proofreader" to type the new MLX, and then test your copy thoroughly before first using it to enter any significant amount of data. Make sure all the menu options work as they should. Enter fragments of the program starting at several different addresses, then use the Display option to verify that the data has been entered correctly. And be sure to test the Save and Load options several times to ensure that you can recall your work from disk or tape. Don't let a simple typing error in the new MLX cost you several nights of hard work.

# Program 1: MLX For Commodore

SS 10 REM VERSION 1.1: LINES 8 30,950 MODIFIED, LINES 4 85-487 ADDED EK 100 POKE 56,50:CLR:DIM IN\$, I,J,A,B,A\$,B\$,A(7),N\$ DM 110 C4=48:C6=16:C7=7:Z2=2:Z
85-487 ADDED EK 100 POKE 56,50:CLR:DIM IN\$, I,J,A,B,A\$,B\$,A(7),N\$
EK 100 POKE 56,50:CLR:DIM IN\$, I,J,A,B,A\$,B\$,A(7),N\$
I,J,A,B,A\$,B\$,A(7),N\$
4=254:25=255:26=256:27=
127
CJ 120 FA=PEEK(45)+Z6*PEEK(46)
:BS=PEEK(55)+Z6*PEEK(56
):H\$="Ø123456789ABCDEF"
SB 130 R\$=CHR\$(13):L\$="{LEFT}"
:S\$=" ":D\$=CHR\$(20):Z\$=
CHR\$(Ø):T\$="[13 RIGHT]"
CQ 140 SD=54272:FOR I=SD TO SD
+23:POKE I,Ø:NEXT:POKE
[SPACE]SD+24,15:POKE 78
8,52
FC 150 PRINT"[CLR]"CHR\$(142)CH
R\$(8):POKE 53280,15:POK
E 53281,15
EJ 160 PRINT TS" (RED) (RVS)
[2 SPACES] [8 @]
<pre>[2 SPACES]"SPC(28)" [2 SPACES][OFF][BLU] ML</pre>
X II [RED] [RVS]
{2 SPACES }"SPC(28)"
{12 SPACES}{BLU}"
FR 170 PRINT"[3 DOWN]
[3 SPACES]COMPUTEI'S MA
CHINE LANGUAGE EDITOR
[3 DOWN]"
JB 180 PRINT" [BLK] STARTING ADD

2111-011-0			
		RESSE43"; :GOSUB300:SA=A	2
199	600	D:GOSUB1040:1F F THEN18	1
GF	190	PRINT" [BLK] [2 SPACES ]EN	2
172	1111	DING ADDRESS 43"; : GOSUB	2
999	940	300:EA=AD:GOSUB1030:IF	8
999	1111	[SPACE]F THEN190	9
KR	200	INPUT"[3 DOWN][BLK]CLEA R WORKSPACE [Y/N]843";A	2
699	8399	\$:IF LEFT\$(A\$,1)<>"Y"TH	6
983	1119	EN22Ø	2
PG	210	PRINT"12 DOWN   BLU WORK	G
86	966	ING "; : FORI=BS TO BS+	0
	800	EA-SA+7:POKE I, Ø:NEXT:P	Z
DP	220	RINT"DONE" PRINTTAB(10)"[2 DOWN]	2
	1111	[BLK] [RVS] MLX COMMAND	2
922		[SPACE]MENU [DOWN] [4]":	2
990		PRINT TS" [RVS]E[OFF]NTE	2
	230	R DATA" PRINT T\$"{RVS}D{OFF}ISP	2
<b>, PV</b>	230	LAY DATA":PRINT TS"	
111	100	(RVS)LIOFF DOAD FILE"	7
JS	240		2
866	<i>666</i>	PILE":PRINT TS"[RVS]Q	2
14	250	<pre>{OFF}UIT{2 DOWN}{BLK}" GET A\$:IF A\$=N\$ THEN250</pre>	
HK	175573		2
11		MID\$ ("EDLSQ", 1, 1) THEN A	8
112	0000	=1:1=5	9
FD	27Ø	NEXT: ON A GOTO420,610,6	
90	899	90,700,280:GOSUB1060:GO TO250	9
EJ	280	PRINT" [RVS] QUIT ":INPU	0
920	877	T" [DOWN ] E4 ARE YOU SURE	2
999	6010	[Y/N]";A\$;IF LEFT\$(A\$,	9
120	9992	1) <> "Y"THEN220	6
EM	29Ø 3ØØ	POKE SD+24,0:END IN\$=N\$:AD=0:INPUTIN\$:IF	2
22	300	LEN(IN\$) <> 4THENRETURN	1
KF	310	BS=INS:GOSUB320:AD=A:BS	2
92	1997	=MID\$(IN\$,3):GOSUB320:A	$\hat{b}$
	999	D=AD*256+A:RETURN	g
PP	320	A=Ø:FOR J=1 TO 2:A\$=MID \$(B\$,J,1):B=ASC(A\$)-C4+	Ø
	9999	(A\$>"@")*C7:A=A*C6+B	2
JA	33Ø	IF B<Ø OR B>15 THEN AD=	
999	100	Ø:A=-1:J=2	8
GX CH	34Ø 35Ø	NEXT:RETURN B=INT(A/C6):PRINT MID\$(	Ø
СП	300	HS. B+1.1) ++B=A-B*C6+PRI	0
112	222	H\$,B+1,1);:B=A-B*C6:PRI NT MID\$(H\$,B+1,1);:RETU	2
94	1111	RN	1
RR	36Ø	A=INT(AD/Z6):GOSUB350:A	þ
	1111	=AD-A*Z6:GOSUB350:PRINT ":";	1
BE	370	CK=INT(AD/Z6) :CK=AD-Z4*	2
	111	CK+25*(CK>27):GOTO390	2
PX	38Ø	CK=CK*22+25*(CK>27)+A	1
JC	390	CK=CK+25*(CK>25):RETURN	6
QS	400	PRINT" {DOWN } STARTING AT \$4]";:GOSUB300:IF IN\$ <>	1
111	1111	NS THEN GOSUBIØ30:IF F	8
22	1111	{SPACE}THEN400	2
EX	410	RETURN	9
HD	420	PRINT" [RVS] ENTER DATA	8
199		<pre>{SPACE}":GOSUB400:IF IN \$=N\$ THEN220</pre>	2
JK	430	OPEN3, 31PRINT	2
SK	440	POKE198, Ø:GOSUB360:IF F	9
111	1111	THEN PRINT IN\$ : PRINT"	6
111	100	{UP} [5 RIGHT]";	1
GC	45Ø	FOR I=Ø TO 24 STEP 3:B\$	2
	1111	=S\$:FOR J=1 TO 2:IF F T HEN B\$=MID\$(IN\$,I+J,1)	1
HA	460	PRINT"{RVS}"B\$L\$;;IF I<	2
110	1111	24THEN PRINT" (OFF )";	1
2001	11460	GET AS: IF AS=NS THEN470	1
HD	47Ø		
HD FK		IF (A\$>"/"ANDA\$ <":")OR(A	6
FK		IF (A\$>"/"ANDA\$<";")OR(A \$>"@"ANDA\$<"G")THEN540 A=-(A\$="M")-2*(A\$=",")-	

1111	111	3*(AS=".")-4*(AS="/")-5	нн	750	PRINT "D [ DOWN ] " : OPEN15,8
220		*(A\$="J")-6*(A\$="K")		999	,15,"10:":B=EA-SA:IN\$="
FX	486	A=A-7*(A\$="L")-8*(A\$=": ")-9*(A\$="U")-1Ø*(A\$="I	SO	760	Ø:"+IN\$:IF OP THEN81Ø OPEN 1,8,8,IN\$+",P,W":G
222	928	")-11*(A\$="0")-12*(A\$="	274	1114	OSUB860:IF A THEN220
		P")	FJ	77Ø	AH=INT(SA/256):AL=SA-(A H*256):PRINT#1,CHR\$(AL)
CM	487	A=A-13*(A\$=S\$):IF A THE N A\$=MID\$("ABCD123E456F	911)	9782	; CHR\$ (AH);
977		0",A,1):GOTO 540	PE	78Ø	FOR I=Ø TO B:PRINT#1,CH
MP	490	IF AS=RS AND((I=0)AND(J =1)OR F)THEN PRINT BS;:	999		R\$(PEEK(BS+I));:IF ST T HEN800
966	1114	J=2:NEXT: I=24:GOTO550	FC	790	NEXT: CLOSE1 : CLOSE15 : GOT
KC	500	IF AS="[HOME]" THEN PRI		000	0940
600	999	NT B\$:J=2:NEXT:I=24:NEX T:F=0:GOT0440	1771	000	GOSUB1060:PRINT"{DOWN} [BLK]ERROR DURING SAVE:
MX	510	IF (AS=" [RIGHT]")ANDF TH	800	090	\$43" : GOSUB860 : GOTO220
900	9999	ENPRINT B\$L\$;:GOTO540	MA	810	OPEN 1,8,8,IN\$+",P,R":G OSUB860:IF A THEN220
GK	520	IF A\$ <> L\$ AND A\$ <> D\$ OR ((I=0)AND(J=1))THEN GOS	GE	820	GET#1,A\$,B\$:AD=ASC(A\$+Z
999	999	UB1060:GOT0470	999	999)	\$)+256*ASC(B\$+Z\$):IF AD
HG	53Ø	A\$=L\$+S\$+L\$:PRINT B\$L\$;	RX	830	<pre>&lt;&gt; SA THEN F=1:GOTO850 FOR I=0 TO B:GET#1,AS:P</pre>
900	999	:J=2-J:IF J THEN PRINT [SPACE]L\$;:I=I-3	999	9770	OKE BS+I, ASC(A\$+Z\$):IF(
QS	54Ø	PRINT A\$; :NEXT J:PRINT	999	9999	I <> B) AND ST THEN F=2:AD =I:I=B
DM	550	<pre>{SPACE}S\$; NEXT I:PRINT:PRINT*{UP}</pre>	FA	840	NEXT: IF ST >64 THEN F=3
		[5 RIGHT]"; :INPUT#3,IN\$	FQ	85Ø	CLOSE1 : CLOSE15 : ON ABS (F
9 <i>99</i>		:IF INS=NS THEN CLOSE3:	SA	86Ø	>0)+1 GOTO960,970 INPUT#15,A,AS:IF A THEN
oc	56Ø	GOTO220 FOR I=1 TO 25 STEP3:B\$=	1910		CLOSE1:CLOSE15:GOSUB10
1777	122	MID\$(IN\$,I):GOSUB320:IF	999		60 PRINT [RVS]ERROR: "A
922		I<25 THEN GOSUB380:A(I /3)=A	GO	87Ø	RETURN
РК	57Ø	NEXT: IF A +> CK THEN GOSU	1000	880	POKE183, PEEK (FA+2) : POKE
1999		B1060:PRINT"[BLK][RVS]	922		187, PEEK(FA+3): POKE188, PEEK(FA+4): IFOP=ØTHEN92
		{SPACE }ERROR: REENTER L INE [4]":F=1:GOTO440			Ø
HJ	58Ø	GOSUB1080:B=BS+AD-SA:FO	HJ	89Ø	SYS 63466:1F(PEEK(783)A
100	80	R I=Ø TO 7:POKE B+I,A(I):NEXT	940	9996	ND1) THEN GOSUB1060 PRIN T"{DOWN} [RVS} FILE NOT
QQ	590		200	888	[SPACE]FOUND ":GOTO690
610		LOSE3:PRINT"[DOWN][BLU] ** END OF ENTRY **[BLK]	CS	900	AD=PEEK(829)+256*PEEK(8
914		{2 DOWN ]": GOTO 700	910		30):IF AD<>SA THEN F=1: GOTO970
	600		SC	91Ø	A=PEEK(831)+256*PEEK(83
QA	610	PRINT"{CLR}{DOWN}{RVS} {SPACE}DISPLAY DATA ":G	999		2)-1:F=F-2*(A <ea)-3*(a> EA):AD=A-AD:GOTO93Ø</ea)-3*(a>
<i>010</i>		OSUB400:IF INS=NS THEN2	KM	920	A=SA:B=EA+1:GOSUB1010:P
P.T	620	20 PRINT" (DOWN) (BLU) PRESS:	TR	930	OKE780,3:SYS 63338 A=BS:B=BS+(EA-SA)+1:GOS
070		[RVS]SPACE[OFF] TO PAU	979		UB1010:ON OP GOT0950:SY
	88	SE, [RVS]RETURN[OFF] TO BREAK[4][DOWN]"		940	S 63591 GOSUB1080:PRINT"{BLU}**
KS	630	GOSUB360 1B=BS+AD-SA: FOR	1	240	SAVE COMPLETED **":GOT
		I=BTO B+7:A=PEEK(I):GOS			0220
214	22	UB350:GOSUB380:PRINT S\$	хР	95Ø	POKE147,0:SYS 63562:IF {SPACE}ST>0 THEN970
cc	64Ø	NEXT: PRINT" [RVS]"; :A=CK	FR	96Ø	GOSUB1080:PRINT" [BLU] **
KH	650	:GOSUB350:PRINT F=1:AD=AD+8:IF AD>EA TH		ann a	LOAD COMPLETED **":GOT 0220
1111		ENPRINT " {DOWN } {BLU} ** E	DP	97Ø	GOSUB1060:PRINT"{BLK}
TO		ND OF DATA ***:GOTO220 GET AS:IF AS=R\$ THEN GO	141	6666	[RVS]ERROR DURING LOAD: [DOWN][4]":ON F GOSUB98
	OOP	SUB1080:GOTO220	686		Ø,990,1000:GOTO220
EQ	67Ø	IF AS=SS THEN F=F+1:GOS	PP	98Ø	PRINT"INCORRECT STARTIN
AD	680	UB1080 ONFGOTO630,660,630	999		G ADDRESS (";:GOSUB360: PRINT")":RETURN
		PRINT" [DOWN ] [RVS] LOAD	GR	990	PRINT"LOAD ENDED AT ";:
111		(SPACE)DATA ":OP=1:GOTO 710			AD=SA+AD:GOSUB360:PRINT D\$:RETURN
PC	700	PRINT" (DOWN) (RVS) SAVE	FD	1000	PRINT TRUNCATED AT END
( Del	710	{SPACE}FILE ":OP=Ø IN\$=N\$:INPUT"{DOWN}FILE	- DW	1020	ING ADDRESS": RETURN
The second	10	NAMES43"; INS: IF INS=NS	KX	1016	AH=INT(A/256):AL=A-(AH *256):POKE193,AL:POKE1
111	111	[SPACE] THEN220			94, AH
PR	20	F=Ø:PRINT"[DOWN][BLK] [RVS]T[OFF]APE OR [RVS]	FF	1020	AH=INT(B/256):AL=B-(AH *256):POKE174,AL:POKE1
		D{OFF}ISK: 843";			75, AH : RETURN
FP	730	GET A\$: IF A\$="T"THEN PR INT"T[DOWN]":GOT0880	FX	1030	J IF AD <sa ad="" or="">EA THEN 1050</sa>
HQ	740	IF A\$<>"D"THEN730	HA	1040	1 IF (AD>511 AND AD<40960
9191	13311		1111	0000	

HH 750	15,"I0:":B=EA-SA:IN\$="
000000	Ø:"+IN\$:IF OP THEN810
SQ 760	OPEN 1,8,8, IN\$+", P,W":G
FJ 77Ø	OSUB860:IF A THEN220
FJ 77Ø	AH=INT(SA/256):AL=SA-(A H*256):PRINT#1,CHR\$(AL)
000000	; CHR\$ (AH);
PE 78Ø	FOR I=Ø TO B:PRINT#1,CH
00000	R\$(PEEK(BS+I)); :IF ST T
FC 790	HEN800 NEXT: CLOSE1: CLOSE15:GOT
190	094Ø
GS 800	GOSUB1060 : PRINT " { DOWN }
	[BLK]ERROR DURING SAVE:
MA 810	\$43":GOSUB860:GOTO220 OPEN 1,8,8,IN\$+",P,R":G
EN 810	OSUB860:IF A THEN220
GE 820	GET#1,A\$,B\$:AD=ASC(A\$+Z
000000	\$)+256*ASC(B\$+Z\$):IF AD
RX 830	<pre>&lt;&gt;SA THEN F=1:GOTO850 FOR I=0 TO B:GET#1,A\$:P</pre>
M 830	OKE BS+1,ASC(A\$+Z\$):IF(
011111	I <> B) AND ST THEN F=2:AD
	=I:I=B
FA 840	NEXT IF ST <> 64 THEN F=3
FQ 85Ø	CLOSE1:CLOSE15:ON ABS(F >Ø)+1 GOTO960,970
SA 860	INPUT#15, A, AS: IF A THEN
	CLOSE1:CLOSE15:GOSUB10
	60:PRINT" [RVS]ERROR: "A
00 000	\$ DPTIIDN
GQ 87Ø EJ 88Ø	RETURN POKE183, PEEK(FA+2): POKE
00000	187, PEEK(FA+3): POKE188,
	PEEK(FA+4):IFOP=ØTHEN92
UT 000	Ø SYS 63466:IF(PEEK(783)A
HJ 89Ø	ND1) THEN GOSUB1060 PRIN
	T"[DOWN][RVS] FILE NOT [SPACE]FOUND ":GOTO690
	[SPACE]FOUND ":GOTO690
CS 900	AD=PEEK(829)+256*PEEK(8 30):IF AD<>SA THEN F=1:
900000	GOTO970
SC 910	A=PEEK(831)+256*PEEK(83
	2)-1:F=F-2*(A <ea)-3*(a></ea)-3*(a>
KM 920	EA):AD=A-AD:GOTO93Ø A=SA:B=EA+1:GOSUB1010:P
KM 920	A=SA:B=EA+1:GOSUBI010:P OKE780,3:SYS 63338
JF 93Ø	A=BS:B=BS+(EA-SA)+1:GOS
	UB1010:ON OP GOT0950:SY
AE 940	S 63591
15 940	GOSUBIØ80:PRINT" (BLU) ** SAVE COMPLETED **":GOT
	0220
XP 950	
FR 960	<pre>{SPACE}ST&gt;Ø THEN97Ø GOSUB1080:PRINT"{BLU}**</pre>
CK 900	LOAD COMPLETED **":GOT
000000	0220
DP 97Ø	GOSUB1060:PRINT"{BLK} {RVS}ERROR DURING LOAD:
	[DOWN] [4]":ON F GOSUB98
000000	Ø,990,1000:GOTO220
PP 98Ø	PRINT"INCORRECT STARTIN
	G ADDRESS ("::GOSUB360:
GR 990	PRINT")":RETURN PRINT"LOAD ENDED AT ";:
	AD=SA+AD: GOSUB360 : PRINT
anna an	D\$ : RETURN
FD 100	Ø PRINT "TRUNCATED AT END ING ADDRESS":RETURN
RX 101	
00000	*256):POKE193,AL:POKE1
1111111	94, AH
FF 102	<pre>Ø AH=INT(B/256):AL=B-(AH *256):POKE174,AL:POKE1</pre>
	75, AH:RETURN
FX 103	Ø IF AD SA OR AD EA THEN
04000	1050 7 JB(AD) 511 AND AD(40950
HA 104	Ø IF(AD>511 AND AD<40960

	and the second second
)OR(AD>49151 AND AD<53 248)THEN GOSUB1080:F=0 :RETURN	
HC 1050 GOSUB1060:PRINT"{RVS} {SPACE}INVALID ADDRESS {DOWN}{BLK}":F=1:RETU	AP 248
RN AR 1060 POKE SD+5,31:POKE SD+6 ,208:POKE SD,240:POKE {SPACE}SD+1,4:POKE SD+	SX 250
4,33 DX 1070 FOR S=1 TO 100:NEXT:GO	BG 260
TO1090 PF 1080 POKE SD+5,8:POKE SD+6, 240:POKE SD,0:POKE SD+	PP 270
1,90:POKE SD+4,17 AC 1090 FOR S=1 TO 100:NEXT:PO KE SD+4,0:POKE SD,0:PO	MA 280
KE SD+1,Ø:RETURN	PM 290
Program 2: MLX For Commodore 128	5Q 300
AE 100 TRAP 960:POKE 4627,128:	RD 316
DIM NL\$,A(7)	DD 328
XP 110 Z2=2:Z4=254:Z5=255:Z6=2 56:Z7=127:BS=256*PEEK(4	AH 330 QD 340
627):EA=6528Ø FB 12Ø BE\$=CHR\$(7):RT\$=CHR\$(13	
):DL\$=CHR\$(20):SP\$=CHR\$	JA 350
(32):LF\$=CHR\$(157) KE 130 DEF FNHB(A)=INT(A/256):	BR 360
DEF FNLB(A)=A-FNHB(A)*2 56:DEF FNAD(A)=PEEK(A)+	
256*PEEK(A+1)	Sugara and a sugara
JB 140 KEY 1, "A":KEY 3, "B":KEY 5, "C":KEY 7, "D":VOL 15	QA 378
:IF RGR(Ø)=5 THEN FAST FJ 150 PRINT"{CLR}"CHR\$(142);C	
HR\$(8):COLOR Ø,15:COLOR 4,15:COLOR 6,15	PS 380
GQ 160 PRINT TAB(12)" [RED]	
[RVS][2 SPACES][9 0] [2 SPACES]"RT\$; TAB(12)"	RC 396
<pre>{RVS}[2 SPACES][OFF] {BLU] 128 MLX {RED}</pre>	AC 400
<pre>[RVS]{2 SPACES}"RT\$;TAB (12)"[RVS]{13 SPACES}</pre>	
{BLU}"	QB 410
FE 170 PRINT"{2 DOWN} {3 SPACES}COMPUTEI'S MA	FB 420
CHINE LANGUAGE EDITOR [2 DOWN]"	
DK 180 PRINT" [BLK] STARTING ADD RESSE43";: GOSUB 260:1F	RD 430
[SPACE]AD THEN SA=AD:EL	
SE 180 FH 190 PRINT"[BLK][2 SPACES]EN	XB 440
DING ADDRESS[4]";:GOSUB 260:IF AD THEN EA=AD:E	JP 450
LSE 190	02 450
MF 200 PRINT" [DOWN] [BLK] CLEAR [SPACE] WORKSPACE [Y/N]?	
<pre>E4]":GETKEY A\$:IF A\$&lt;&gt;" Y" THEN 220</pre>	PS 460
QH 210 PRINT" [DOWN] [BLU] WORKIN	GB 470
G"; :BANK Ø:FOR A=BS [SPACE]TO BS+(EA-SA)+7:	
POKE A, Ø:NEXT A:PRINT"D ONE"	HA 480
DC 220 PRINT TAB(10)"{DOWN} [BLK][RVS] MLX COMMAND	DP 490
[SPACE]MENU E43[DOWN]":	
PRINT TAB(13)"{RVS}E {OFF}NTER DATA"RT\$;TAB(	
13)"[RVS]D[OFF]ISPLAY D ATA"RT\$;TAB(13)"[RVS]L	BA 500
[OFF]OAD FILE"	
HB 230 PRINT TAB(13)" [RVS]S	NO16040

	1			
88) 		[OFF]AVE FILE"RT\$; TAB(1	AR	51
	899	3)"{RVS}C{OFF}ATALOG DI SK"RT\$;TAB(13)"{RVS}Q	639	299
88	880	{OFF}UIT[DOWN] [BLK]"	1111	14
AP	248		DX	52
976	866	CQ", A\$):ON A GOTO 340,5	1999	98
980	800	50,640,650,930,940:GOSU B 950:GOTO 240	ХВ	53
SX	250	PRINT"STARTING AT"; : GOS	684	22
		UB 260:IF(AD<>0)OR(AS=N LS)THEN RETURN:ELSE 250	CA	54
BG	260	AS=NLS:INPUT AS:IF LEN(		
	822	A\$)=4 THEN AD=DEC(A\$)	MC	55
PP	27Ø	IF AD=0 THEN BEGIN: IF A \$<>NL\$ THEN 300: ELSE RE	000	
88	888	TURN: BEND		
MA	280	IF AD SA OR AD EA THEN	JF	56
	290	{SPACE}300 IF AD>511 AND AD<65280	1111	24
PM	290	[SPACE] THEN PRINT BES;:	2222	92
169	9997	RETURN	099	112
SQ	300	GOSUB 950:PRINT"[RVS] I	XA	57
899		NVALID ADDRESS {DOWN} {BLK}":AD=0:RETURN	910	
RD	310		DJ	58
	1992	+Z5*(CK>Z7):GOTO 330	922	22
DD AH	32Ø 33Ø	CK=CK*Z2+Z5*(CK>Z7)+A CK=CK+Z5*(CK>Z5):RETURN	011	992
QD	340	PRINT BES; " [RVS] ENTER	XB	59
979	997	[SPACE]DATA ": GOSUB 250	GR	60
9 <u>99</u>		:IF AS=NLS THEN 220	())	
JA	350	BANK Ø:PRINT:F=Ø:OPEN 3		82
BR	36Ø		EB	61
999	9999	)+":";:IF F THEN PRINT	ок	62
<i>999</i>	9999	<pre>{SPACE }L\$: PRINT" {UP} {5 RIGHT }";</pre>	070	110
QA	37Ø	FOR I=Ø TO 24 STEP 3:B\$	XS	63 64
999	9999	=SP\$:FOR J=1 TO 2:IF F	RF	04
999		<pre>{SPACE}THEN B\$=MID\$(L\$, I+J,1)</pre>	899	
PS	380		BP	65
	366	[SPACE]I<24 THEN PRINT"	DM	66
86	9 <i>09</i> 9	(OFF]";	010	
RC	390	GETKEY A\$:IF (A\$>"/" AN D A\$<":") OR(A\$>"@" AND	000	62
899	9778	AS<"G") THEN 470	RF	67
AC	400	A\$<"G") THEN 470 IF A\$="+" THEN A\$="E":G	1999	111
OP	410	OTO 470 IF AS="-" THEN AS="F":G	SQ	68
90	410	OTO 470	699	99
FB	420	IF A\$=RT\$ AND ((I=0) AN	SP	69
892	866	D (J=1) OR F) THEN PRIN T B\$;:J=2:NEXT:I=24:GOT		
<i>666</i>	860	0 480	EH	70
RD	430	IF AS="[HOME]" THEN PRI	0111	110
914	9999	NT B\$:J=2:NEXT:I=24:NEX	JH	71
XB	440	T:F=Ø:GOTO 36Ø IF (A\$="{RIGHT}") AND F	88	
800		THEN PRINT B\$+LF\$; : GOT	MC	72
120		0 470	600	66
JP	450	IF A\$<>LF\$ AND A\$<>DL\$ {SPACE}OR ((I=0) AND (J	000	88
999	108	=1)) THEN GOSUB 950:GOT	GC	73
822	880	0 390	1111	
PS	46Ø	A\$=LF\$+SP\$+LF\$:PRINT B\$ +LF\$::J=2-J:IF J THEN P	866	118
888	886	RINT LF\$7:I=I-3	RA	74
GB	470	PRINT A\$; :NEXT J:PRINT	910	87
HA	480	<pre>{SPACE}SP\$; NEXT I:PRINT:PRINT"{UP}</pre>	114	11
	400	[5 RIGHT]";:LS="	1189	98) 
	1111	[27 SPACES]"	110	
DP	490	FOR I=1 TO 25 STEP 3:GE T#3,A\$,B\$:IF A\$=SP\$ THE		75
	8///	N I=25:NEXT:CLOSE 3:GOT	GA	1
111	1811	O 22Ø	1111	14
BA	500	A\$=A\$+B\$:A=DEC(A\$):MID\$ (L\$,I,2)=A\$:IF I<25 THE	ED	76
111	1111	N GOSUB $320:A(1/3)=A:GE$	FD	10
	6///	T#3,A\$	114	111
1111	2000		and a	000

AR	51Ø	NEXT I: IF A <> CK THEN GO SUB 950: PRINT: PRINT"
		[RVS] ERROR: REENTER LI
	520	NE ":F=1:GOTO 360 PRINT BE\$:B=BS+AD-SA:FO
	9210	R I=Ø TO 7:POKE B+I,A(I
хв	53Ø	):NEXT I F=0:AD=AD+8:IF AD<=EA T
20		HEN 360
CA	540	CLOSE 3:PRINT"{DOWN} {BLU}** END OF ENTRY **
92	1222	[BLK] [2 DOWN] ": GOTO 650
MC	550	PRINT BE\$; "{CLR} {DOWN} {RVS} DISPLAY DATA ":GO
		SUB 250:IF AS=NLS THEN
	56Ø	[SPACE]220 BANK Ø:PRINT"[DOWN]
	500	{BLU}PRESS: [RVS]SPACE
88	1999	{OFF} TO PAUSE, {RVS}RE
		TURN (OFF) TO BREAK [4]
YA	57Ø	PRINT HEX\$(AD)+":";:GOS
2	1	UB 310:B=BS+AD-SA
DJ	58Ø	FOR I=B TO B+7:A=PEEK(I
99	900	):PRINT RIGHT\$(HEX\$(A), 2);SP\$;:GOSUB 320:NEXT
80	<i>1099</i>	[SPACE]I
хв	590	PRINT" [RVS]"; RIGHT\$ (HEX
GR	600	<pre>\$(CK),2) F=1:AD=AD+8:IF AD&gt;EA TH</pre>
	870	EN PRINT" {BLU} ** END OF
22		DATA **":GOTO 220
EB	610	GET A\$:IF A\$=RT\$ THEN P RINT BE\$:GOTO 220
QK	620	IF A\$=SP\$ THEN F=F+1:PR
99	1002	INT BE\$;
XS	630	ON F GOTO 570,610,570
RF	640	PRINT BE\$" [DOWN] [RVS] L OAD DATA ": OP=1:GOTO 66
80	9 <u>940</u>	Ø
BP	65Ø	PRINT BE\$"{DOWN}{RVS} S AVE FILE ":OP=0
DM	66Ø	F=Ø:FS=NLS:INPUT"FILENA
88	9999	MEE43";F\$:IF F\$=NL\$ THE N 220
RF	670	PRINT" [DOWN] [BLK] [RVS]T
		[OFF]APE OR [RVS]D[OFF]
	680	ISK: [4]"; GETKEY A\$:IF A\$="T" THE
30	000	N 850:ELSE IF A\$ ** D" T
9£	1111	HEN 680
SP	690	THEN 760
EH	700	DOPEN#1, (F\$+", P"), W: IF
		{SPACE}DS THEN A\$=D\$:GO TO 740
JH	710	BANK Ø: POKE BS-2, FNLB (S
	999	BANK Ø:POKE BS-2,FNLB(S A):POKE BS-1,FNHB(SA):P RINT "SAVING ";F\$:PRINT
MC	720	FOR A=BS-2 TO BS+EA-SA:
11		PRINT#1, CHR\$(PEEK(A));:
22		IF ST THEN AS="DISK WRI
GC	73Ø	TE ERROR":GOTO 750 NEXT A:CLOSE 1:PRINT"
11		{BLU}** SAVE COMPLETED
	922	{SPACE } WITHOUT ERRORS *
RA	74ø	*":GOTO 220 IF DS=63 THEN BEGIN:CLO
		SE 1:INPUT" [BLK] REPLACE
	1118	EXISTING FILE [Y/N]843
		":A\$:IF A\$="Y" THEN SCR ATCH(F\$):PRINT:GOTO 700
11		ELSE PRINT" [BLK] ": GOTO
19	1911	660:BEND
GA	75Ø	CLOSE 1:GOSUB 950:PRINT "{BLK}{RVS} ERROR DURIN
	1111	G SAVE: [4]":PRINT AS:G
11	1110	OTO 22Ø
FD	760	DOPEN#1, (F\$+", P"): IF DS THEN A\$=DS\$: F=4: CLOSE
11	1990	[SPACE]1:GOTO 790
111	(111)	

	a second second	
PX	770	GET#1,A\$,B\$:CLOSE 1:AD=
000	9999	ASC(A\$)+256*ASC(B\$):IF
116	8116	[SPACE]AD <> SA THEN F=1:
111	707	GOTO 790 PRINT"LOADING ";F\$:PRIN
KB	78Ø	T:BLOAD(F\$), BØ, P(BS):AD
9999	8773	=SA+FNAD(174)-BS-1:F=-2
	9999	*(AD <ea)-3*(ad>EA)</ea)-3*(ad>
RQ	79Ø	IF F THEN 800:ELSE PRIN
209	889	T" [BLU] ** LOAD COMPLETE
000	890	D WITHOUT ERRORS **":GO
PD	800	COSUR DEG. PRINT [BIK]
ER	000	GOSUB 950:PRINT"{BLK} [RVS] ERROR DURING LOAD
192	922	: [4]":ON F GOSUB 810,8
9189	9999	20,830,840:GOTO220
QJ	810	PRINT"INCORRECT STARTIN
999	080	G ADDRESS (";HEX\$(AD);"
12	820	)":RETURN PRINT"LOAD ENDED AT ";H
DP	820	EXS(AD):RETURN
EB	830	PRINT TRUNCATED AT ENDI
177		NG ADDRESS ("HEX\$(EA)")
899	9993	":RETURN
FP	84Ø	PRINT"DISK ERROR ";A\$:R
111		ETURN
KS	850	PRINT "TAPE": AD=POINTER(
110	1111	F\$):BANK 1:A=PEEK(AD):A L=PEEK(AD+1):AH=PEEK(AD
911	1111	+2)
XX	860	BANK 15:SYS DEC("FF68")
211	800	,0,1:SYS DEC("FFBA"),1,
1119		1,Ø:SYS DEC("FFBD"),A,A
699	800	L, AH:SYS DEC("FF90"),12
100	870	8:1F OP THEN 890 PRINT:A=SA:B=EA+1:GOSUB
FG	870	920:SVS DEC("E919").3:
111	111	920:SYS DEC("E919"),3: PRINT"SAVING ";F\$
AB	880	A=BS:B=BS+(EA-SA)+1:GOS
110		UB 920:SYS DEC("EA18"):
(1))	1119	PRINT" [DOWN] [BLU] ** TAP
111	1000	E SAVE COMPLETED **":GO
CP	89Ø	TO 220
m	0.90	SYS DEC("E99A"):PRINT:I F PEEK(2816)=5 THEN GOS
1111		UB 950:PRINT" [DOWN]
	920	{BLK} [RVS] FILE NOT FOU
1916	1111	ND ": GOTO 220
GQ	900	
999	1110	":AD=FNAD(2817):IF AD<>
$\partial \partial A$	1994	SA THEN F=1:GOTO 800:EL SE AD=FNAD(2819)-1:F=-2
119	1184	*(AD <ea)-3*(ad>EA)</ea)-3*(ad>
TD	910	
111	1990	UB 920:SYS DEC("E9FB"):
1191		IF ST>Ø THEN 800:ELSE 7
140	000	90
XB	92Ø	
111	966	,FNHB(A):POKE 174,FNLB( B):POKE 175,FNHB(B):RET
1155	666	URN
CP	930	CATALOG : PRINT " [ DOWN ]
1111	1999	[BLU] ** PRESS ANY KEY F OR MENU **":GETKEY A\$:G
111	102	
000	1111	ОТО 220
MM	940	PRINT BES" [RVS] QUIT
111		<pre>[4]";RT\$;"ARE YOU SURE {SPACE}[Y/N]?":GETKEY A</pre>
163	000	S:IF AS<>"Y" THEN 220:E
411	1111	LSE PRINT" [CLR] ": BANK 1
110	1111	5:END
JE		
AF	96Ø	IF ER=14 AND EL=260 THE
MV	97ø	N RESUME 300 IF ER=14 AND EL=500 THE N RESUME NEXT
111		N RESUME NEXT
KJ	98Ø	IF ER=4 AND EL=780 THEN
1119	1999	F=4:A\$=DS\$: RESUME 800
DQ	990	
111	1111	SE PRINT ERRS(ER);" ERR
999	666	OR IN LINE"; EL

COMPUTE!'s Gazette is looking for utilities, games, applications, educational programs, and tutorial articles. If you've created a program that you think other readers might enjoy or find useful, send it, on tape or disk to:

### Submissions Reviewer COMPUTE! Publications P.O. Box 5406 Greensboro, NC 27403

Please enclose an SASE if you wish to have the materials returned. Articles are reviewed within four weeks of submission.

#### COMPUTE!'s Gazette Subscriber Services

Please help us serve you better. If you need to contact us for any of the reasons listed below, write to us at:

COMPUTE!'s Gazette P.O. Box 10957 Des Moines, IA 50340

or call the Toll Free number listed below.

Change of Address. Please allow us 6-8 weeks to effect the change; send your current mailing label along with your new address.

**Renewal.** Should you wish to renew your Gazette subscription before we remind you to, send your current mailing label with payment or charge number, or call the Toll Free number listed below.

New Subscription. A one-year (12month) U.S. subscription to COMPUTEI's Gazette is \$24 (2 years, \$45; 3 years, \$65. For subscription rates outside the U.S., see staff page). Send us your name and address or call the Toll Free number listed below.

**Delivery Problems.** If you receive duplicate issues of *COMPUTEI's Gazette*, if you experience late delivery, or if you have problems with your subscription, please call the Toll Free number listed below.

COMPUTE!'s Gazette 1-800-247-5470 In IA 1-800-532-1272 All programs listed in this magazine are available on the GAZETTE Disk. See details elsewhere in this issue.

#### **BEFORE TYPING...**

Before typing in programs, please refer to "How To Type In COMPUTE!'s GAZETTE Programs," which appears before the Program Listings.

# Persuasion

(Article on page 48.)

- RS 10 POKE 53269,0:POKE 53280, 7:POKE 53281,7:PRINT"{CL R}{4 DOWN}{RED}"

		2 SPACES   [OFF] [RVS] [K]
JK	6Ø	OFF J EK3 (RVS) EK3 (OFF J EK3 [RVS] EK3 (OFF ) EK3 (RVS) E 3 (OFF ) EK3 (RVS) EK3 (OFF ) E 3 (RVS) EK3 EK3 (OFF ) E 1 (RVS) EK3 (OFF ) EK3 (OFF ) E (RVS) EK3 (OFF ) EK3 (RVS ) K3 (OFF ) EK3 (RVS ) EK3 (OFF ) K3 (2 SPACES ) [RVS ) EK3 (OFF ) K3 (OFF ) EK3 (RVS ) E K3 (OFF )
СН	70	<pre> ] EK3 [ RVS ] EK3 [ OFF ] EK3 [ RVS ] EK3 [ OFF ] EK3 [ RVS ] EK3 [ OFF ] ] EK3 [ RVS ] EK3 [ OFF ] EK3 [ 3 PACES ] [ RVS ] EK3 [ OFF ] EK3 [ RVS ] EK3 [ OFF ] EK3 [ RVS ] EK3 [ OFF ] EK3 [ RVS ] EK3 [ 2 OFF ] EK3 [ RVS ] EK3 [ 2 PRINT " [ OFF ] EK3 [ RVS ] EK3 [ RVS ] EK3 [ ]</pre>
		OFF] [K] [RVS] [K] [OFF] [] ] [RVS] [K] [2 SPACES] [OFI ] [2 SPACES] [RVS] [2 SPACE S] [OFF] [RVS] [K] [OFF] [K] [RVS] [K] [OFF] [K] [RVS] [K] [2 SPACES] [OFF] [K] [RVS] [2 SPACES] [OFF] [K] [RVS] [2 SPACES] [OFF] [K] [RVS] [2 SPACES] [OFF] [K] [RVS] [3 SPACES] [OFF] [K] [RVS] [3 SPACES] [OFF] [K] [RVS] [3 SPACES] [OFF] [K] [RVS] [4 SPACES] [OFF] [K] [OFF] [4 SPACES] [OFF] [K] [OFF] [K] [OFF] [4 SPACES] [OFF] [K] [OFF]
HG		<pre> ] EK3"; PRINT" [RVS] EK3[OFF] EK3 [RVS] EK3[OFF] EK3[2 SPACE S] [RVS] EK3[OFF] EK3[2 SPACE S] EK3[OFF] EK3[RVS] EK3[OFF] EK3[RVS] EK3[OFF] EK3[RVS] EK3[OFF] EK3[CFF] EK</pre>
GE		][OFF][K3][RVS] [OFF]"; PRINT"[K3] [RVS][K3][OFF] K3] [RVS][K3][OFF][K3][2 SI ACES][RVS][K3][OFF][K3][RIS] [OFF] [RVS][K3][OFF][K3][RVS][3] [RVS][K3][OFF][K3][RVS][5] [RVS][K3][OFF][K3][RVS][5] [OFF][K3][RVS][K3][OFF][5] ][RVS][K3][OFF][K3][RVS][5] [RVS][K3][OFF][K3][RVS][5] [RVS][K3][OFF][K3][RVS][5] [RVS][K3][OFF][K3][RVS][5] [RVS][K3][OFF][K3][RVS][5] [RVS][K3][OFF][K3][RVS][5] [RVS][K3][OFF][K3][RVS][5] [RVS][K3][OFF][K3][RVS][5] [RVS][K3][OFF][K3][RVS][5] [RVS][K3][OFF][K3][RVS][5] [RVS][K3][OFF][K3][RVS][5] [RVS][K3][OFF][K3][RVS][5] [RVS][K3][OFF][K3][RVS][5] [RVS][K3][OFF][K3][RVS][5] [RVS][K3][OFF][K3][RVS][5] [RVS][K3][OFF][5] [RVS][K3][N] [RVS][K]
GQ	100	EK3 (RVS) EK3 (OFF) EK3";
RR	110	FF   [RVS]"; PRINT" [K] [OFF ] [K] [RVS]
КJ	120	K3[OFF]EK3"CHR\$(8) POKE 53269,0:POKE 5324
SA	130	,Ø:POKE 53251,Ø:PL=1 FOR I=828 TO 892:READ
HS	140	:POKE I,A:NEXT DIM C(1,15):FOR A=1TO :READ P:READ C(Ø,P),C(
BF	150	, P):NEXT:FOR A=0 TO 6 READ X1(A),X2(A):NEXT: OR A=896 TO 959:READ B POKE A,B:NEXT:POKE 204
PC	160	,14 POKE 2041,14:POKE 5326 ,3:X(0)=5:Y(0)=0:X(1)=
		$:Y(1)=6:W(\emptyset)=6:W(1)=11$

		и. ти	400	P
JA 180	828:PC=1Ø63:CP=55335		400	,
PR 190	S] [4] [7 SPACES]": DS=" [R VS] P[DOWN] [LEFT] E[DOWN] [LEFT] R[DOWN] [LEFT] S[DO	ED	410	P R J L
CH 200	WN   [LEFT]U[DOWN   [LEFT]A [DOWN ] [LEFT]S[DOWN ] [LEF T]I[DOWN] [LEFT]O[DOWN] [ LEFT]N" ES="[RVS] [DOWN ] [LEFT]	KE	420	PS
Ch 200	{DOWN}{LEFT} {DOWN}{LEF T} {DOWN}{LEFT} {DOWN}{LEF T} {DOWN}{LEFT} {DOWN}{		430	J    9
HP 21Ø	N { LEFT } { DOWN } { LEFT } { DOWN } { LEFT } " A \$=" { RED } { RVS } { 2 SPACES		44Ø 45Ø	GP78
	<pre>}[DOWN][2 LEFT][2 SPACE S][OFF]":B\$="[YEL]N[2 S PACES]M":C\$="[YEL]M[2 S PACES]M":SP=13:AC=3:FOR X=1 TO 4:PRINTSPC(SP);</pre>	ЈК	46Ø	I H)N
XQ 22Ø	the second se	DX	47Ø	Pall 9
CC 23Ø	N)":NEXTX GOTO 260	RP	48Ø	PO
AS 240	SP=SP+6:AC=AC-2:PRINT"{ 2 UP}":FOR X=1 TO 3:PRI NT SPC(SP);:FOR I=1 TO		49Ø	J A X
JH 25Ø	AC PRINT A\$"{DOWN}{3 LEFT} "B\$"{2 UP}{3 SPACES}";:	QQ	5ØØ 51Ø	IIR
XK 26Ø	NEXT: SP=SP+3:AC=AC-1:PR INT" { 2 DOWN } ":NEXT SP=SP+5:AC=AC-2:PRINT" {	DX	520	x + 1
	3 UP}":FOR I=1 TO 3:PRI NT SPC(SP);:FOR X=1 TO AC	DR XS	53Ø	ICI
EM 27Ø	PRINT C\$" [DOWN] [3 LEFT] "A\$" [3 SPACES] [2 UP]";: NEXT:SP=SP+3:AC=AC-1:PR INT" [2 DOWN] ":NEXT	DK	55Ø 56Ø	) G I
KP 280	PRINT" [HOME] [RVS] [BLU] [ 39 SPACES] ":MT\$=" [RVS] [OFF] ":POKE PC,160	AR	57Ø	STI
QX 290 DX 300	POKE CP,6:T=12:M=11:AE= 14:FOR Z=1 TO 10 FOR I=1 TO T:PRINT MT\$;			s
SK 310	<pre>:NEXT:PRINT"£"SPC(AE); :PRINT"§*3"; FOR I=1 TO M:PRINT MT\$;</pre>	KR	58Ø	F )
HG 32Ø	:NEXT PC=PC+40:CP=CP+40:POKE PC,160:POKE CP,6:T=T-1:	GR	59Ø	PS.
FA 33Ø	M=M-1:AE=AE+2:PRINT PRINT"{UP}":NEXT:PRINT" {RVS}{3 SPACES}"SPC(34) "[RVS]{2 SPACES}{OFF}":	DF	600	) P S
	PRINT:POKE PC+40,160:PO KE CP+40,6	SF	61Ø	I
MX 34Ø	POKE PC+80,160:POKE CP+ 80,11:PC=PC+80:CP=CP+80 :PRINT"[2 UP]";	-	62Ø	I
MR 350	PRINT "[4][RVS][3 SPACES ]"SPC(34)"[RVS][2 SPACE S][OFF]":T=T+1:M=M+1:AE =AE-2:FOR Z=1 TO 10:FOR	JQ AR	640	INJ
BJ 36Ø	I=1 TOT PRINT MT\$;:NEXT:PRINT"[ RVS][*]"SPC(AE);:PRINT"	PD	65Ø	P
CD 370	[RVS]£";:FOR I=1 TO M: PRINT MT\$;:NEXT PC=PC+40:CP=CP+40:POKE	FX	66Ø	PEA
	PC,160:POKE CP,11:T=T+1 :M=M+1:AE=AE-2:PRINT:PR INT"{UP}"	JE	67Ø	8 P
GJ 38Ø	NEXT:PRINT" [RVS] [39 SPA CES]"	EB	68Ø	PS
FA 39Ø	PRINT" [RVS] [39 SPACES] [ HOME]"	FJ	690	F 7

JH	400	POKE 1983,160:POKE 2023 ,160:POKE 56255,11:POKE
ED	410	56295,11 POKE 53281,Ø:SP=53248:P
		RINT " [HOME ] [ 3 DOWN ] [RVS ] [BLU] NORTH [ 2 DOWN ] [ 4
		LEFT ] "SC (Ø) " [LEFT ] [RVS ]
KE	420	PRINT" [12 DOWN ] [RVS] [4] SOUTH [2 DOWN ] [4 LEFT]"
НА	430	SC(1)"[LEFT][RVS] "
		=-1:JY(6)=1:JX(9)=1:JY(9)=1:JY(9)=1:JY(10)=1
QQ	440	GOSUB 730
KQ	450	PL=-(PL=Ø):TS=PEEK(5328 7):POKE 53287,PEEK(5328
		8) : POKE 53288, TS
JK	460	IFPL=1THENPF=11:PRINT"{ HOME}{DOWN}{BLU}"SPC(39
		)E\$:PRINT"[HOME][13 DOW
DY	470	N} [4] "SPC(39);:GOTO 480 PRINT " [HOME] [13 DOWN] [4
DA	410	]"SPC(39)E\$:PF=6:PRINT"
		<pre>[HOME] [DOWN] {BLU} "SPC(3 9);</pre>
RP	48Ø	POKE 646, PF: PRINT D\$" [H
JB	490	OME }" JV=PEEK(56320):J=15-(JV
		AND15):X=X(PL):Y=Y(PL):
CA	500	X=X+JX(J):Y=Y+JY(J) IF Y<Ø OR Y>6 THEN 490
QQ	51Ø	IF X <x1(y) or="" x="">X2(Y) O</x1(y)>
DX	520	R JY(J)=Ø THEN 49Ø X(PL)=X:Y(PL)=Y:S=5538Ø
		+X*3+Y*120:C=PEEK(S)AND
DR	53Ø	15:QQ=1:GOSUB 730 IF C(PL,C)=W(PL) THEN S
xs	54Ø	C(PL)=SC(PL)+1:QQ=2 IF C(PL,C)=2 THEN SC(PL
DV		)=SC(PL)-1
DK QM	55Ø 56Ø	GOSUB 69Ø IF C(PL,C)=15 THEN POKE
		S,15:POKE S+1,15:POKE S+40,11:POKE S+41,11:GO
	-	то 590
AR	57Ø	IF C(PL,C)=14 THEN POKE S,14:POKE S+1,14:POKE
		S+40,6:POKE S+41,6:GOTO
KR	58Ø	590 FOR A=0 TO 1:FOR B=0 TO
		1:POKE S+A+B*40,C(PL,C
GR	59Ø	):NEXTB,A PRINT"{HOME}[3 DOWN][RV
		S   BLU   NORTH [ 2 DOWN ] [4 LEFT ] "SC (0) " [LEFT ] [RVS
		] "
DF	600	PRINT"{11 DOWN}{RVS}[4] SOUTH[2 DOWN]{4 LEFT}"
		SC(1)"{LEFT}{RVS} "
SF	610	IF SC(Ø)=15 AND SC(1)=1 5 THEN 680
RG	62Ø	IF SC(Ø)=16 OR SC(1)=16
JQ	63Ø	THEN 640 GOTO 450
	64Ø	IF SC(1)>SC(Ø) THEN PRI
		NTDN\$" THE SOUTH IS THE WINNER{12 SPACES}{HOME
PD	65Ø	]":GOTO660 PRINT DN\$" THE NORTH IS
FD	0.00	THE WINNER[12 SPACES][
FX	66Ø	HOME ] " PRINT DN\$" [DOWN ] [RVS] [L
		EFT   PRESS ANY KEY TO PL
		AY AGAIN(HOME)":POKE 19 8,0:WAIT 198,1
JE	67Ø	PRINT" {CLR }": POKE 53281
EB	680	,7:RUN 120 PRINT DN\$" [8 SPACES]IT'
		S A TIE [HOME] ":GOTO 660
FJ	690	FOR 0=1 TO QQ:FOR L=542 72 TO 54295

ME 700 POKE L,0:NEXT:POKE 5429	30F8:00 00 00 00 00 00 00 0F 68	33A0:00 B0 00 00 B0 00 00 00 B8
6,15:POKE 54277,8:POKE	3100:00 15 70 00 55 5C 00 55 27	33A8:00 00 00 00 00 FØ 00 00 D2
54278,255:POKE 54276,23	3108:5F Ø1 55 57 Ø1 55 57 Ø1 87	33B0:A0 00 00 80 00 00 20 00 AF
PB 710 POKE 54287,40:POKE 5427	3110:55 57 01 5F 55 01 70 15 AD	33B8:00 00 00 00 00 00 00 08 2A
8,15:FOR I=1 TO 10:POKE	3118:01 70 15 01 70 05 01 70 D3	33CØ:00 15 7F 00 55 55 00 55 B1
54273, I:NEXTI, O:RETURN	3120:05 01 70 05 01 5C 01 01 20	33C8:55 ØØ 55 55 Ø1 55 55 Ø1 E2
SH 720 POKE 646, PF: RETURN	3128:5C Ø1 ØØ 57 Ø1 ØØ 5B C1 EE	33DØ:55 FF Ø1 5F ØØ Ø1 5C ØØ B4
JM 730 H1=51+X(0)*24:H2=51+X(1	3130:00 6F F1 00 BF FE 03 F0 9D	33D8:01 70 00 01 70 00 01 70 E1
)*24:POKE SP+1,Ø:POKE S	3138:0F 00 00 00 00 00 00 0F 31	33E0:00 01 70 00 01 70 00 01 60
P+3,0	3140:00 00 00 00 00 00 00 00 A2	33E8:70 00 01 70 00 01 70 00 93
JD 740 POKE SP,H1 AND 255 :POKE	3148:FC ØØ Ø1 55 ØØ Ø3 FF ØØ AA	33FØ:01 70 ØF 02 B3 FF 03 FF 99
SP+2,H2 AND 255:MS=INT	3150:03 FA 00 03 FB 00 03 BA C3	33F8:FØ ØØ ØØ ØØ ØØ ØØ ØØ ØF E6
(H1/255)+2*INT(H2/255)	3158:00 03 AA 00 02 AA 00 02 8D	3400:00 00 00 00 00 00 50 00 09
SB 750 POKE SP+16, MS: POKE SP+1	3160:A0 00 03 A0 00 05 E7 00 61	3408:00 50 00 00 50 00 00 50 57
,64+Y(Ø)*24:POKE SP+3,6	3168:15 75 ØØ 1D 55 ØØ 1D 55 BE	3410:00 00 50 00 00 50 00 00 C3
4+Y(1)*24:RETURN	3170:00 17 55 00 15 A9 00 35 C7	3418:50 00 00 A0 00 00 20 00 F2
PX 760 DATA 169,27,141,17,208,	3178:A9 ØØ ØF 57 ØØ Ø1 57 ØØ B9	3420:00 20 00 00 00 00 00 00 90
169,127,141,13,220,169	3180:00 00 00 00 00 00 00 00 E2	3428:00 00 00 00 00 00 00 00 00 90
DF 770 DATA 86,141,20,3,169,3,	3188:00 00 00 00 00 00 00 00 EA	3430:00 00 00 C0 00 00 F0 00 86
141,21,3,169,129	3190:00 00 00 00 00 80 00 00 F4	3438:00 00 00 00 00 00 00 00 A0
AC 780 DATA 141,26,208,96,169,	3198:00 00 00 00 00 00 00 00 FA	3440:00 00 00 00 00 00 00 00 A8
1,141,25,208,162,5	31AØ:00 00 00 00 FF C2 80 55 64	3448:00 00 00 00 00 00 00 00 B0
DC 790 DATA 160,11,173,18,208,	31A8:6A 8Ø 55 6A 8Ø 5F CØ ØØ B4	3450:00 00 00 00 00 00 00 00 B8
201,10,176,4,162,146	31B0:70 00 00 C0 00 00 00 00 57	3458:00 00 00 00 00 00 00 00 C0
DS 800 DATA 160,6,140,32,208,1	31B8:00 00 00 00 00 00 00 00 1B	3460:00 00 00 00 00 00 00 00 00 C8
42,18,208,173,13,220	31C0:00 01 57 00 03 FF 00 01 67	3468:03 FØ ØØ Ø5 54 ØØ ØF FC 9C
DP 810 DATA 41,1,240,3,76,49,2	31C8:57 ØØ Ø1 57 ØØ Ø1 57 ØØ 1F	3470:00 ØF E8 00 ØF EC 00 ØE F3
34,76,188,254	31DØ:01 55 ØØ Ø1 55 ØØ Ø1 55 1B	3478:EA ØØ ØE A8 ØØ ØA A8 Ø2 1E
BF 820 DATA 2,5,5,5,14,15,14,6	31D8:00 01 5D 00 01 5C 00 01 A1	3480:00 00 00 00 00 00 00 00 E8
	31E0:5C 00 05 5C 00 15 70 00 0D	3488:00 00 00 00 00 00 00 00 F0
,5,15,5,11,6,2,6,11,11 YH 930 DATE 2,3,7,2,9,1,9,0,10	31E8:55 CØ Ø1 57 ØØ Ø5 5C ØØ 88	3490:00 00 00 00 00 00 00 00 F8
XH 830 DATA 2,3,7,2,8,1,9,0,10	31FØ:15 7Ø ØF ØA 7Ø FF Ø2 AF B3	3498:00 00 00 00 00 00 00 00 01
,1,9,2,8,3,7	31F8:FF ØF FØ ØØ ØØ ØØ ØØ ØØ 3D 3200:00 ØØ ØØ ØØ ØØ ØØ ØØ 64	34AØ:00 00 00 00 00 00 00 00 00 09
ME 840 DATA 0,0,0,0,0,0,31,255		34A8:00 00 00 00 00 00 00 00 11
MD 850 DATA 252,31,255,252,28,	3208:00 00 00 00 C0 00 00 70 E2 3210:00 00 5C 00 00 57 00 00 5D	34B0:00 00 00 00 00 00 00 00 19 34B8:00 00 00 00 00 00 00 00 22 23
Ø,28,28	3218:55 CØ ØØ 15 CØ ØØ 35 CØ D9	34B8:00 00 00 00 00 00 00 02 23 34C0:00 0A 80 00 0E 80 00 07 35
PK 860 DATA 255,156,28,193,156	3220:00 35 CØ ØØ Ø5 CØ ØØ Ø5 1A	34C8:97 ØØ Ø5 D5 ØØ 15 55 ØØ F9
,28,193,156	3228 : CØ ØØ Ø5 CØ ØØ Ø5 CØ ØØ 2F	34D0:55 55 00 55 5C 01 5D 5C 8C
DJ 870 DATA 28,193,156,28,193,	3230:C5 CØ ØØ C5 CØ ØØ FA BØ BØ	34D8:03 C5 5C 0D 75 5C 0D 5F 27
156,28,255	3238:00 FF FØ ØØ ØØ ØØ ØØ ØØ BA	34EØ:FF 35 55 55 35 D5 55 35 77
EB 880 DATA 156,28,192,28,28,1	3240:00 3F 00 00 55 40 00 FF 20	34E8:F5 55 35 C5 55 B5 CØ ØØ A7
92,28,28	3248:CØ ØØ FE 8Ø ØØ FE CØ ØØ 72	34FØ:B5 CØ FF BA CF FF FF FF 8E
QB 890 DATA 192,28,28,192,28,2	3250:EE AØ ØØ EA 80 ØØ AA 80 DC	34F8:FF 00 00 00 00 00 00 02 63
8,192,28	3258:00 A8 00 00 A8 00 00 EA 17	3500:00 00 00 00 00 00 00 00 6A
JC 900 DATA 28,0,28,31,255,252	3260:D5 00 7A D5 01 5F 55 01 8D	3508:00 C0 00 00 70 00 00 5F 85
,31,255	3268:55 50 05 55 50 05 55 50 13	3510:00 00 55 A8 00 15 A8 00 55
SH 910 DATA 252,0,0,0,0,0,0,0	3270:15 D5 54-17 C5 57 15 A5 2C	3518:0F 00 00 35 C0 00 D5 70 7F
Colorisation and the second second second second	3278:5D Ø5 A1 75 ØØ ØØ D5 ØØ Ø4	3520:00 55 50 00 55 5C 00 50 56
Ringside Karate	3280:00 00 00 00 00 00 00 00 E4	3528:57 ØØ 4Ø 15 CØ ØØ 15 AØ 68
	3288:00 00 00 00 00 00 00 00 EC	3530:FF 05 A8 FF 01 FC FF FF EC
See instructions in article on page	3290:A0 00 00 A0 00 02 B0 00 B8	3538:FC 00 00 00 00 00 00 02 23
52 before typing in.	3298:6A CØ ØØ 6B ØØ ØØ 6C ØØ F1	3540:00 00 00 00 00 00 00 00 AA
	32AØ:00 70 00 00 CØ 00 18 00 57	3548:00 00 00 00 00 00 00 00 00 B2 3550:00 00 00 00 00 00 00 00 BA
3000:00 0F C0 00 15 50 00 3F 65	32A8:01 58 00 15 58 00 55 5C BE	
3008:F0 00 3F A0 00 3F B0 00 31	32B0:05 55 5C 15 55 FØ 55 5C 3F 32B8:00 55 70 00 55 CØ 00 00 2E	3558:00 00 00 00 00 00 00 00 C2 3560:00 00 00 00 00 00 00 00 CA
3010:3B A8 00 3A A0 00 2A A0 D5	3268:00 55 70 00 55 C0 00 00 2E 32C0:00 03 55 00 00 55 00 00 E5	3568:00 00 00 00 00 00 00 00 D2
3018:00 2A 00 00 3A 00 00 5E 33	32C8:55 ØØ ØØ 55 ØØ Ø1 55 ØØ DB	3570:00 00 00 00 00 00 00 00 DA
3020:70 01 57 5C 01 75 57 01 37	32DØ:01 57 ØØ Ø1 5C ØØ Ø1 50 DØ	3578:00 00 00 00 00 00 00 00 E2
3028:5D 55 03 57 5A 00 D5 AA 8B 3030:00 36 A8 00 1D 70 00 15 F2	32D8:00 05 70 00 05 70 00 05 7B	3580:00 00 00 00 00 00 00 00 EA
3030:00 36 A8 00 1D 70 00 15 F2 3038:70 00 15 70 00 3F F0 0F 68	32E0:70 00 15 C0 00 15 C0 00 02	3588:00 00 00 00 00 00 00 00 F2
3040:00 00 00 00 00 00 00 00 A0	32E8:15 CØ ØØ 15 CØ ØØ 17 ØØ 8D	3590:00 00 00 00 00 00 00 00 FA
3040:00 00 00 00 00 00 00 00 00 A8	32F0:00 57 00 00 57 00 00 AB 91	3598:00 00 00 00 00 00 00 00 00 03
3048:00 00 00 00 00 00 00 00 00 00 B0	32F8:0F 00 FF FF 00 00 00 00 E4	35A0:00 00 00 00 00 00 00 00 00 0B
3058:00 00 00 00 00 00 02 00 BC	3300:57 00 00 7C 00 00 70 00 BA	35A8:00 00 00 00 00 00 00 00 13
3060:00 02 80 00 0A C0 00 6B 10	3308:00 CØ ØØ ØØ ØØ ØØ ØØ ØØ 9E	35B0:00 00 00 00 00 00 00 00 1B
3068:00 00 6C 00 00 70 00 00 18	3310:00 00 00 00 00 00 00 00 76	3588:00 00 00 00 00 00 00 00 23
3070:00 00 00 00 00 00 00 00 31	3318:00 00 00 00 00 00 00 00 7E	35C0:00 00 00 00 00 00 00 00 2B
3078:00 00 00 00 00 00 00 08 E3	3320:00 00 00 00 00 00 00 00 86	35C8:00 00 00 00 00 00 00 00 33
3080:00 15 70 00 55 5C 00 55 A5	3328:00 00 00 00 00 00 00 00 8E	35DØ:00 00 00 00 00 00 00 00 3B
3088:5C 01 55 57 01 55 57 01 84	3330:00 00 00 0F FC 00 FF FF 6F	35D8:00 00 00 00 80 00 1E A0 24
3090:55 57 05 5F 55 05 70 15 BC	3338:FF FC ØF FF ØØ ØØ ØØ ØØ BF	35E0:00 DE A1 55 DE AB 55 DF BC
3098:05 70 15 15 C0 05 15 C0 90	3340:00 FC 00 01 55 00 03 FF A6	35E8:EA D5 DF AB 5F DF ED 55 AØ
30A0:05 15 C0 05 17 00 01 17 03	3348:00 03 FA 00 03 FB 00 03 D9	35FØ:FF FF 55 ØØ Ø3 D5 ØØ ØØ 75
30A8:00 01 17 00 01 17 0F 01 AF	3350:BA 80 03 AA 00 02 AA 00 9C	35F8:FF 00 00 00 00 00 00 00 63
30B0:17 3F C1 2B FF FE 3F C0 92	3358:02 AØ ØØ Ø3 AØ ØØ Ø1 EØ FF	3600:00 00 00 00 00 00 00 00 00 60
3088:3F 00 00 00 00 00 00 0F C7	3360:00 05 75 55 05 55 55 05 39	3608:00 00 00 00 00 00 00 00 74
3000:00 00 00 00 00 00 00 00 21	3368:D5 FF Ø5 75 CØ Ø1 5F CØ 3B	3610:00 00 00 00 00 00 07 00 8A
30 C8 : 00 00 00 00 00 00 00 00 29	3370:03 55 6A 00 D5 6A 00 55 A8	3618:00 15 CØ 00 55 70 01 55 A5 3620:70 D5 5D 70 D5 71 70 D7 1A
3000:00 00 00 00 00 00 00 40	3378:CØ ØØ 55 CØ ØØ FF CØ ØØ 77	3628:C1 70 D5 7F 70 75 55 F2 3B
30D8:C0 00 00 70 00 00 70 00 81 30E0:00 70 00 00 70 00 00 70 51	3380:00 00 00 00 00 00 00 00 E6	3630:5D 55 5E 57 F5 5A D6 AD 56
30E0:00 70 00 00 70 00 00 70 00 00 19	3388:00 00 00 00 B0 00 00 AC 21 3390:00 00 B0 00 00 B0 00 00 CF	3638:5A F6 AF FF 3F FØ ØØ ØØ 43
30E8:00 00 70 00 00 70 00 00 FC 00 4E	3398:B0 00 00 B0 00 00 B0 00 C7	3640:00 00 00 00 00 00 00 00 AC
JUPDITO DU DU AC DU DU FC DU 4E	1 2220120 00 00 00 00 00 00 00 00 00	

COMPUTEI's Gazette October 1986 109

$ \begin{array}{cccccccccccccccccccccccccccccccccccc$	38F0:3F       FF       FC $7F$ FF $7C$ $9F$ FA       C4 $3970:00$ $00$ $2A$ $00$	3 B98:00       00       00       00       00       00       00       00       00       00       00       00       00       17         3 BA8:00       00 </th
	$\begin{array}{cccccccccccccccccccccccccccccccccccc$	3D18:AD       ØØ       DC       29       1Ø       DØ       35       A5       6B         3D2Ø:FC       DØ       31       AD       ØØ       DC       29       ØF       23         3D28:C9       ØA       DØ       Ø8       A9       E2       2Ø       D1       8F         3D30:3E       4C       BF       3D       C9       Ø9       DØ       Ø8       C4         3D38:A9       EA       2Ø       D1       3E       4C       BF       3D       C9       Ø9       DØ       Ø8       C4         3D38:A9       EA       2Ø       D1       3E       4C       BF       3D       C9       Ø9       DØ       M8       C4         3D40:C9       ØB       DØ       Ø8       A9       DE       2Ø       D1       D7         3D48:3E       4C       BF       3D       A9       E6       2Ø       D1       BB         3D50:3E       4C       BF       3D       AD       ØØ       BC       29       19         3D58:10       FØ       3D       AD       ØØ       85       FC       AD       E7         3D68:4C
3850:80       00       AA       B0       00       AA       B0       00       AA       B0       00       84       93       860:00       0A       AC       00       0A       B0       00       AA       B0       00       AA       B0       00       AA       B0       93       860:00       0A       AC       00       02       AB       00       0A       AC       47         3860:00       00       00       2A       B0       00       0A       AC       47         3870:F0       02       A8       FF       02       5C       FF       F5       66         3878:7C       00       07       00 </td <td>3AF8:00       2A       BØ       ØØ       2A       AØ       ØØ       Ø2       E3         3BØ0:00       ØØ       ØØ<td>3DAØ:AD       AD       ØE       DØ       38       C9       EB       90       Ø3       35         3DAØ:AD       ØE       DØ       AZ       Ø5       EE       Ø8       DØ       CF         3DBØ:EE       ØA       DØ       EE       ØC       DØ       EE       ØE       ØD       CF         3DBØ:EE       ØA       DØ       EE       ØC       DØ       EE       ØE       ØD       CF         3DB8:DØ       CA       DØ       FI       EE       FF       Ø7       AD       BA         3DCØ:ØI       DC       29       1Ø       DØ       35       AS       FB       BB         3DCØ:ØI       DC       29       1Ø       DØ       35       AS       FB       BB         3DCØ:ØI       DZ       29       1Ø       DØ       35       AS       FB       BB         3DD8:4C       GC       3E       C9       ØI       DE       29       ØI       3E       82         3DD8:4C       GC       3E       A9       D1       2Ø       B1       3E       66         3DFØ:4C       GC       3E       A9       ØI</td></td>	3AF8:00       2A       BØ       ØØ       2A       AØ       ØØ       Ø2       E3         3BØ0:00       ØØ       ØØ <td>3DAØ:AD       AD       ØE       DØ       38       C9       EB       90       Ø3       35         3DAØ:AD       ØE       DØ       AZ       Ø5       EE       Ø8       DØ       CF         3DBØ:EE       ØA       DØ       EE       ØC       DØ       EE       ØE       ØD       CF         3DBØ:EE       ØA       DØ       EE       ØC       DØ       EE       ØE       ØD       CF         3DB8:DØ       CA       DØ       FI       EE       FF       Ø7       AD       BA         3DCØ:ØI       DC       29       1Ø       DØ       35       AS       FB       BB         3DCØ:ØI       DC       29       1Ø       DØ       35       AS       FB       BB         3DCØ:ØI       DZ       29       1Ø       DØ       35       AS       FB       BB         3DD8:4C       GC       3E       C9       ØI       DE       29       ØI       3E       82         3DD8:4C       GC       3E       A9       D1       2Ø       B1       3E       66         3DFØ:4C       GC       3E       A9       ØI</td>	3DAØ:AD       AD       ØE       DØ       38       C9       EB       90       Ø3       35         3DAØ:AD       ØE       DØ       AZ       Ø5       EE       Ø8       DØ       CF         3DBØ:EE       ØA       DØ       EE       ØC       DØ       EE       ØE       ØD       CF         3DBØ:EE       ØA       DØ       EE       ØC       DØ       EE       ØE       ØD       CF         3DB8:DØ       CA       DØ       FI       EE       FF       Ø7       AD       BA         3DCØ:ØI       DC       29       1Ø       DØ       35       AS       FB       BB         3DCØ:ØI       DC       29       1Ø       DØ       35       AS       FB       BB         3DCØ:ØI       DZ       29       1Ø       DØ       35       AS       FB       BB         3DD8:4C       GC       3E       C9       ØI       DE       29       ØI       3E       82         3DD8:4C       GC       3E       A9       D1       2Ø       B1       3E       66         3DFØ:4C       GC       3E       A9       ØI

1565         1565         12         0         12         12         0         12	3E40:ED 00 D0 C9 14 B0 03 4C 20 3E48:6C 3E AD 00 D0 38 C9 DC 18 3E50:90 03 4C 6C 3E A2 05 EE 9B 3E58:00 D0 EE 02 D0 EE 04 D0 22 3E60:EE 06 D0 CA D0 F1 EE FA C3	40E8:20       20
12:00:6.0       20:00:00 <t< td=""><td>3E70:64 20 BD 3F AD 1E D0 AA 05 3E78:29 12 C9 12 F0 73 8A 29 FB 3E80:48 C9 48 F0 6C 8A 29 18 A3 3E88:C9 18 F0 65 8A 29 42 C9 AB 3E90:42 F0 5E A5 FB A8 A9 C0 27</td><td>4118:97       20</td></t<>	3E70:64 20 BD 3F AD 1E D0 AA 05 3E78:29 12 C9 12 F0 73 8A 29 FB 3E80:48 C9 48 F0 6C 8A 29 18 A3 3E88:C9 18 F0 65 8A 29 42 C9 AB 3E90:42 F0 5E A5 FB A8 A9 C0 27	4118:97       20
1100       12000       1200	3EAØ:A8 A9 D9 2Ø D1 3E 98 85 57 3EA8:FC A2 32 2Ø BD 3F 4C 18 3Ø 3EBØ:3D A2 ØØ 9D F8 Ø7 18 69 CB 3EB8:Ø1 E8 EØ Ø4 DØ F5 A9 Ø1 FE 3ECØ:85 FB AD F8 Ø7 C9 CØ FØ 16	4148:97       20
1409       1409	3EDØ:60 A2 ØØ 9D FC Ø7 18 69 9D 3ED8:01 E8 EØ Ø4 DØ F5 A9 Ø1 1F 3EEØ:85 FC AD FC Ø7 C9 EE FØ 13 3EE8:E7 C9 D9 FØ E3 2Ø 6D 4Ø DØ 3EFØ:60 AD F8 Ø7 C9 CD FØ 7Ø 7Ø	4178:12       20
13730       15       20       13       15       20       12       20	3FØØ:F8 Ø7 C9 CØ DØ 51 AD FC 26 3FØ8:Ø7 C9 D9 FØ 4A 20 47 4Ø 68 3F10:A2 ØA CE ØØ DØ CE Ø2 DØ D2 3F18:CE Ø4 DØ CE Ø6 DØ CA DØ DF 3F2Ø:F1 EE FA Ø7 EE FA Ø7 A9 3E	41A8:20       20
1 m cd i d7       c5       c5       c5       c6       c7       c9       c3       it       c7	3F30:3E 20 13 40 A2 FF 20 BD 4F 3F38:3F A2 FF 20 BD 3F A2 FF 31 3F40:20 BD 3F A9 03 CD 3F 03 91 3F48:F0 03 4C B4 3C A9 E8 CD FC 3F50:3E 03 D0 F6 4C E8 3F AD 6A	41D8:20       20
1 1990       1.01       2.0       <	3F6Ø:07 C9 CØ DØ Ø6 4C 93 3E CØ 3F68:4C 93 3E AD FC 07 C9 D9 Ø6 3F7Ø:DØ F6 AD F8 07 C9 CØ FØ 2C 3F78:EF 2Ø 47 4Ø A2 ØA EE Ø8 07 3F8Ø:DØ EE ØA DØ EE ØC DØ EE A9	4208:20       20
3FC0 1.00       FD       CA       00       FB       60       120	3F90:D1       3E       A9       CØ       20       B1       3E       20       2D         3F98:FF       3F       A2       FF       20       BD       3F       A2       54         3FA0:FF       20       BD       3F       A2       FF       20       BD       3F       A2       54         3FA0:FF       20       BD       3F       A2       FF       20       BD       E5         3FA8:3F       A9       03       CD       3D       03       FØ       03       49         3FB0:4C       B4       3C       A9       E8       CD       3C       03       9E	4238:20       20
3FF0 i.A 0 00 B B B0 45 C 9 00 F0 44       4298:D1 20 D1 20 D1 20 D1 20 D1 20 D1 20 D1 20 20 20 92 20 97 20 12 BA         3FF0 i.E 20 D2 FF C8 D0 F3 1B D5       42A0:12 05 20 92 20 20 20 20 20 7F       4540:12 20 20 20 20 20 20 20 20 20 20 20 20 20	3FCØ:DØ         FD         CA         DØ         F8         6Ø         A2         Ø5         21           3FC8:AØ         ØB         18         2Ø         FØ         FF         AØ         ØØ         28           3FDØ:B9         A3         45         C9         ØØ         FØ         Ø6         2Ø         4A           3FD8:D2         FF         C8         DØ         F3         A9         ØØ         85         B2           3FEØ:C6         A5         C6         FØ         FC         4C         82         3C         6E	4268:20       D1       20       D1       20       D1       EC       4510:12       20       92       20       97       20       12       8X         4270:20       D1       12       05       20       92       20       20       B7       4518:20       20       20       20       52       49       4E       EB         4278:30       30       30       20       20       12       20       20       D2       4520:47       53       49       44       45       20       20       4B       C6         4280:92       96       D1       20       D1       20       D1       20       01       20       30       4528:41       52       41       54       45       20       20       20       60         4288:D1       20       D1       20       D1       20       01       20       00       4530:20       20       92       20       12       05       20       9A
4020:000       8D       3F       03       A2       08       A0       22       B4         4020:100       8D       3F       03       A2       08       A0       22       B1       20       D1       20       D1       12       05       64         4030:12       05       07       FF       AD       3D       03       AE       FI       42D0:220       92       20       12       05       20	3FFØ:AØ         ØØ         B9         BØ         45         C9         ØØ         FØ         44           3FF8:E4         2Ø         D2         FF         C8         DØ         F3         18         D5           4ØØØ:AD         3C         Ø3         69         64         8D         3C         Ø3         32           4ØØ8:AD         3D         Ø3         69         ØØ         8D         3D         Ø3         59           4Ø10:4C         24         4Ø         18         AD         3E         Ø3         69         1F	4298:D1       20       D1       20       D1       20       D1       20       1D       4540:12       20       92       20       97       20       12       BA         42A0:12       05       20       92       20       20       20       20       7E       4548:20       92       20
4058:D4 A9       60	4020:00 8D 3F 03 A2 08 A0 22 B4 4028:18 20 F0 FF AD 3D 03 AE F1 4030:3C 03 20 CD BD A2 0D A0 A3 4038:22 18 20 F0 FF AD 3F 03 1B 4040:AE 3E 03 20 CD BD 60 A9 D9	42DØ:20       92       20       12       9B       42       4C       41       EE       4578:20       20
4080 : D4 A9 07 8D 18 D4 A9 81 78       4328: D1 20 D1 20 D1 20 D1 20 D1 20 AE       (Article on page 74.)         4088: 8D 04 D4 A2 0A 20 BD 3F 21       4330: D1 20 D1 95 12 20 D1 20 B6       (Article on page 74.)         4090: A9 00 0D 00 D4 E8 E0 18 C5       4340: D1 9E CD 96 D1 12 05 20 7B       (Article on page 74.)         4080: D7 80 0F 80 20 D0 A0 00 B9 38       4350: 12 20 20 20 20 20 20 20 20 20 20 20 AB       (Article on page 74.)         4080: DF 40 20 D2 FF C8 D0 F7 1F       4360: B7 B7 B7 B7 B7 B7 B7 B7       (Astor and an article on page 74.)         4088: B9 DF 41 20 D2 FF C8 D0 F7 1F       4366: B7 B7 B7 B7 B7 B7 B7 B7 B7       (Astor and an article on page 74.)         4000: C8 D0 F7 B9 DF 42 20 D2 FF C8 E0       4366: B7	4058:D4 A9 00 8D 07 D4 A9 81 E6 4060:8D 0B D4 A2 0A 20 BD 3F BA 4068:A9 80 8D 0B D4 A9 E1 8D DE 4070:00 D4 A9 1E 8D 01 D4 A9 01	4300:DF       12       20       DF       92       96       D1       20       AF         4300:DF       12       20       DF       92       96       D1       20       AF         4308:12       05       20       92       20       12       98       53       D9         4310:43       4F       52       45       92       20       12       95       E8         4318:20       20       92       20       92       20       12       05       E8         4318:20       20       92       20       92       06       D1       3A         4320:12       95       20       92       96       20       D1       20       3B
4088:A9       90	4088:8D 04 D4 A2 0A 20 BD 3F 21 4090:A9 80 8D 04 D4 60 A2 00 65	$\begin{array}{c} 4328: D1 20 D1 20 D1 20 D1 20 D1 20 AE \\ 4330: D1 20 D1 20 D1 20 D1 20 D1 20 B6 \\ 4338: D1 20 D1 95 12 20 92 96 10 \\ \end{array}  (Article on page 74.)$
40C0:D0 F7 B9 DF 43 20 D2 FF 25       4378:92 9E CD 96 D1 9E CD 12 C9       20)"         40D0:C8 D0 F7 B9 DF 44 F0 06 7C       4378:92 9E CD 96 D1 9E CD 12 C9       20)"         40D8:20 D2 FF C8 D0 F5 60 93 5D       4380:05 20 92 20 20 30 30 30 38       SF 40 S2\$="10 X=1:F\$="+CHR\$(34)	40A0:D0       F8       60       A9       00       8D       21       D0       B7         40A8:A9       0F       8D       20       D0       A0       00       B9       38         40B0:DF       40       20       D2       FF       C8       D0       F7       1F         40B8:B9       DF       41       20       D2       FF       C8       D0       31         40C0:F7       B9       DF       42       20       D2       FF       C8       E0	4348:92       20
	40D0:C8 D0 F7 B9 DF 44 F0 06 7C 40D8:20 D2 FF C8 D0 F5 60 93 5D	4378:92       9E       CD       95       CD       12       C9       20)"         4380:05       20       92       20       20       30       30       38       SF       40       S2\$="10       X=1:F\$="+CHR\$(34)

	-	
PR	5Ø	S2\$=S2\$+"{CLR}[22 DOWN]S ELECT{HOME}"
MF	6Ø	S3\$="20 FORN=1TO20:E\$(N)
		="+CHR\$(34)+",8"+CHR\$(34
Sec. 1		)
EJ	7Ø	S3\$=S3\$+":NEXT:OPEN2,8,2 ,"+CHR\$(34)
GC	8Ø	S3\$=S3\$+"Ø:.M,S,R"+CHR\$(
	77	34) + ": MS = "+CHRS(34) + ", 8,
		1"+CHR\$(34)+":Q\$=CHR\$(34
JR	9Ø	)" S4\$="30 FORN=1TO20:INPUT
UN		#2,P\$(N),L\$(N),J\$(N),S\$(
		N), $R$ \$( $N$ ): IFJ\$( $N$ )="+CHR\$(
~	100	34) S4\$=S4\$+"1"+CHR\$(34)+"T
XA	100	HENE\$(N)=M\$"
MJ	110	
		NTF\$:FORN=1TO20:PRINTN;
HG	120	TAB(4) S5\$=S5\$+";P\$(N):NEXT:IN
no	120	PUT"+CHR\$(34)+"
		<pre>{7 RIGHT}{DOWN}"+CHR\$(3</pre>
EP	120	4)+";K" S6\$="50 PRINT"+CHR\$(34)
EP	130	+"{CLR}{3 DOWN}LOAD"+CH
		R\$(34)+";Q\$;P\$(K);Q\$;E\$
-		(K):IFS\$(K)>"
RP	140	S6\$=S6\$+CHR\$(34)+"Ø"+CH R\$(34)+"THENPRINT"+CHR\$
		(34)+"[4 DOWN]SYS"+CHR\$
		(34)
MD FD	15Ø 16Ø	
FD	100	34)+"Y"+CHR\$(34)+"THENP
		RINT"+CHR\$(34)+"
	170	[4 DOWN]RUN"
KJ	170	S7\$=S7\$+CHR\$(34)+":X=X+ 1:IFS\$(K)>"+CHR\$(34)+"Ø
		"+CHR\$(34)+"THENPRINT"
RD	180	
хв	190	{2 UP}RUN"+CHR\$(34) S8\$="70 FORZ=0TOX:B=631
A.D	1.50	+Z:POKEB, 13:POKE198, Z:N
		EXT:PRINT"+CHR\$(34)+"
EP	200	{HOME}" \$8\$=\$8\$+CHR\$(34)
QF	210	
		[3 DOWN] [14 SPACES]MENU
VP	220	SYSTEM" PRINT" [5 DOWN ]
Kr	220	[8 SPACES][RVS] F1
		{OFF} CREATE MENU FIL
		E"
PG	230	PRINT" [DOWN] [8 SPACES] [RVS] F2 [OFF]LOAD M
		ENU FILE"
PG	240	PRINT" [DOWN] [8 SPACES]
		<pre>{RVS} F3 {OFF}EDIT M ENU FILE"</pre>
CG	250	
		[RVS] F4 [OFF]SAVE M
		ENU FILE"
BR	260	PRINT" [DOWN] [8 SPACES] [RVS] F5 [OFF]WRITE
		[SPACE]MENU DRIVER"
AJ	270	GETK\$: IFK\$=CHR\$(133)THE
GH	280	NGOSUB560:GOTO390 IFK\$=CHR\$(137)THEN330
AR	290	
QQ	300	IFK\$=CHR\$(138)THEN360
JF	310	
AJ MJ	320	
		M,S,R"
CP	340	
		),L\$(N),E\$(N),S\$(N),R\$( N):NEXT
QF	350	CLOSE2:GOTO39Ø
PP		GOSUB570:OPEN2,8,2,"@0:
ХР	37Ø	.M,S,W" FORN=1TO20:PRINT#2,P\$(N
AP	370	)C\$L\$(N)C\$E\$(N)C\$S\$(N)C
	~	UTEN's Consume Outshare 1998

		\$R\$(N)C\$:NEXT
BC	Concernance.	CLOSE2:GOTO210
XJ	390	PRINT"{CLR} [RVS}EDIT OP TION{DOWN}":FORN=1T09:P
		RINTN; LEFT\$ (P\$ (N), 16):N
		EXT
SQ	400	PRINT "10 ";LEFT\$(P\$(10)
		,16);"{10 UP}":FORN=11T O20:PRINTTAB(19)N;
PC	410	PRINTLEFT\$(P\$(N),16):NE
		XT:PRINT" [DOWN] [RVS]E [OFF] TO EDIT OR [RVS]R
		{OFF} TO EDIT OR [RVS]R ETURN{OFF} FOR MENU"
СК	420	GETKS: IFKS=""THEN420
SF	43Ø	IFK\$=CHR\$(13)THEN210
BK	44Ø 45Ø	IFK\$<>"E"THEN42Ø PRINT"{HOME} [13 DOWN]
DP	450	[39 SPACES][UP]"
MR	460	INPUT "WHICH DIGIT TO ED
		IT";N\$:N=VAL(N\$):IFN<10
EF	470	RN>20THEN450 INPUT" {DOWN }ENTER PROGR
		AM NAME"; P\$(N): P\$(N)=LE
-	100	FT\$(P\$(N),35) INPUT"{DOWN}ENTER BOOT
30	48Ø	[SPACE]NAME";L\$(N):L\$(N
		)=LEFT\$(L\$(N),16)
BD	49Ø	INPUT" [DOWN ]ENTER [RVS]
		1 {OFF} FOR 8,1 OR {RVS} Ø {OFF} FOR ,8";E
		S(N)
МΧ	500	INPUT" [DOWN ]ENTER SYS#
711	510	<pre>{SPACE }OR RETURN"; S\$(N) IF S\$(N)=CHR\$(13)ORS\$(N</pre>
Ju	510	)=""THENS\$(N)=" ":GOTO5
		30
SA	520	IFS\$(N)=""THENS\$(N)=" "
MC	530	INPUT" {DOWN }RUN COMMAND NEEDED"; R\$(N):R\$(N)=LE
		FTS((R\$(N)),1)
SG	54Ø	IFR\$(N) <> "N "ANDR\$(N) <>" Y"THENPRINT" [3 UP]":GOT
		0530
KK	55Ø	GOTO 39Ø
AA	56Ø	FORN=1TO20:P\$(N)="":L\$ (N)="":E\$(N)="":S\$(N)
		=" ":R\$(N)=" ":NEXT:RET
	-	URN
SM	57Ø	PRINT"{CLR} [8 DOWN} {6 RIGHT} [RVS]"; M\$
MF	58Ø	GETK\$ : IFK\$=""THEN580
AP	59Ø	RETURN
EK	600	PRINT"{CLR} (3 DOWN NEW {2 DOWN}"
RR	610	
		S3\$:PRINTS4\$:PRINTS5\$:P
		RINTS6\$:PRINTS7\$:PRINTS 8\$
CC	620	PRINT "SAVE"+CHR\$(34)+"@
		Ø:MENU"+CHR\$(34)+",8:SY
ME	630	S64738{HOME}" FORZ=ØTO10:POKE631+Z,13
	000	:POKE198,Z+1:NEXT:END
1		at the ball of the second solo
N	lat	h Attack
(1.	ticle	01 1999 56)
(Л)		on page 56.)
EP		FOR I=54272TO54296 POKEI
AH		Ø:NEXT POKE51,127:POKE52,62:POK
		55,127:POKE56,62:CLR:GO
		r04Ø
RB		PRINT" {HOME } "; :FORC=1TO2 L:PRINTC\$:NEXT:PRINT"
	18	HOME   ": RETURN
AP	40 0	C\$="{39 SPACES}":PRINTCH
ER		R\$(142); CHR\$(8) PRINT"{CLR}{21 DOWN}
		BLU] "; :POKE53280,0:POKE
	1	53281,Ø:V=53248:POKE5428
		1,75

QE	60	POKE54296,15:F=54273:AD=
		F+4:SR=F+5:W=F+3:F2=F+7:
		W2=W+7:POKEW+8,0:POKEW+9 ,240
MM	70	D\$=" [HOME] [24 DOWN] ": TB\$
		=D\$+"[20 RIGHT]"
BB		PRINT" [3 SPACES] [P] [0] [2 SPACES] [1] [0]
		[2 SPACES][0] [1]
		2 SPACES ] 8038P3803813
		EINEONEPNEENENEN EONEENENEENEENEENEENEENEENEENEENEENEENEE
		[2 SPACES] [2]
FM	90	PRINT" [RVS] [RIGHT] [T]
		2 SPACES   EU3 EV3 EU3 EV3
		EU3 ET3 EU3ET3(4 SPACES) ET3(4 SPACES)EU3EY3ET3
		[3 SPACES] [U] [3 SPACES]
		EY3EU3 "
мн	100	PRINT" [RVS] [RIGHT] [38 SPACES]": BC=PEEK(V+
		31)
MM	110	PRINT" [HOME] [2 DOWN]
		<pre>{RIGHT}{PUR}TYPE: {RVS} +{OFF} (ADDITION)"</pre>
XD	120	PRINT" [2 DOWN] [7 RIGHT]
		[RVS]-[OFF] (SUBTRACTIO
DR	130	N)" PRINT"{2 DOWN}{7 RIGHT}
		{RVS}X{OFF} (MULTIPLICA
~	1.40	TION)"
QK	140	GETT\$:IFT\$<>"+"ANDT\$<>" -"ANDT\$<>"X"THEN140
GM	150	
		56334, PEEK(56334) AND254
EK	160	:POKE1,PEEK(1)AND251 CS=53632:FORX=ØTO9:FORY
DA	100	=ØTO7:N(X,Y)=PEEK(CS):C
~	1.7.7	S=CS+1:NEXTY,X
QH	170	SN=-5344Ø*(T\$="X")-5359 2*(T\$="+")-536Ø8*(T\$="-
		") to be to shirt chinese
HF	180	
CA	190	<pre>SN):SN=SN+1:NEXT POKE1,PEEK(1)OR4:POKE56</pre>
CA	190	334, PEEK(56334) OR1
SR	200	PRINT" [2 DOWN ] [2 RIGHT]
		[YEL]LEVEL: [3 SPACES]
		<pre>{RVS}1{6 RIGHT}2 {6 RIGHT}3"</pre>
DX	210	PRINT "{2 DOWN}(LIMITS)
		[3 SPACES]9[5 SPACES]99 [5 SPACES]99"
JF	220	
		14 SPACES   "TS" 9
FA	230	<pre>[4 SPACES]"T\$"99" PRINT"[9 SPACES][3 T]</pre>
rA	230	14 SPACES 183 T
manne		[4 SPACES][3 T]"
CM	240	
KD	250	2"ANDL\$<>"3"THEN24Ø L=VAL(L\$):L1=-9*(L=1)-9
- 10		9*(L=2)-99*(L=3):L2=-9*
DW	200	(L=1)-9*(L=2)-99*(L=3)
RM	260	GOSUB30:POKEV,100:POKEV +2,175:POKEV+4,250:POKE
		V+1,0:POKEV+3,0:POKEV+5
		,Ø
SP	27Ø	FORX=16000TO16191:READD
		:POKEX,D:NEXT:POKEV+39, 5:POKEV+40,3:POKEV+41,8
MR	280	DATAØ,Ø,Ø,Ø,Ø,Ø,Ø,Ø
GQ	29Ø	DATA0,0,0,0,0,0,0,0
EQ	300	DATA0,0,0,16,0,0,74,0
BF	31Ø	DATA2,82,64,2,74,64,2,8 2
RE	32Ø	DATA64,17,36,136,9,36,1
DC	220	44,41
DS	330	DATA36,148,36,145,36,18 ,137,72
FC	34Ø	DATA73,82,146,36,137,36
		,18,82

I

JG	35Ø	DATA72,170,137,85,0,84,
KS	360	Ø,Ø DATAØ,170,0,5,85,64,21,
-	270	85
QR	37Ø	DATA80,42,170,168,85,85 ,84,85
HE	38Ø	DATA85,84,85,85,84,42,1 70,168
PB	39Ø	DATA21,85,80,5,85,64,0,
DO	400	170
FG BF	400	DATA0,0,0,0,0,0,0,0 DATA0,0,0,0,0,0,0,0
RF	420	DATA0,0,0,0,0,0,0,0
KE	430	DATA0,0,0,0,0,0,0,0
EQ	440	DATA96,0,1,96,64,2,16,3
RP	450	5 DATA4,15,144,24,10,126,
SP	460	48,4 DATA173,96,4,30,18,70,3
		5,192
PR	47Ø	DATA53,65,72,36,129,40, 20,129
HF	48Ø	DATA72,28,129,192,36,2, 66,124
JF	490	DATA102,98,162,120,80,5
DK	500	3,144,152 DATA1,73,48,2,6,80,4,2
EA	510	DATA200,8,1,4,144,0,0,0
JJ	52Ø	FORX=16192T016384:POKEX
ME	530	,0:NEXT POKE2040,253:POKE2041,2
		54:POKE2042,255
GB	540	FORSN=ØTO2:GOSUB1080:NE
		XT:POKEV+21,7:POKEV+31,
0.77	55Ø	Ø:GOSUB3Ø:POKE198,Ø Y(Ø)=Ø:Y(1)=3Ø:Y(2)=1Ø:
QF	550	PRINTDS "ANSWERS: [P]"; TA
		B(19); "BOMBS YOU MISSED
		: Ø";
RX	560	FORX=ØTO2:Y(X)=Y(X)+1:N EXT
BS	57Ø	POKEV+1,Y(Ø):POKEV+3,Y(
		1):POKEV+5,Y(2):BC=PEEK
-		(V+31)
PC	580	POKEW2,17:POKEF2,Y(Ø):P OKEF2,Y(1):POKEF2,Y(2):
		POKEW2,Ø
SC	590	FORD=ØTO(L-1)*100:NEXT
AM	600	GETN\$: IF (N\$=>"Ø"ANDN\$<= "9")ORN\$="-"ORN\$=CHR\$(2
		Ø)ORN\$=CHR\$(13)THEN7ØØ
AS	610	BC=PEEK(V+31)AND7:IFBC=
		ØTHEN56Ø
CC	620	IF (BCAND1)=1THENSN=Ø:GO SUB66Ø
AG	63Ø	
-		SUB660
10	64Ø	IF (BCAND4)=4THENSN=2:GO SUB66Ø
	650	GOTO56Ø
EX	660	
		1:POKE2040+SN,250:POKEW ,0:POKEAD,12:POKEF,1
RB	67Ø	
		EXT: POKEW, Ø: POKEW, 129:P
		OKE2040+SN,251:FORD=1TO
DD	680	100 NEXT:GOSUB1080:PRINTTB\$
PB	000	;TAB(36)BH;:Y(SN)=30:IF
		BH>2THEN89Ø
EJ	69Ø	POKE2040+SN,253+SN:RETU RN
MD	700	IFN\$=CHR\$ (20) ANDTB>ØTHE
		NTB=TB-1:PRINT"
		<pre>{2 LEFT } &amp; P 3 { LEFT } "; : AN\$ =LEFT\$ (AN\$, LEN (AN\$) -1)</pre>
XD	710	IFN\$=CHR\$(20)THEN610
JG	720	IFN\$<>"-"THEN75Ø
XQ	73Ø	IFTB=ØTHENTB=1:AN\$="-":
		PRINTLEFTS(TBS,33)"-EP]
ED	740	{LEFT}"; GOTO61Ø
JD		
00		

DG	760	<pre>IFTB &lt; 4THENPRINTLEFT\$ (TB \$,33+TB);N\$; " EP] {LEFT }" ;:TB=TB+1:ANS=AN\$+N\$</pre>	HI KI
JF	77Ø	GOTO61Ø	
KD	78Ø	AN=VAL(AN\$):PRINTD\$;" {8 RIGHT}[9][6 SPACES]"	J
XP	79Ø	; :AN\$="":TB=Ø CF=Ø:FORXX=ØTO2:IFA(XX)	BI
		=ANANDY(XX)<221THENGOSU B86Ø	Q
AA	800	NEXT: IFTC>=20THEN1000	-
PJ		IFCF>ØTHEN85Ø	
QB	82Ø	WT=WT+1:FORX=0TO2:Y(X)= Y(X)+(3-L)*10:IFY(X)>20	B
RM	830	ØTHENY(X)=200 NEXT:L=L-1:POKEW,0:POKE AD,0:POKESR,240	A
AP		POKEW, 17:FORD=255TO100S TEP-2:POKEF, D:NEXT:POKE	
-2-3		W,Ø:POKESR,Ø	XI
FJ BH	85Ø 86Ø	GOTO610 TC=TC+1:AT=AT+1:POKE204	A
БП	000	Ø+XX,252:SN=XX:POKEW,Ø: POKEAD,144:POKEF,250	
EG	87Ø	POKEW, 129:FORD=1TO100:N	F
		EXT: POKE2040+XX, 253+XX:	x
AR	880	GOSUB1Ø80:Y(XX)=30:CF=1 BC=PEEK(V+31):RETURN	
HD		POKEV+1,0:POKEV+3,0:POK EV+5,0	K X
DB	900	PRINT "[CLR] [3 DOWN]	
		<pre>{5 RIGHT ] { RED } MATH PROB LEMS INVADE THE CITY":G</pre>	x
		ОТО93Ø	S
MH	910	PRINT" [CLR] [3 DOWN]	
		[5 RIGHT] [RED] YOU'VE BE ATEN THE MATH PROBLEMS"	(
RK	92Ø	PRINT"{2 DOWN}{3 RIGHT} {9 RIGHT}AT THEIR OWN	S
		{SPACE ]GAME"	S
CA	93Ø		7
		<pre>&amp;6]GAME RESULTS: ": PRINT "{DOWN}{4 RIGHT}{GRN}RI</pre>	Ø
		GHT ANSWERS: "AT	Ø
MH	940	PRINT" [DOWN] [6 RIGHT] [PUR] WRONG ANSWERS: "WT	08
XQ	95Ø	PRINT" (DOWN) [8 RIGHT]	Ø
-		E1BOMBS REACHING THE C	Ø
CD	960	ITY: "BH PRINT" [3 DOWN] [7]	Ø8
GP	900	{3 RIGHT }DO YOU WANT AN	Ø
		OTHER CHANCE? (Y/N)?" GETC\$:IFC\$<>"Y"ANDC\$<>"	Ø
нх	97Ø	GETC\$:IFC\$<>"Y"ANDC\$<>" N"THEN97Ø	01
MG		IFC\$="Y"THENRUN	Ø
RP		PRINT " {CLR } [7] "; :POKE53	Ø
		280,14:POKE53281,6:POKE	08
BS		V+21,0:END FORX=ØTO2:Y(X)=0:POKEV	Ø
		+1+2*X,0:NEXT:IFL1+L2>	Ø
100		1000THEN910	Ø8 Ø8
нк	1010	PRINT" [HOME] [ 3 DOWN ]	Ø
		<pre>{6 RIGHT   PUR   "TC "CORR ECT ANSWERS": TC=Ø</pre>	Ø
MM	1020		01
		[3 RIGHT YOU MAY GO ON	Ø
GX	1030	PRINT" [DOWN ] [4 RIGHT]	Ø
		{17 SPACES ]TO THE NEXT	01
-	1010	LEVEL"	Ø
RD	1040	L1 \$=STR\$(L1):L2 \$=STR\$( L2):IFL2 <l1thenl2 \$="L2" \$<="" td=""><td>Ø</td></l1thenl2>	Ø
		+"9":GOTO1060	01
	1050	L1 \$=L1 \$+"9"	Ø
QR	1060	L1=VAL(L1\$):L2=VAL(L2\$	Ø
		):PRINT"[2 DOWN] [4 RIGHT][YEL]YOUR NEW	Ø
		LIMITS ARE: "L1"AND"L	Ø
-		2	Ø
	1070		Ø
CM	1000	$U\$ = STR\$ (INT (RND(\emptyset) *L1))$ : B\\$ = STR\$ (INT (RND(\emptyset) *L	Ø
		2)):B\$=RIGHTS(B\$,2)	Ø

2)):B\$=RIGHT\$(B\$,2)

HP	1090	IFT\$="X"THENA(SN)=VAL(
		U\$)*VAL(B\$)
KK	1100	IFT\$="+"THENA(SN)=VAL(
		U\$)+VAL(B\$)
JD	1110	IFT\$="-"THENA(SN)=VAL(
		U\$)-VAL(B\$)
BE	1120	B = T + B : U = RIGHT (U ,
		3):SY=SN*2+1+V:IFLEN(U
		\$)=2THENU\$=" "+U\$
QK	1130	SS=(SN+253)*64:POKEW2,
		Ø:POKEW2,65:FORY=ØTO2:
		C1\$=MID\$(U\$,Y+1,1)
BA	1140	
		,N(VAL(C1\$),X):IFC1\$=C
		HR\$(32)THENPOKESS+X*3+
		Y,Ø
AA	1150	
		:POKEF2,100-10*X:NEXTX ,Y
XM	1160	FORY=ØTO2:C1\$=MID\$(B\$,
		Y+1,1):FORX=8T015
AH	1170	POKESS+X*3+Y,N(VAL(C1\$
		),X-8):POKEF2,10*X:POK
		ESY, ABS(PEEK(SY)-3)
FD	1180	IFC1\$=" "THENPOKESS+X*
		3+Y,Ø
XJ	1190	IFC1\$=T\$THENPOKESS+X*3
		+Y,N(10,X-8)
KP		
XE	1210	
		9,255:POKESS+50,255
XB	1220	
		X,Ø:NEXT:RETURN
Se	une	ential File
L	onv	erter For
31	bee	dScript

See instructions in article on page 76 before typing in.

Ø8Ø1:25 Ø8 64 ØØ 53 4E B2 32 9D Ø8Ø9:37 31 36 3A 53 4C B2 32 CE Ø811:37 33 36 3A 44 4E B2 32 E6 Ø819:37 33 39 3A 44 4C B2 32 47 Ø821:37 35 39 ØØ 48 Ø8 6E ØØ 80 Ø829:99 22 93 11 11 Ø5 22 A6 99 Ø831:31 32 29 22 43 4F 44 45 D2 Ø839:2Ø 43 4F 4E 56 45 52 53 B8 Ø841:49 4F 4E 11 11 22 ØØ 7E 34 Ø849:Ø8 78 ØØ 99 22 5Ø 4C 45 45 Ø851:41 53 45 20 49 4E 50 55 FA Ø859:54 2Ø 53 4F 55 52 43 45 BA Ø861:2Ø 5Ø 52 4F 47 52 41 4D 28 Ø869:27 53 2Ø 44 49 53 4B 2Ø 78 Ø871:4E 41 4D 45 3A 22 3A 85 4B Ø879:20 53 4E 24 ØØ B1 Ø8 82 D3 Ø881:00 8B 20 C3 28 53 4E 24 Ø4 Ø889:29 B1 31 36 20 A7 20 99 9D Ø891:22 54 48 41 54 20 4E 41 E5 Ø899:4D 45 2Ø 49 53 2Ø 54 4F 4D Ø8A1:4F 2Ø 4C 4F 4E 47 2E 2E F9 Ø8A9:2E 22 3A 89 31 32 30 00 EB Ø8B1:C4 Ø8 8C ØØ 53 4E 24 B2 86 Ø889:53 4E 24 AA 22 2C 53 2C CA Ø8C1:52 22 ØØ F2 Ø8 96 ØØ 81 CE Ø8C9:20 49 B2 30 20 A4 20 C3 2D Ø8D1:28 53 4E 24 29 AB 31 3A 6B Ø8D9:97 20 53 4E AA 49 2C C6 A6 Ø8E1:28 CA 28 53 4E 24 2C 49 97 Ø8E9:AA 31 2C 31 29 29 3A 82 19 Ø8F1:00 28 09 A0 00 99 22 11 F2 Ø8F9:50 4C 45 41 53 45 20 49 3B Ø9Ø1:4E 5Ø 55 54 2Ø 44 45 53 2E Ø9Ø9:54 49 4E 41 54 49 4F 4E 2A Ø911:20 50 52 4F 47 52 41 4D D9 Ø919:27 53 20 4E 41 4D 45 22 68 Ø921:3A 85 20 44 4E 24 00 5B 58 Ø929:09 AA ØØ 8B 20 C3 28 44 C7 Ø931:4E 24 29 B1 31 36 20 A7 FD Ø939:20 99 22 54 48 41 54 20 5B Ø941:4E 41 4D 45 20 49 53 20 B5 Ø949:54 4F 4F 20 4C 4F 4E 47 C8

Ø951:2E	2E	2E	22	3A	89	31	36	7E
Ø959:3Ø	ØØ	6E	Ø9	B4	ØØ	44	4E	5E
0961:24	B2	44	4E	24	AA	22	2C	DB
0969:50	2C	57	22	ØØ	9C	Ø9	BE	FE
0971:00	81	20	49	B2	30	20	A4	B7
0979:20	C3	28	44	4E	24	29	AB	D6
Ø981:31	3A	97	2Ø	44	4E	AA	49	A9
Ø989:2C	C6	28	CA	28	44	4E	24	28
Ø991:2C	49	AA	31	2C	31	29	29	16
Ø999:3A	82	ØØ	C3	Ø9	C8	ØØ	97	A8
Ø9A1:20	53	4C	2C	C3	28	53	4E	98
Ø9A9:24	29	AA	32	3A	97	2Ø	44	45
Ø9B1:4C	2C	C3	28	44	4E	24	29	BC
Ø9B9:AA	32	3A	9E	2Ø	32	35	3Ø	43
Ø9C1:31	ØØ	ØØ	ØØ	A2	Ø8	A9	ØF	Ø4
Ø9C9:A8	20	BA	FF	A9	Ø2	A2	C8	F2
Ø9D1:AØ	ØA	20	BD	FF	20	CØ	FF	98
Ø9D9:A9	ØF	2Ø	C3	FF	AD	ВØ	ØA	E6
Ø9E1':A2	9A	AØ	ØA	2Ø	BD	FF	A9	42
Ø9E9:02	A2	Ø8	A8	2Ø	BA	FF	20	3D
Ø9F1:CØ	FF	AD	C7	ØA	A2	B1	AØ	75
Ø9F9:ØA	2Ø	BD	FF	A9	Ø3	A2	Ø8	77
ØAØ1:A8	2Ø	BA	FF	2Ø	CØ	FF	A9	76
ØAØ9:00	85	90	A2	Ø3	2Ø	C9	FF	E6
ØA11:A9	Øl	20	D2	FF	A9	Ø8	20	42
ØA19:D2	FF	20	CC	FF	A2	Ø2	20	16
ØA21:C6	FF	20	CF	FF	85	FB	A4	4C
ØA29:9Ø	84	FC	20	CC	FF	A5	FB	F5
ØA31:C9	ØD	DØ	04	A9	1F	DØ	3E	71
ØA39:C9	20	BØ	04	A9	3F	DØ	36	B2
ØA41:C9	40	90	32	C9	60		06	B6
ØA49:38	E9	40	4C	77	ØA	C9	80	B8
ØA51:BØ	06	38	E9	20	4C	77	ØA	10
ØA59:C9	AØ	BØ	Ø5	A9 Ø6	3F 38	4C E9	77 40	3B 35
ØA61:ØA ØA69:4C	C9	CØ	BØ	06 FF	38 DØ	Ø4	40 A9	54
	77	ØA	C9 38	E9	80	85	FB	25
ØA71:5E ØA79:A2	DØ Ø3	Ø3 2Ø	38 C9	E9 FF	80 A5	FB	20	EE
		20	CC	FF	A5 A4	FB	CØ	1D
ØA81:D2 ØA89:ØØ	FF FØ	92	A9	Ø2	20	C3	FF	DE
ØA89:00 ØA91:A9	F0 Ø3	20	C3	FF	20	CC	FF	95
ØA91:A9 ØA99:60	30	20 3A	20	20	53	42	2E	34
ØA99:60 ØAA1:44	49	53	4B	20	53	42	50	54 6E
ØAA9:4F	52	54	4D 2C	53	2C	52	14	4B
ØAB1:30	3A	20	20	53	53	20	44	DE
ØAB1:30	53	4B	20	52	45	50	44 4F	4A
ØAC1:52	54	2C	50	2C	57	14	49	CE
ØAC1:52 ØAC9:30		00	00	00	00	00		F5
0409130	00	00	00	00	00	00	00	23
100				-				-

# Mastering Sound & Music On The 128

(Article on page 78.)

#### Program 1: The Magic Flute

- MR 10 VOL 8:TEMPO 13:PLAY"X0U9 ":A\$="V105IGIFQEV204QGV3 QCQCV2QGV105QEQRQE"
- FR 20 B\$="V105QFV204QGV303QBQB V204QGV105QFQRIFIE"
- AA 30 C\$="V105QDV204QGV303QBQB V204QGV105QDQRQD"
- HH 4Ø D\$="V105HEV204QGV3QCQCV2 QGV1QR05IGIF":E\$="V105HE V204HGV3HCHCV2HGV105QEQE
- JJ 50 F\$="V105.QFV204WAV3WFV10 5IGQAQF":G\$="V105QEV204H GV105QEQDV204HGV105QD"
- HF 60 H\$="V105HCV204QCQEQCV1QR
- QR 70 FOR T=0 TO 9:PRINT USING "{CLR}{7 DOWN}{TAB} {LEFT}THIS IS ENVELOPE N UMBER #";T
- HQ 80 READ EN\$(T):PRINT USING" {7 DOWN}{TAB}{5 SPACES}# ###############;EN\$(T);:T \$=STR\$(T)
- JK 90 PLAY"VIT":PLAY T\$:PLAY"V 2T":PLAY T\$:PLAY"V3T":PL AY T\$
- GK 100 PLAY AS: PLAY BS: PLAY CS :PLAY D\$:PLAY E\$:PLAY F \$:PLAY G\$:PLAY H\$:NEXT: END BK 110 DATA "[3 SPACES]PIANO", ACCORDION", [2 SPACES ] CALLIOPE", " [4 SPACES]DRUM", "
  [3 SPACES]FLUTE", [3 SPACES ]GUITAR", "HARP SICHORD", "[3 SPACES]ORG AN", "{2 SPACES}TRUMPET' ," XYLOPHONE" Program 2: American Patrol JD 10 PRINT" [CLR] [5 DOWN] [TAB] [4 SPACES]AMERICAN PATRO L":PRINT"[5 DOWN][2 TAB] [3 SPACES]BY":PRINT" [5 DOWN] [TAB] [5 SPACES]F W. MEACHAM' AJ 20 TEMPO 20:VOL 8:PLAY"X0U9 ": PU\$="V104 IASB055#C" RE 30 PLAY "VIT2V2T2V3T2":REM \* XJ 4Ø A\$="V105.IDV303QD04S#FV2 SAV105.IDV2SR04SAV3S#FSR KX 50 B\$="V303QAV105IDI#CIDV20 4QAV3Q#FV1051E" DJ 60 C\$="V105.I#FV303QD04S#FV 2SAV105.I#FV2SR04SAV3S#F SR" GA 70 DS="V303QAV105I#FIFI#FV3 04Q#FV2QAV105IG' HC 80 ES="V105.IAV3030D04S#FV2 SAV105.IAV2SR04SAV3S#FSR QH 90 F\$="V303QAV105IAI#GIAV30 4Q#FV2QAV106ID" CM 100 G\$="V105HAV303QDQ#FV204 SASRSASR":H\$="V2QRV3O3Q GQ#FV2040AV105.I#F" KG 110 I\$="V303QAV105.IGV304Q# CV2QGV105IGI#F":JS="V10 5.IEV303QE04Q#CV2QGV105 .IG" DP 120 K\$="V303QDV105.I#FV304Q #FV2QAV105I#FIE":L\$="V1 05.IDV303QA04Q#FV2QAV10 5.I#F" XD 130 M\$="V304IEV105.IEV304I# FIEV2Q#GV1.IBV3ID":N\$=" V304Q#CV105.I#CV303QBV2 04Q#GV105.ID" DD 14Ø O\$="V3O3IAV105HEV3O3IBI AV204QGV303IG": P\$="V303 Q#FQEV204QGV104 IASB05S# C QQ 150 W\$="V105HAV303.IDSR030D V204QA":X\$="V303QEQ#FV2 04QAV105.I#F" QH 160 Y\$="V303QGV105.IBSR.IAV 304SDV2SBSRSBV3SDSR": Z\$ ="V303QDV105.IGV304QGV2 QBV105.I#F" SK 17Ø AA\$="V303QEV105.IESR.ID V304S#GV2SBSRSBV3S#GSR" :AB\$="V303Q#GV105.I#CSR .IDV304QEV2QB" RM 18Ø AC\$="V303QAV105QEI#FV30 4Q#CV2QEV105IG":AD\$="V1 05.I#FV302QA04Q#CV2QGV1 05.IE" PX 190 AE\$="V303QDV105.IDV304Q DV2Q#FV1IAIB":AF\$="V105 I#CV303QAV105IDIEV304QD V2Q#FV105I#F" JJ 200 AG\$="V105.IGV303QA04S#C V2SEV105.IGV2SR04SEV3S# CSR"
- BB 21Ø AH\$="V303QEV105.IGV304Q

			I SUBSERIU OF TOU
	AR	220	<pre>#CV2QEV105.IG" AI\$="V303QAV105IGI#FHGV</pre>
	AK	220	304S#CV2SESRSEV3S#CSR":
			AJ\$="V3O3QEO4Q#CV2QAV10
	VM	230	5Q#G" AK\$="V105.IAV303QD04SDV
	AM	230	25#FV105.IAV2SR045#FV3S
			DSR"
	DA	24Ø	
			304QDV2QAV105IG":AM\$="V 105HAV303QD04SDV2S#FSRS
			#FV3SDSR": AN\$="V3O3Q#FO
			4QDV2QAV105Q#F"
	KR	250	AV\$="V3O3Q#FO4QDV2QAV10 5QA":AW\$="V105.IBV3O3QG
			04 SDV2 SGV105.1BV2 SR04 SG
			V3SDSR"
	SR	26Ø	AX\$="V302QBV106.QDV304Q
	PE	270	DV2QGV105IB" AY\$="V105.IAV303QD04SDV
	PL	210	2S#FV105.IAV2SR04S#FV3S
			DSR":AZ\$="V303QAV105IAI
	-		G.I#FV304QDV2QA"
	BK	280	BA\$="V3O3Q#FV1O5.IGV3O4 SEV2S#AV105.IGV2SRO4S#A
			V3SESR"
	JB	29Ø	BB\$="V303Q#CV105.I#CV30
			4Q#FV2Q#AV105.IG":BC\$="
			V302QBV105.I#FV304SDV2S BV105.I#FV2SR04SBV3SDSR
	HR	300	BD\$="V3O3Q#FV1O5I#FIE.I
5			DV304Q#FV2QBV1SR":BH\$=" V303Q#FV105IAIG.I#FV304
			QDV2QA"
	MF	31Ø	BI\$="V303QAV105.IGV304S
			#CV2SEV105.IGV2SR04SEV3
	AC	320	S#CSR" BJ\$="V303QEV105.I#CV304
	AC	520	Q#CV2QAV105.IE": BK\$="V3
			030DV105.IDV304S#FV2SAV
	an	220	105.IDV2SR04SAV3S#FSR" BL\$="V303QAV204Q#FV105.
	CE	330	IDSRS#FSRS#FSR": BM\$="V1
			05W#FV3QR03I#FV204Q#A":
			BN\$="V204QBV303I#GIRI#A
	PG	340	V205Q#C" B0\$="V205QDV303IBV1QR05
			IDI#C":BP\$="V105IDIEI#F
			IG": BQ\$="V105WAV3QRO3IA
	JG	350	V205Q#C" BR\$="V2050DV303IBIR04I#
	00	350	CV205QE": BS\$="V205Q#FV3
			O4IDV1QRO5I#FI#E":BT\$="
		200	V105I#FI#GIAIB"
	MQ	36Ø	BU\$="V106W#CV3QR04I#CV2 05Q#E": BV\$="V205Q#FV304
			I#DIRI#EV205Q#G":BW\$="V
			205QAV304I#FV1QR05IAI#G
		270	PYC-WIOFTATROCTECTRE
	N	370	BX\$="V105IAIB06I#CID":B Y\$="V106WEV3QR04S#GV206
			SDSRSDV304S#GSR":BZ\$="V
			3041#GV2061DIRIDV3041#G
	AK	380	IR" CA\$="V304IAV2060#CV10E0
	The	000	R":CB\$="V102QAV3HAV2HA"
			:CC\$="V303IAV105IDV204I
			<pre>#FIRI#FV105IDV303IAIR": CD\$="V303IAV204I#FV105I</pre>
			CD\$="V3031AV2041#FV1051 D"
	вк	39Ø	FOR R=1TO2:PLAY PU\$:PLA
			Y A\$ : PLAY B\$ : PLAY C\$ : PL
			AY D\$:PLAY E\$:PLAY F\$:P LAY G\$:PLAY H\$
	BE	400	PLAY IS: PLAY JS: PLAY KS
			:PLAY LS:PLAY MS:PLAY N
			<pre>\$:PLAY O\$:PLAY P\$:Q\$=A\$ :R\$=B\$:S\$=C\$:T\$=D\$</pre>
	BE	410	PLAY Q\$:PLAY R\$:PLAY S\$
	1000		:PLAY T\$:U\$=E\$:V\$=F\$:PL
			AY US:PLAY VS:PLAY WS:P
- 1			LAY XS: PLAY YS: PLAY ZS:

LAY X\$:PLAY Y\$:PLAY Z\$:

114 COMPUTE!'s Gazette October 1986

PLAY AAS:PLAY ABS

- PP 420 PLAY AC\$:PLAY AD\$:PLAY [SPACE]AE\$:PLAY AF\$:PLA Y AG\$:PLAY AH\$:PLAY AI\$ :PLAY AJ\$:PLAY AK\$:PLAY AL\$:PLAY AM\$:PLAY AN\$
- PE 430 AO\$=AG\$:AP\$=AH\$:AQ\$=AI\$ :AR\$=AJ\$:PLAY AO\$:PLAY [SPACE]AP\$:PLAY AQ\$:PLAY Y AR\$:AS\$=AK\$:AT\$=AL\$:A U\$=AM\$
- CF 440 PLAY AS\$:PLAY AT\$:PLAY {SPACE}AU\$:PLAY AV\$:PLA Y AW\$:PLAY AX\$:PLAY AV\$ :PLAY AZ\$:PLAY BA\$:PLAY BB\$:PLAY BC\$:PLAY BD\$
- DC 450 BE\$=AW\$:BF\$=AX\$:BG\$=AY\$ :PLAY BE\$:PLAY BF\$:PLAY BG\$:PLAY BH\$:PLAY BI\$: PLAY BJ\$:IF R=2 THEN480
- GG 460 PLAY BK\$:PLAY BL\$:PLAY {SPACE }BM\$:PLAY BN\$:PLAY Y BO\$:PLAY BP\$:PLAY BQ\$ :PLAY BR\$:PLAY BS\$:PLAY BT\$
- HJ 470 PLAY BU\$:PLAY BV\$:PLAY [SPACE]BW\$:PLAY BX\$:PLAY Y BY\$:PLAY BZ\$:PLAY CA\$ :VOL 15:PLAY CB\$:VOL 8 HB 480 NEXT R:PLAY CC\$:PLAY CD \$:END

# Machine Language For Beginners

(Article on page 87.) CC 10 H=0:REM IF H = 0 THEN AS SEMBLY IS IN DECIMAL 50 HE\$="0123456789ABCDEF":S FJ Z=1:ZO\$="ØØØ" JD 100 PRINT"{3 SPACES}SIMPLE [3 SPACES]ASSEMBLER [2 SPACES]CONVENTIONS:" RQ 110 DIMM\$(56), TY(56), OP(56) JK 120 FORI=1T056:READM\$(I) PC 122 ROP\$=MID\$(M\$(I),4,1):TY (I)=VAL(ROP\$) PS 124 OP\$=RIGHT\$(M\$(I),3):OP( I)=VAL(OP\$) SC 126 M\$(I)=LEFT\$(M\$(I),3) PJ 140 NEXTI: PRINT KB 150 PRINT"IMMEDIATE 15 SPACES LDA #15 KS 155 PRINT "ABSOLUTE {6 SPACES}LDA 1500 RM 160 PRINT"ZERO PAGE 15 SPACES LDA 15 EJ 165 PRINT"ACCUMULATOR [3 SPACES]ASL ET 170 PRINT"INDIRECT X 4 SPACES LDA (15X) XB 175 PRINT"INDIRECT Y 4 SPACES LDA (15)Y GM 177 PRINT"ZERO PAGE X [3 SPACES]LDA 15X PC 179 PRINT"ZERO PAGE Y 3 SPACES LDX 15Y CQ 180 PRINT "ABSOLUTE X 4 SPACES LDA 1500X JH 185 PRINT "ABSOLUTE Y 4 SPACES LDA 1500Y FP 189 PRINT: PRINT" [4 SPACES ]E NTER ALL NUMBERS IN " HE 190 IFH=1 THENPRINT "HEX":GO TO200 AC 195 PRINT "DECIMAL" 200 PRINT: PRINT "PLEASE INPU HM T STARTING ADDRESS FOR {SPACE }ML PROGRAM": INPU T SAŞ

- BA 210 IFH=1THENH\$=SA\$:GOSUB50 00:SA=DE:GOTO220 XE 215 SA=VAL(SA\$)
- GR 220 TA=SA:PRINT"{CLR}":REM {SPACE}CLEAR THE SCREEN
- FX 23Ø IFH=1THENDE=SA:SZ=3:GOS UB4ØØØ:PRINTH\$;:GOTO24Ø
- PQ 235 PRINTSA" ";
- KJ 240 INPUTMN\$:PRINT"{UP}"SPC (20);:REM GO UP ONE LIN E AND OVER 20 SPACES
- KH 241 REM ADD NEW PSEUDO-OPS {SPACE}HERE
- DB 242 IFRIGHT\$(MN\$,7)="FORWAR D"THENFB=SA
- RH 243 IFRIGHT\$(MN\$,7)="RESOLV E"THENFR=SA-FB:POKEFB+1 ,FR-2:PRINT"{2 SPACES}0 K":GOT0230
- XK 244 IFRIGHT\$(MN\$,4)="POKE"T HENPRINT"ADDR,NUMBER(DE C)";
- CH 245 IFRIGHT\$(MN\$,4)="POKE"T HENINPUTADR,NUM:POKEADR ,NUM:GOTO230
- XA 250 IFMN\$="END"THENPRINT:PR INT"[6 SPACES]PROGRAM I S FROM"TA"TO"SA:END
- BG 26Ø L=LEN(MN\$):L\$=LEFT\$(MN\$
  ,3)
- QS 27Ø FORI=1T056:IFL\$=M\$(I)TH EN3ØØ
- EH 280 NEXTI
- FK 290 GOT0850
- KK 300 REM PRIMARY OPCODE CATE GORIES
- CH 301 TY=TY(I):OP=OP(I) XR 305 IFFB=SATHENTN=0:GOTO201
- SB 310 IFTY=0THENGOTO1000 ER 320 IFTY=3THENTY=1:IFL=3THE
- NOP=OP+8:GOTO1000 RX 330 R\$=RIGHT\$(MN\$,L-4):IFH= 1THENGOSUB6000
- JK 350 IFLRS="("THEN520
- FK 360 IFTY=8THEN600
- KC 370 IFTY=3THENOP=OP+8:GOTO1
- RM 380 IFRIGHT\$(R\$,1)="X"ORRIG HT\$(R\$,1)="Y"THEN630 GG 390 IFLEFT\$(L\$,1)="J"THEN82
- SQ 400 TN=VAL(R\$):IFTN>255THEN 430
- DK 410 IFTY=1ORTY=3ORTY=4ORTY= 5THENOP=0P+4
- ER 420 GOTO2000
- SR 430 H%=TN/256:L%=TN-256\*H%: IFTY=20RTY=7THENOP=OP+8 :GOT0470 SE 440 IFTY=10RTY=30RTY=40RTY=
- 5THENOP=OP+12:GOTO47Ø AJ 45Ø IFTY=6ORTY=9THEN47Ø
- SE 460 GOTO850
- KB 470 GOTO3000
- JS 480 TN=VAL(RIGHT\$(R\$,LL-1)) SM 490 IFTY=1THENOP=OP+8:GOTO2 ØØØ
- BX 500 IFTY=4ORTY=5 THENGOTO200
- FG 510 GOT0850
- XS 520 IFRIGHT\$(R\$,2)=")Y"THEN 540
- DQ 53Ø IFRIGHT\$(R\$,2)="X)"THEN 57Ø
- AG 540 TN=VAL(MID\$(R\$,2,LL-3)) RF 550 IFTY=1THENOP=OP+16:GOTO 2000
- КМ 560 GOTO850
- QB 570 TN=VAL(MID\$(R\$,2,LL-3))
- GG 580 IFTY=1THENGOTO2000

BX 600 TN=VAL(R\$):TN=TN-SA-2:I FTN<-1280RTN>127THENPRI NT "TOO FAR "; :GOTO850 IFTN<ØTHENTN=TN+256 PC 610 XK 620 GOTO2000 SK 630 IFRIGHT\$(R\$,2)=")Y"THEN 540 MA 640 IFRIGHTS(RS,1)="X"THEN7 20 JE 650 REM \*ZERO Y XB 660 TN=VAL(LEFT\$(R\$,LL-1)): IFTN> 255 THEN 680 PG 67Ø IFTY=20RTY=5 THEN73Ø PA 675 IFTY=1THEN760 PC 68Ø GOSUB77Ø:IFTY=1THENOP=0 P+24:GOT0710 HF 690 IFTY=5THENOP=OP+28:GOTO 710 JD 700 GOT0850 SX 710 GOTO3000 MO 720 TN=VAL(LEFT\$(R\$,LL-1)): IFTN>255THENGOSUB770:GO **TO780** HA 73Ø IFTY=2THENOP=OP+16:GOTO 760 AC 740 IFTY=10RTY=30RTY=5THENO P=OP+20:GOT0760 EH 75Ø GOTO85Ø BD 76Ø GOTO2ØØØ SS 770 H%=TN/256:L%=TN-256\*H%: RETURN MF 780 IFTY=2THENOP=OP+24:GOTO 810 CJ 790 IFTY=10RTY=30RTY=5 THENO P=OP+28:GOT0810 RK 800 GOT0850 GOTO3ØØØ GE 81Ø FK 82Ø TN=VAL(R\$) SK 830 GOSUB770 BJ 840 GOTO710 QC 850 PRINT" [RVS] ERROR ":GOT 0230 KP 1000 REM 1 BYTE INSTRUCTION HF 1010 POKESA, OP:SA=SA+1:IFH= 1THEN 1030 HH 1020 PRINTOP:GOTO230 EG 1030 DE = OP:GOSUB4000:PRIN THS:GOTO230 EP 2000 REM 2 BYTE INSTRUCTION MB 2005 IFTN>255THENPRINT" INC ORRECT ARGUMENT. ": GOTO 230 FA 2010 POKESA, OP : POKESA+1, TN: SA=SA+2:IFH=1THEN2Ø3Ø FQ 2020 PRINTOP; TN:GOTO230 GR 2030 DE = OP : GOSUB4000 : PRINTH\$" "; EG 2040 DE = TN:GOSUB4000:PRIN THS:GOTO23Ø DM 3000 REM 3 BYTE INSTRUCTION S AX 3010 POKESA, OP : POKESA+1, L%: POKESA+2,H%:SA=SA+3:IF H=1 THEN3Ø3Ø SA 3020 PRINTOP;L%;H%:GOTO230 DB 3030 DE = OP:GOSUB4000:PRIN THS" ". MH 3040 DE = L%:GOSUB4000:PRIN TH\$" "; KF 3050 DE = H%:GOSUB4000:PRIN TH\$:GOTO23Ø HM 4000 REM [2 SPACES] DECIMAL T O HEX (DE TO H\$) BM 4010 HS="":FORM=SZTO0STEP-1 :N%=DE/(16 TM):DE=DE-N% \*16 1M: H\$=H\$+MID\$ (HE\$, N 8+1,1) DA 4020 NEXT:SZ=1:RETURN CD 5000 REM [2 SPACES]HEX TO DE CIMAL (H\$ TO DE)

FO 590 GOTO850

DD		D=Ø:Q=3:FORM=1TO4:FORW
		=ØT015:IFMID\$(H\$,M,1)=
		MID\$(HE\$,W+1,1)THEN503 Ø
CS		NEXTW
AR		$D1=W*(16\uparrow(Q)):D=D+D1:Q$
		=Q-1:NEXTM:DE=INT(D):R
70	cana	ETURN
75	6000	REM ACCEPT HEX OPCODE [SPACE]INPUT AND TRANS
		LATE IT TO DECIMAL
GX	6010	IFLEFT\$(R\$,1)="#"THENH
		\$="ØØ"+RIGHT\$(R\$,2):GO
		SUB5000:R\$="#"+STR\$(DE
TR	6020	):RETURN LS=LEN(R\$):AZ\$=LEFT\$(R
0.0	0020	\$,1):ZA\$=MID\$(R\$,LS,1)
	N N	:IFAZ\$<>"("THEN6050
QX	6030	IFZA\$="Y"THENH\$="ØØ"+M
		ID\$(R\$,2,2):GOSUB5000: R\$="("+STR\$(DE)+")Y":R
		ETURN
MB	6040	IFZA\$=")"THENH\$="00"+M
		ID\$(R\$,2,2):GOSUB5000:
		R\$="("+STR\$(DE)+"X)":R
KP	6050	ETURN IFZA\$="X"ORZA\$="Y"THEN
Kr	0050	6070
KS	6060	H\$=LEFT\$(ZO\$,4-LS)+R\$:
		GOSUB5000:R\$=STR\$(DE):
		RETURN
KF	6070	IFLS=5THENH\$=LEFT\$(R\$, 4):GOTO6090
AC	6080	H\$="00"+LEFT\$(R\$,2)
GE	6090	GOSUB5000:R\$=STR\$(DE)+
		ZA\$ : RETURN
FR	20000	
		SL3002, BCC8144, BCS817 6, BEQ8240, BIT7036, BMI
		8048
BK	20010	DATABNE8208, BPL8016, B
		RKØØØØ,BVC8Ø8Ø,BVS811
		2,CLC0024,CLD0216,CLI 0088
ES	20020	
		PX4224, CPY4192, DEC219
		8, DEX0202, DEY0136, EOR
VD	20020	1065
KR	20030	DATAINC2230, INX0232, I NY0200, JMP6076, JSR903
		2,LDA1161,LDX5162,LDY
		5160
DP	20040	
		RA1001, PHA0072, PHP000
		8, PLA0104, PLP0040, ROL 3034
RD	20050	
		TS0096,SBC1225,SEC005
		6,SED0248,SEI0120,STA
DD	20060	1129
DR	20060	DATASTX2134,STY2132,T AXØ17Ø,TAYØ168,TSXØ18
		6,TXA0138,TXS0154,TYA
		Ø152
P	MAIO	r BASIC: Line
1960		DASIC: Line
Co	ount	
(Ar	ticle or	1 page 80.)
		1 1: Line Count—64
	sion	
MS	10 FO	RA=49152TO49539:READB:

MS	10	FORA=49152TO49539:READB:
		POKEA, B:C=C+B:NEXT
PH	2Ø	IFC<>51719THENPRINT"

- {CLR }DATA ERROR": STOP MJ 30 PRINT "{CLR}{2 DOWN}
- {WHT}SYS 49155: TO INITI ALIZE":PRINT "{DOWN}SYS [SPACE]49152: FOR A REPO RT " MM 40 DATA 76,13,193,32,41,192
- ,8,3, ,13,8 EM 230 DATA 69,67 ,32,7 AP 240 DATA ø Program 2: Version KJ 10 FORA=3 KEA, B: BH 20 IFC<>53 **90THENPRIN** [CLR]DATA ERROR": STOP

,162,14,160,0,169,255,14	CS 30 PRINT "{CLR}{WHT}
5,251,136,208,251,230,25	{2 DOWN}SYS 3075: TO INI
2	TIALIZE":PRINT "{DOWN}SY
MS 50 DATA 202,208,246,169,50,	S 3072: FOR A REPORT"
141,8,3,169,192,141,9,3,	FG 40 DATA 76,63,13,169,48,141
169,255,141,129,193,141	,0,255,32,56,12,162,14,1
JC 60 DATA 130,193,96,169,0,13	60,0169,255,145,251
3,251,169,194,133,252,96	RS 50 DATA 136,208,251,230,252
,32,41,192,165,58,201,25	,202,208,246,169,65,141,
5	8,3,169,12,141,9,3,169
PP 70 DATA 240,98,205,130,193,	FG 6Ø DATA 255,141,187,13,141,
208,7,165,57,205,129,193	188,13,169,24Ø,141,19,18
,240,86,160,1,185,57,0	,169,Ø,141,Ø,255,96,169
MB 80 DATA 153,129,193,136,16,	SP 7Ø DATA Ø,133,251,169,24Ø,1
247,160,0,177,251,200,49	33,252,96,169,48,141,Ø,2
,251,201,255,208,17,165,	55,32,56,12,165,60,201
58	CQ 80 DATA 255,240,10,205,188,
KF 90 DATA 145,251,136,165,57,	13,208,7,165,59,205,187,
145,251,32,160,192,32,16	13,240,116,160,1,185,59
0,192,208,47,160,0,177,2	PK 90 DATA 0,153,187,13,136,16
51	,247,160,0,177,251,200,4
GP 100 DATA 217,57,0,208,32,20	9,251,201,255,208,17,165
0,192,2,208,244,32,160,	QR 100 DATA 60,145,251,136,165
192,208,28,32,88,193,16	,59,145,251,32,210,12,3
9	2,210,12,208,77,160,0,1
JQ 110 DATA 99,160,193,32,30,1	77
71,166,57,165,58,32,205	QD 110 DATA 251,217,59,0,208,6
,189,162,128,108,0,3,32	2,200,192,2,208,244,32,
EK 120 DATA 64,193,76,82,192,7	210,12,208,58,32,155,13
6,228,167,160,2,177,251	GB 120 DATA 169,159,160,12,32,
,24,105,1,145,251,208,7	125,255,13,84,79,79,32,
XH 130 DATA 200,177,251,105,0,	77,65,78,89,32,69,88
145,251,96,169,0,141,13	ES 13Ø DATA 69,67,85,84,73,79,
1,193,32,41,192,160,0,1	78,83,32,79,70,32,76,73
77	,78,69,32,0,166
CP 140 DATA 251,200,49,251,201	JX 140 DATA 59,165,60,32,133,1
,255,240,65,160,1,177,2	3,162,128,108,0,3,32,11
51,153,129,193,136,16,2	9,13,76,102,12,76,162
48,160 HD 150 DATA 4,177,251,56,237,1 29,193,200,177,251,237, 130,193,176,33,169,1,14	SK 150 DATA 74,160,2,177,251,2 4,105,1,145,251,208,7,2 00,177,251,105,0,145,25
1,131 AF 160 DATA 193,160,7,177,251, 72,136,16,250,160,4,104 ,145,251,200,192,8,208,	XP 160 DATA 96,169,0,141,189,1 3,32,56,12,160,0,177,25 1,200,49,251,201,255,24
248	SX 170 DATA 65,160,1,177,251,1
KA 170 DATA 160,0,104,145,251,	53,187,13,136,16,248,16
200,192,4,208,248,32,61	0,4,177,251,56,237,187,
,193,76,187,192,173,131	13
,193	FK 180 DATA 200,177,251,237,18
RA 180 DATA 208,167,96,32,179,	8,13,176,33,169,1,141,1
192,32,41,192,169,13,32	89,13,160,7,177,251,72,
,210,255,160,0,177,251, 170 JA 190 DATA 200,49,251,201,255 ,240,25,177,251,32,78,1	136 RA 190 DATA 16,250,160,4,104,1 45,251,200,192,8,208,24
93,169,58,32,210,255,20	8,160,0,104,145,251,200
0,177	,192
FG 200 DATA 251,170,200,177,25	RF 200 DATA 4,208,248,32,119,1
1,32,78,193,32,64,193,2	3,76,237,12,173,189,13,
08,214,76,88,193,165,25	208,167,96,169,48,141,0
1,24	SF 210 DATA 255,32,229,12,32,5
AX 210 DATA 105,4,133,251,165, 252,105,0,133,252,96,14 0,131,193,32,205,189,17	6,12,169,13,32,171,13,1 60,0,177,251,170,200,49 PF 220 DATA 251,201,255,240,25 ,177,251,32,133,13,169,
2,131 BB 220 DATA 193,96,169,228,141 ,8,3,169,167,141,9,3,96 ,13,84,79,79,32,77	58,32,171,13,200,177,25 1,170 PQ 230 DATA 200,177,251,32,133
EM 230 DATA 65,78,89,32,69,88,	,13,32,119,13,208,214,7
69,67,85,84,73,79,78,83	6,155,13,165,251,24,105
,32,79,70,32,76	,4
AP 240 DATA 73,78,69,32,0,0,0, Ø	CB 240 DATA 133,251,165,252,10 5,0,133,252,96,140,189, 13,72,169,0,141,0,255,1
Program 2: Line Count—128 Version KJ 10 FORA=3072T03517:READB:PO	04 BD 250 DATA 32,50,142,169,48,1 41,0,255,172,189,13,96, 169,162,141,8,3,169,74
KEA, B:C=C+B:NEXT	CE 260 DATA 141,9,3,169,0,141,
BH 20 IFC<>53196THENPRINT"	0,255,96,72,169,0,141,0
{CLR}DATA ERROR":STOP	,255,104,32,210,255

,255,104,32,210,255

PD	270	DATA 169,48,141,0,255,9
		6,0,0,0
		m 3: Line Count—Plus/4 Version
	10	FORA=4096TO4479:READB:PO
FG	20	KEA, B:C=C+B:NEXT IFC<>45377THENPRINT"
GP	3Ø	[CLR]DATA ERROR": STOP PRINT "[CLR][2 DOWN]SYS
		{SPACE}4099: TO INITIALI ZE":PRINT "{DOWN}SYS 409
SD	40	6: FOR A REPORT" DATA 76,39,17,32,41,16,1
		62,14,160,0,169,255,145, 252,136,208,251,230,253
HS	5Ø	DATA 202,208,246,169,50, 141,8,3,169,16,141,9,3,1
JC	60	69,255,141,125,17,141 DATA 126,17,96,169,0,133
		,252,169,18,133,253,96,3 2,41,16,165,58,201,255
GS	7Ø	DATA 240,124,205,126,17, 208,7,165,57,205,125,17,
GP	8Ø	240,112,160,1,185,57,0 DATA 153,125,17,136,16,2
31		47,160,0,177,252,200,49, 252,201,255,208,17,165,5
MG	90	8 DATA 145,252,136,165,57,
		145,252,32,186,16,32,186 ,16,208,73,160,0,177,252
QD	100	DATA 217,57,0,208,58,20 0,192,2,208,244,32,186,
AF	110	16,208,54,32,114,17,32
A	110	,32,77,65,78,89,32,69,8
QG	120	
		32,76,73,78,69,32,0,166,57,165,58,32,104
JD	130	,32,90,17,76,82,16,76,2
EP	140	
		Ø8,7,200,177,252,105,0, 145,252,96,169,0,141,12
DG	150	
		177,252,200,49,252,201, 255,240,65,160,1,177,25
MQ	160	
		248,160,4,177,252,56,23 7,125,17,200,177,252,23
EH	170	
		1,127,17,160,7,177,252, 72,136,16,250,160,4,104
SD	180	DATA 145,252,200,192,8, 208,248,160,0,104,145,2
		52,200,192,4,208,248,32 ,90
EE	190	
86	200	,16,32,41,16,169,13,32
50	200	252,170,200,49,252,201, 255,240,25,177,252,32,1
PP	210	04,17
EE	210	200,177,252,170,200,177
04	200	,252,32,104,17,32,90,17 ,208
UM	220	252,24,105,4,133,252,16
		5,253,105,0,133,253,96, 140
QK	230	72,127,17,96,169,214,14
FE	240	1,8,3,169,139,141,9,3 DATA 96,0,0,0
	240	DATA 30,0,0,0,0

ES	Ca	ping With 128	MF	
		on page 70.)	XF	
		m 1: ESC Sequence Demo	~	
	100	PRINTCHR\$(14);	RR	4
PA	110	MD=RGR(X):IF MD<>5 THEN PRINT"{CLR}{DOWN}{RVS}		
		[2 SPACES]PLEASE USE 80	(ASSAULTS	
		COLUMNS FOR THIS DEMO. {2 SPACES}{OFF}":END	XD	-
AF	120	REM ************************************	сх	4
GP	130	REM * PRINT HEADER AND		
JD	140	{SPACE }MAKE WINDOW * REM ************************************	KF	•
EJ	150	**************************************	AH	4
		[13 SPACES]USING ESCAPE CODES IN A BASIC PROGR	BE	
		AM - EXAMPLES	QK	
		<pre>{34 SPACES}":WINDOWØ,1, 79,24,1</pre>		
XF	16Ø 17Ø	PRINT" { CLR } "; REM ************************************		
MF	170	*****	DX	
GS	180	REM * ESC D - DELETE LI NE EXAMPLE *	RA	
CD	190	REM ************************************		
FD	200	PRINT" [3 DOWN ] [3 RIGHT]	SK	•
		THIS LINE WON'T BE ERAS	но	-
KD	210	PRINT" [3 RIGHT]THIS LIN E WILL BE ERASED USING	110	
		[SPACE]ESC D [RVS]	FJ	!
QE	220	HIT ANY KEY[OFF]" PRINT"[3 RIGHT]THIS LIN		
57.0		E WON'T BE ERASEDBUT WILL MOVE UP ONE LINE.	EM	
	000	.";	xs	
cc	230	GETKEYA\$:PRINT"{UP}"CHR \$(27)"D"	GS	10.00
PK	240	REM ************************************	нл	-
кх	25Ø	REM * ESC Q - DELETE TO		
Ŋ	26Ø	REM ****************	PH	100
MG	270	PRINT"{2 DOWN}{3 RIGHT}		
		THIS LINE WILL BE HALF [SPACE]ERASED USING ESC	FF	
		QHIT ANY KEY	BQ	1
MD	280	<pre>[23 LEFT]"; GETKEYA\$:PRINTCHR\$(27)"</pre>	BP	
B.T	290	Q"		
		*******************	xc	
AQ	300	REM * ESC P - DELETE TO	QE	
		START-OF-LINE EXAMPLE [SPACE]*	-	
SK	31Ø	REM ************************************	QE	(
		*		
EP	32Ø	PRINT" [3 RIGHT]THIS LIN E WILL BE HALF ERASED U	XM	(
		SING ESC PHIT ANY KE	in.	
JA	33Ø	Y{24 LEFT]"; GETKEYA\$:PRINTCHR\$(27)"	HF	(
нх	340	P" REM **************	-	
DA		**************************************	-	
		{SPACE}LINE EXAMPLE *	FB	-
XA	360	REM ************************************	KD	•
KM	37Ø	PRINT " [3 DOWN ] [RVS ] YOU [SPACE ] COULD DEFINE THE		
		FUNCTION KEYS AS WORD-	QA RA	
		PROCESSING TOOLS"		

<pre>F 386 KEY 1, CHR\$(27)+"I" :PRI NT" [RVS]WITH: KEY 1, CH R\$(27)+'I'(OFF]" F 396 FRINT" [DOWN] [3 RIGHT]TH IS LINE WILL STAY HERE. " R 400 PRINT" [3 RIGHT]THIS LIN E WILL MOVE DOWN ONE US ING ESC 1 [RVS] HIT F 1 (OFF]"; CD 410 GETKEYA\$; GETKEYB\$:C\$=A\$ +B\$:PRINTC\$; CX 420 PRINT" [AVS]AND I WIL L INSERT THIS LINE": PRINT" [2 DOWN]"; CF 430 REM ***********************************</pre>			
<pre>R\$(27)+'I'(OFF)" IF 390 PRINT"(DOWN)[3 RIGHT)TH IS LINE WILL STAY HERE" R 400 PRINT"[3 RIGHT]THIS LIN E WILL MOVE DOWN ONE US ING ESC I[RVS] HIT F 1 {OFFF]"; CD 410 GETKEYA\$;GETKEYB\$;C\$=A\$ +B\$:PRINTC\$; CX 420 PRINT"(RVS]AND I WIL L INSERT THIS LINE"; PRINT"[2 DOWN]"; CF 430 REM ***********************************</pre>	IF	38Ø	KEY 1, CHR\$(27)+"I" :PRI
IS LINE WILL STAY HERE. """ IR 400 PRINT" [3 RIGHT]THIS LIN E WILL MOVE DOWN ONE US ING ESC I [RVS] HIT F 1 {OFF]"; CD 410 GETKEYAS; GETKEYBS: CS=AS +BS; PRINTCS; EX 420 PRINT" [RVS]AND I WIL L INSERT THIS LINE": PRINT" [2 DOWN]"; FF 430 REM ***********************************	F	39Ø	R\$(27)+'I'{OFF}" PRINT"{DOWN}{3 RIGHT}TH
R 400 PRINT "[3 RIGHT]THIS LIN E WILL MOVE DOWN ONE US ING ESC I[RVS] HIT F 1 [OFF]"; CD 410 GETKEYA\$:GETKEYB\$:C\$=A\$ +B\$:PRINTC\$; EX 420 PRINT "[RVS]AND I WIL L INSERT THIS LINE": PRINT "[2 DOW]"; F 430 REM ***********************************			IS LINE WILL STAY HERE.
<pre>CD 410 GETKEYA\$;GETKEYB\$;C\$=A\$ +B\$;PRINTC\$; CX 420 PRINT"{VS}AND I WIL L INSERT THIS LINE": PRINT"{2 DOWN}"; CF 430 REM ***********************************</pre>	R	400	PRINT" [3 RIGHT ] THIS LIN E WILL MOVE DOWN ONE US ING ESC I [RVS] HIT F
<pre>X 420 PRINT" [RVS]AND I WIL L INSERT THIS LINE": PRINT" [2 DOWN]"; F 430 REM ***********************************</pre>	D	41Ø	GETKEYA\$ :GETKEYB\$ :C\$=A\$
GF 430       REM ************************************	x	42Ø	PRINT" {RVS}AND I WIL L INSERT THIS LINE":
H 440       REM * ESC A - AUTOMATIC INSERT MODE EXAMPLE *         SE 450       REM ************************************	F	43Ø	REM ************************************
3E       450       REM       ************************************	H	440	REM * ESC A - AUTOMATIC
2K       460       PRINT "{DOWN }WE'LL INSER T TEXT INTO THE MIDDLE [SPACE ]OF THIS LINE USI NG ESC AHIT ANY KEY ";         2X       470       GETKEY A\$         2X       470       GETKEY A\$         2X       480       PRINT "{22 LEFT}"; CHR\$(2 7) "A"; "{RVS}THIS IS INS ERT MODE "         3K       490       REM ************************************	BE	450	REM *****************
<pre>{SPACE JOF THIS LINE USI NG ESC AHIT ANY KEY "; DX 470 GETKEY A\$ RA 480 PRINT "[22 LEFT]"; CHR\$(2 7)"A";" {RVS}THIS IS INS ERT MODE " SK 490 REM ***********************************</pre>	рĸ	46Ø	PRINT " [DOWN ]WE'LL INSER
DX 470 GETKEY AŞ         RA 480 PRINT "[22 LEFT]"; CHRŞ (2         7) "A"; "[RVS]THIS IS INS         ERT MODE "         SK 490 REM * REMEMBER TO CANCE         L INSERT MODE FOR SPEED *         **         FJ 510 REM ***********************************			[SPACE ] OF THIS LINE USI NG ESC A HIT ANY KEY
RA 480 PRINT "{22 LEFT}"; CHR\$(2 7) "A"; "{RVS}THIS IS INS ERT MODE " SK 490 REM ***********************************	x	470	GETKEY AS
SK 490       REM ************************************			PRINT"{22 LEFT}";CHR\$(2 7)"A";"{RVS}THIS IS INS
HQ 500       REM * REMEMBER TO CANCE L INSERT MODE FOR SPEED         **       **         FJ 510       REM ************************************	sĸ	49Ø	REM ************************************
L INSERT MODE FOR SPEED * * * * * * * * * * * * * * * * * * *			
*** **********************************	10	500	L INSERT MODE FOR SPEED
<pre>KS 530 REM ***********************************</pre>	?J	510	*****
<pre>KS 530 REM ***********************************</pre>	EM	520	PRINTCHR\$ (27) "C";
<pre>{SPACE } END-OF-SCREEN EX AMPLE * 4J 550 REM ***********************************</pre>	(S	53Ø	REM *****************
<pre>JJ 550 REM ***********************************</pre>	GS	54Ø	{SPACE }END-OF-SCREEN EX
PH 560 PRINT"{2 DOWN}NOW WE'LL USE ESC @ TO ERASE HAL F OF THE SCREENHIT A NY KEY";         FF 570 GETKEYA\$         BQ 580 PRINT"{HOME}{14 DOWN}"; CHR\$(27)"@";         BP 590 REM ***********************************	IJ	55Ø	REM ****************
F OF THE SCREENHIT A         NY KEY";         FF 570 GETKEYA\$         SQ 580 PRINT" [HOME] [14 DOWN]";         CHR\$(27)"@";         3P 590 REM ***********************************	PH	56Ø	PRINT" {2 DOWN }NOW WE'LL
FF 570 GETKEYAŞ         BQ 580 PRINT" [HOME] [14 DOWN]"; CHRŞ(27)"0";         BP 590 REM ***********************************			F OF THE SCREENHIT A
BQ 580 PRINT "{HOME} {14 DOWN}"; CHR\$(27)"0";         BP 590 REM ***********************************	F	570	
3P       590       REM ************************************			PRINT" [HOME] [14 DOWN]";
KC 600REM * ESC T & ESC B - S ET UP A WINDOW EXAMPLE ${SPACE}*$ 2E 610REM ************************************	BP	59Ø	REM *****************
ET UP A WINDOW EXAMPLE {SPACE}* 2E 610 REM ***********************************			*
22       610       REM ************************************	(C	600	ET UP A WINDOW EXAMPLE
**************************************	DE	610	
<pre>{30 RIGHT}{15 DOWN}";CH R\$(27)"B" CM 630 PRINT"{CLR}THIS IS A WI NDOW":PRINT"USING ESC T AND ESC B":SLEEP 3:CAT ALOG HF 640 PRINT"{DOWN}YOU CLEAR T HE WINDOW":PRINT"BY PRI NTING 'HOME'":PRINT"BY PRI CE." FB 650 PRINT"{DOWN}HIT ANY KEY TO END":GETKEYA\$ CD 660 PRINT"{2 HOME}";:PRINT" {CLR}{3 DOWN}{5 RIGHT} {RVS}ALL DONE 11" CA 670 END CA 680 PRINT"HIT ANY KEY":GE</pre>	-		*****
<pre>KM 630 PRINT "{CLR}THIS IS A WI NDOW":PRINT "USING ESC T AND ESC B":SLEEP 3:CAT ALOG HF 640 PRINT "{DOWN}YOU CLEAR T HE WINDOW":PRINT "BY PRI NTING 'HOME'":PRINT "BY PRI CE." FB 650 PRINT "{DOWN}HIT ANY KEY TO END":GETKEYAŞ CD 660 PRINT "{DOWN}HIT ANY KEY {CLR}{3 DOWN}{5 RIGHT} {RVS}ALL DONE 11" PA 670 END RA 680 PRINT "HIT ANY KEY":GE</pre>	)E	62Ø	[30 RIGHT] [15 DOWN]"; CH
ALOG ALOG ALOG ALOG ALOG ALOG ALOG PRINT "{DOWN}YOU CLEAR T HE WINDOW":PRINT "BY PRI NTING 'HOME'":PRINT "TWI CE." FB 650 PRINT "{DOWN}HIT ANY KEY TO END":GETKEYAS CD 660 PRINT "{DOWN}HIT ANY KEY {CLR}{3 DOWN}{5 RIGHT} {RVS}ALL DONE 11" CA 670 END CA 680 PRINT "HIT ANY KEY":GE	CM	63Ø	PRINT" {CLR }THIS IS A WI NDOW": PRINT"USING ESC T
HE WINDOW":PRINT"BY PRI NTING 'HOME'":PRINT"TWI CE." 'HOME'":PRINT"TWI FB 650 PRINT"[DOWN]HIT ANY KEY TO END":GETKEYAŞ CD 660 PRINT"[2 HOME]";:PRINT" {CLR}{3 DOWN}{5 RIGHT} {RVS]ALL DONE 11" PA 670 END RA 680 PRINT"HIT ANY KEY":GE			AND ESC B":SLEEP 3:CAT
CE."         FB 650 PRINT" [DOWN]HIT ANY KEY         TO END":GETKEYA\$         CD 660 PRINT"[2 HOME]";:PRINT"         {CLR}[3 DOWN]{5 RIGHT}         [RVS]ALL DONE 11"         CA 670 END         CA 680 PRINT"HIT ANY KEY":GE	łF	64Ø	HE WINDOW": PRINT "BY PRI
TO END":GETKEYAS CD 660 PRINT"[2 HOME]";:PRINT" [CLR][3 DOWN][5 RIGHT] [RVS]ALL DONE 11" 2A 670 END CA 680 PRINT"HIT ANY KEY":GE	PB	65Ø	CE.
{CLR}{3 DOWN}{5 RIGHT} {RVS}ALL DONE 11" A 670 END A 680 PRINT"HIT ANY KEY":GE			TO END": GETKEYA\$
A 670 END RA 680 PRINT "HIT ANY KEY":GE	CD	66Ø	{CLR}{3 DOWN}{5 RIGHT}
			END
	KA	680	

#### Program 2: ESC Sequence Function Keys

· ·	icuoi	i neys
		REM DEFINE KEYS:
	100	
MX	110	KEY 1, CHR\$(27)+"A" : R EM INSERT MODE
JD	120	
ED	130	KEY 3, CHR\$(27)+"I" : R
JD	140	EM INSERT A LINE KEY 4, CHR\$(27)+"D" :RE
PD	150	M DELETE A LINE KEY 5, CHR\$(27)+"J" :RE M MOVE TO START OF LINE
BQ	160	KEY 6, CHR\$(27)+"K" :RE
RX	170	M MOVE TO END OF LINE KEY 7, CHR\$(27)+"P" :RE M ERASE TO START OF LIN E
GF	18Ø	KEY 8, CHR\$(27)+"Q" :RE M ERASE TO END OF LINE
GG	190	REM
AM	200	
DG	210	
XQ	220	<pre>PRINT"{HOME}{23 DOWN}"; CHR\$(27)"M";</pre>
MR	230	
		PRINT" {RVS} {3 SPACES}F2 -NO INSERT {2 SPACES}F4- DELETE LINE {5 SPACES}F6 -MOVE TO END OF LINE {5 SPACES}F8-ERASE TO E ND {2 SPACES}"
	25Ø	
HG	26Ø	REM PROTECT THE MENU WI TH A WINDOW
PM	27Ø	
QP	280	WINDOW Ø,Ø,79,22,1
AR	290	PRINT" [CLR]"; CHR\$(27)"L

# **Directory Extension**

(Article on page 75.)

AB	100	POKE 53280,15:POKE 5328
		1,15:PRINT"{CLR} {WHT}
		[6 DOWN] [10 SPACES] DIRE
		CTORY EXTENSION"
XS	110	PRINT" [10 SPACES] E19 T
		{5 DOWN}"
KR	120	FOR I=830 TO 902:READ D
		:POKE I, D:NEXT
KC	130	DN\$=" [HOME ] [21 DOWN ] ": F
		$s = [P] \{DOWN\} \{2 LEFT\} \}$
		[RVS] [OFF]EH][DOWN]
		{2 LEFT } XX=1
HE	140	MT\$="{RVS}{WHT}
		<pre>{19 SPACES}{OFF}</pre>
		[4 SPACES] [RVS]
		[36 SPACES] [BLK]"
PD	15Ø	DM=144:DIM F\$(DM),S\$(DM
		),T\$(DM),S2\$(DM)
RD	160	FOR I=Ø TO DM:F\$(I)=CHH
		\$(32)+"[18 SPACES]":NEX
		T
BS	170	PRINT" [UP] [11 SPACES ] RH
		ADING DIRECTORY
		{2 SPACES } ": OPEN1,8,0,
		\$":SYS 830:CLOSE 1
FB	180	GOSUB 950
QR	190	POKE 198,0:PRINT"{CLR}
		{DOWN } {WHT } "SPC(9) P\$"
		[UP] [LEFT] [RVS] 1 [OFF] "S

		PC(3)"VIEW DIRECTORY FI	186
CE	200	PRINT"{2 DOWN}"SPC(9)P\$ "{UP}{LEFT}{RVS}2{OFF}" SPC(3)"SEND DISK COMMAN	MQ XG
DH	21Ø	DS" PRINT"{2 DOWN}"SPC(9)P\$ "{UP}{LEFT}{RVS}3{OFF}"	СН
		SPC(3)"SAVE"	JX
нк	22Ø	PRINT"{2 DOWN}"SPC(9)P\$ "{UP}{LEFT}{RVS}4{OFF}" SPC(3)"VIEW DIFFERENT D	JA
PB	230	ISK" PRINT"{2 DOWN}"SPC(9)P\$	CD
		"{UP}{LEFT}{RVS}5{OFF}" SPC(3)"OUIT"	JD
JB	24Ø	PRINT" {2 DOWN} "SPC(28)P \$" {UP} {LEFT} {RVS} {OFF}	HX
		":PRINT"{UP}"SPC(9)"ENT ER YOUR CHOICE [N][B]	XA
GQ	250	{LEFT}"; POKE 204,0:GET CG\$:IF C	3.4
100	tores.	G\$<"1" OR CG\$>"5" THEN {SPACE}250	сх
BR	26Ø	POKE 204,1:POKE 207,0:P RINT" [RVS] "CG\$:CG=VAL(C	KA
EF	27Ø	G\$) ON CG GOTO 290,1090,520	1
ER	28Ø	,1240,1340 REM *** VIEW FILES ***	
XP	290	$C=PEEK(\emptyset) -1:A=1$	XM
EJ	300	IF A=> C THEN 330	
AH	310	IF A<Ø AND C/6=INT(C/6) THEN A=C-5:GOTO 330	GA
SB	320	IF A<Ø THEN DN=INT(C/6) :A=DN*6+1	DD EX
HQ	33Ø	PRINT"{CLR}{DOWN}{BLK} {OFF}{3 SPACES}DISK TIT	
HG CX	34Ø 35Ø	LE: {RVS}"F\$(Ø)" ":PRIN T"{DOWN}":PQ=5 FOR I=A TO A+PQ IF F\$(I)=CHR\$(32)+" {18 SPACES}" OR F\$(I)=" " THEN F\$(I)="":PQ=PQ-1	HE SC GQ
RJ	360	NEXT	PQ
PE	37Ø	FOR I= A TO A+PQ	
DE	38Ø 39Ø	IF I>9 THEN W\$=" {LEFT} {RVS}":GOTO 400 W\$="{2 SPACES}{LEFT}	FG
GR	390	[ RVS ] "	
FE	400	PRINT" {LEFT } "I;W\$;LEFT\$ (F\$(I),16)": "MT\$:PRINT" {2 UP}"SPC(20);	GA GQ
FA	41Ø	PRINT" [RVS] [WHT] "S\$(I)" {2 DOWN] [BLK] ":NEXT	PF
AJ	42Ø	PRINT DN\$" [3 DOWN] F1-M ENU F3-ADD F5-FWD F7-BA	
		CK 1-DELETE [HOME] ": POKE	24
	120	198,0:WAIT198,1 IF PEEK(197)=54 THEN 12	BJ
AA	430	1F PEER(197)=54 THEN 12 80	JC
	440	IF PEEK( $197$ )=4 THEN 190	
	45Ø 46Ø	IF PEEK(197)=5 THEN 610 IF PEEK(197)=6 AND A=C	QF
		[SPACE]THEN A=1:GOTO 30 Ø	EM XX
RM	47Ø	IF PEEK(197)=6 AND A+6> C THEN A=1:GOTO 300	HF
JA	48Ø	IF PEEK(197)=6 AND A <c {SPACE}THEN A=A+6:GOTO</c 	PO
		[SPACE] 300	EQ
FP	490	IF PEEK(197)=3 THEN A=A -6:GOTO 300	AK
	5ØØ 51Ø	GOTO 430 REM *** SAVE DESCRIPTIO	EE FQ
		NS ***	a the
RA	52Ø	PRINT" [2 UP] "SPC(28)" {LEFT ] [2 DOWN ] ": PRINT" {2 UP} "SPC(9)"	PA
		{2 SPACES }SAVING "CHR\$(	HE
-	530	34) "DIR FILE";	DO
KB	530	PRINT CHR\$(34)"":FOR	DQ

R=1 TO C: F S\$(R)="" T HEN S\$(R)="[RVS] 540 NEXT R 3 550 CLOSE1:CLOSE 15:OPEN 1, 8,15, "SØ:DIR FILE": CLOS E 1:0PEN 15,8,15,"I" H 560 OPEN 1,8,8,"0:DIR FILE, S,W":GOSUB 1050 X 570 PRINT#1,C A 580 FOR I=1 TO C:PRINT#1,LE FT\$(F\$(I),16):PRINT#1,S
\$(I):NEXT:CLOSE 1 D 590 PRINT" [UP] [31 SPACES]": GOTO 19Ø D 600 REM \*\*\* ADD STATEMENTS [SPACE] \*\* 610 PRINTDN\$" [3 DOWN] "SPC(9 )"[RVS]F3-ADD[HOME]" 620 PRINT DNS" [DOWN] [3 SPACES]ENTER FILE #" ; : POKE 198,Ø:INPUT FIS: FI=VAL(FI\$) 630 IF FI\$="0" THEN PRINTDN \$" [DOWN] [18 SPACES] ": GO TO 420 A 640 IF FI<A OR FI>A+PO THEN PRINT DN\$ SPC(17)" [DOWN] [18 SPACES] ": GOTO 610 4 650 PRINT DNS" {DOWN } [26 SPACES]":IF FI<7 TH EN Z=FI:GOTO 680 660 Z=INT(FI/6)+1:DD=Z\*6-FI : Z=6-DD 670 IF Z=0 THEN Z=6 680 PRINT " [HOME ] [DOWN ] " : FOR I=1 TO Z:PRINT" {DOWN }": NEXT 690 F\$(FI)=LEFT\$(F\$(FI),16) 700 IS="" 710 PRINT" {UF} "SPC(19)" [RVS]>[WHT]"SPC(LEN(I\$) );:B\$="<":CC=LEN(B\$):L= 720 PRINT" {RVS} "MID\$(B\$,L,2);" {LEFT}";:L=-L\*(L<CC) +1 730 GET AS:IF AS="" OR AS=C HR\$(34) OR A\$=CHR\$(44) {SPACE}OR A\$=CHR\$(58) T **HEN 730** 740 IF A\$=CHR\$(59) THEN 730 750 IF AS=CHR\$(13) AND LEN( 1\$)=18 THEN 910 760 IF LEN(I\$)=18 AND A\$<>C HR\$(20) THEN I\$=I\$+A\$:P RINT A\$"{OFF}{4 SPACES} [RVS] < [LEFT] "; : GOTO 720 770 IF LEN(I\$)=55 THEN PP=1 780 IF LEN(I\$)=55 AND A\$<>C HR\$(20) AND A\$<>CHR\$(13 ) THEN 730 790 IF A\$=CHR\$(13) AND LEN( 1\$)=Ø THEN 33Ø 800 IF A\$=CHR\$(13) THEN 910 810 IF A\$=CHR\$(20) AND LEN( 1\$)=19 THEN 880 820 IF A\$=CHR\$(20) AND LEN( I\$)>0 THEN 850 830 IF ASC(A\$) <32 OR ASC(A\$ )>95 THEN 720 84Ø I\$=I\$+A\$:PRINT A\$;:GOTO 720 850 I\$=LEFT\$(I\$,LEN(I\$)-1) 860 IF LEN(I\$)=54 THEN PRIN T"{OFF} [RVS] [2 LEFT]"; :GOTO 720 870 PRINT"[RVS] [2 LEFT]";: **GOTO 720** 88Ø I\$=LEFT\$(I\$,LEN(I\$)-1): PRINT"{RVS} ":D=19 890 IF PP=1 THEN PRINT"

		[3 UP] "SPC(38) ""; :GOTO
cc	900	<pre>[SPACE]720 PRINT"[2 UP]"SPC(38)"";</pre>
		:GOTO 720
FK		\$\$(FI)=I\$
sx		IF LEN(S\$'(FI)) <19 THEN {SPACE}330
ME		\$\$(FI)=MID\$(\$\$(FI),1,19
		)+"{OFF}{4 SPACES}{RVS}
		"+MID\$(S\$(FI),20,37)
SM		\$\$(FI)=\$\$(FI)+"{UP}":GO
JH		TO 330 OPEN 15,8,15,"I"
EK	960	OPEN 1,8,8,"Ø:DIR FILE, S,R":GOSUB 1050:IF EN=6
		S, R": GOSUB 1050: IF EN=6
		2 THEN CLOSE 15:RETURN PRINT"{UP}"SPC(19)"DIR
HF	97Ø 1	(SPACE)FILE (6 SPACES)"
BM		INPUT#1,C
QC		FOR I=1TO C:INPUT#1,T\$(
		I):INPUT#1,S\$(I):S2\$(I)
RR		=S\$(I):NEXT CLOSE 1:CLOSE 15:NF=PE
ILA	1000	EK(Ø)-1
QP	1010	FOR A=1TO NF:IF LEFT\$(
		FS(A), 16) = TS(A) THEN S
DR	1020	\$(A)=S2\$(A):GOTO 1040 FOR B=1 TO C:IF LEFT\$(
IN	1020	F\$(A),16)=T\$(B) THEN S
		(A) = S2 (B) : B = C + 2
AD	1030	NEXT B:IF B=C+1 THEN S
QD	1040	\$(A)="" NEXT A:RETURN
RQ	1050	
-		Ø THEN RETURN
CX	1060	IF EN=62 AND XX=1 THEN
CH	1070	XX=Ø:RETURN PRINT"{CLR}{4 DOWN}DIS
Ch	10/0	K ERROR: [RVS]"; EN; EM\$:
		PRINT" [HOME] [4 DOWN] "S
		PC(14)" [RVS] ":END
EM	1080	REM *** SEND DISK COMM ANDS ***
BJ	1090	PRINT"[CLR] [2 DOWN] DI
		SK COMMANDS ": PRINT "
		[2 DOWN] COMMANDS ":PRI
DC	1100	NT" [8 T]" PRINT" [DOWN] SØ:FILENA
RD	1100	ME"SPC(11)"SCRATCH A F
		ILE
AQ	1110	PRINT" [DOWN] RØ:NEWNAM
		E=OLDNAME { 4 SPACES }REN AME A FILE
RM	1120	PRINT " [DOWN ] VØ"SPC(20
		"VALTDATE A DISK" PRI
		NT" [DOWN] IØ"SPC(20)"I NITIALIZE"
OF	1120	PRINT"{2 DOWN} ENTER C
Q1	1150	OMMAND[3 SPACES] (RETUR
		N FOR MENU)": Z\$="":PRI
		NT" >";
AQ	1140	GET US:IF US="" THEN 1 210
JB	1150	IF LEN(ZS)=37 AND US<>
		CHR\$(13) AND U\$<>CHR\$( 20) THEN 1140
		20) THEN 1140
AQ	1160	U=ASC(U\$):IF U=13 THEN 1220
DH	1170	
AJ	1180	IF LEN(Z\$) <>Ø THEN Z\$=
		MID\$(Z\$,1,LEN(Z\$)-1):P
CR	1190	RINT U\$; GOTO 1140
RG	1200	
		140
AB	1210	PRINT" < {LEFT }";U\$;:Z\$= Z\$+U\$:GOTO 1140
CE	1220	IF ZS="" THEN 190
	1230	CLOSE1: OPEN 1,8.15,2\$:
		(LOSE 1:CLOSE 15:OPEN {SPACE}15,8,15,"I":GOS
		[SPACE]15,8,15,"I":GOS UB 1050:GOTO190
JD	1240	PRINT" [CLR] [8 DOWN]

	[7 SPACES]INSERT NEW D
	ISK INTO DRIVE"
AX 125	Ø PRINT"{2 DOWN} {7 SPACES}PRESS ANY KE
	Y TO CONTINUE": POKE 19
	8,0:WAIT 198,1:GET E\$
GE 126	Ø PRINT" [UP] [13 SPACES]P LEASE WAIT[8 SPACES]":
	CLR:GOTO 130
EE 127	A REAL PROPERTY AND A REAL
KX 128	110110
	31)" [RVS] 1-DELETE
SF 129	[HOME]" Ø PRINT DN\$"[DOWN]"SPC(1
SF 125	Ø) " [29 SPACES] "
GK 130	
	T DN\$"{DOWN}{2 SPACES} DELETE #";:INPUT FI\$:F
	I=VAL(FI\$)
EA 131	Ø IF FI\$="Ø" THEN PRINT {SPACE}DN\$"{DOWN}
	[14 SPACES] ":GOTO 420
QX 132	Ø IF FI A OR FI>A+PQ THE
JF 133	N 1280 0 S\$(FI)="[RVS] ":GOTO 3
	30
EP 134 GB 135	
GB 135	0 DATA 169,255,133,0,165 ,55,133,71,165,56,133
QG 136	Ø DATA 72,162,1,32,198,2
FD 137	55,166,0,232,134,0 0 DATA 216,56,165,71,233
ED 137	,20,133,71,176,5,166
AR 138	30 DATA 72,202,134,72,32,
MQ 139	207,255,164,144,208 00 DATA 22,201,34,208,245
	,160,0,32,207,255,201
PC 140	00 DATA 34,240,249,145,71 ,200,192,19,208,242
MB 141	Ø DATA 240,207,32,204,25
Concerned and the second	5,96,0,0,0
Pigs	5,96,0,0,0
1000	5,96,0,0,0 5 For Buck\$
(Articl	5,96,0,0,0 5 For Buck\$ e on page 42.)
(Article Progr	5,96,0,0 For Buck\$ e on page 42.) ram 1: Pig\$ For Buck\$—
(Article Progr Main I	5,96,0,0 <b>For Buck\$</b> e on page 42.) ram 1: Pig\$ For Buck\$— Program
(Article Progr Main I	5,96,0,0 <b>For Buck\$</b> e on page 42.) ram 1: Pig\$ For Buck\$— Program FAST:TRAP970:GRAPHIC1:GR
(Article Progr Main I	5,96,0,0,0 <b>For Buck\$</b> e on page 42.) <b>ram 1: Pig\$ For Buck\$—</b> <b>Program</b> FAST:TRAP970:GRAPHIC1:GR APHIC0:GOTO580 GOSUB300:FORI=2TOP:MOVSP
(Article Progr Main I SG 10	5,96,0,0,0 <b>5 For Buck\$</b> e on page 42.) <b>ram 1: Pig\$ For Buck\$—</b> <b>Program</b> FAST:TRAP970:GRAPHIC1:GR APHIC0:GOTO580 GOSUB300:FORI=2TOP:MOVSP RI,200,125:NEXT:TI\$="000
(Article Progr Main I SG 10	5,96,0,0,0 <b>5 For Buck\$</b> e on page 42.) <b>ram 1: Pig\$ For Buck\$</b> — <b>Program</b> FAST:TRAP970:GRAPHIC1:GR APHIC0:GOTO580 GOSUB300:FORI=2TOP:MOVSP RI,200,125:NEXT:TI\$="000 000" SPRSAVS\$(5,F1),F:SYSM1,0
(Article Progr Main I SG 10 MP 20 FE 30	5,96,0,0,0 <b>For Buck\$</b> e on page 42.) <b>ram 1: Pig\$ For Buck\$</b> — <b>Program</b> FAST:TRAP970:GRAPHIC1:GR APHIC0:GOTO580 GOSUB300:FORI=2TOP:MOVSP RI,200,125:NEXT:TI\$="000 000" SPRSAVS\$(5,F1),F:SYSM1,0 :MOVSPRF,24,88
(Article Progr Main I SG 10 MP 20	5,96,0,0,0 <b>5 For Buck\$</b> e on page 42.) <b>ram 1: Pig\$ For Buck\$</b> — <b>Program</b> FAST:TRAP970:GRAPHIC1:GR APHIC0:GOTO580 GOSUB300:FORI=2TOP:MOVSP RI,200,125:NEXT:TI\$="000 000" SPRSAVS\$(5,F1),F:SYSM1,0
(Article Progr Main I SG 10 MP 20 FE 30	5,96,0,0,0 <b>5 For Buck\$</b> e on page 42.) <b>7am 1: Pig\$ For Buck\$—</b> <b>Program</b> FAST:TRAP970:GRAPHIC1:GR APHIC0:GOTO580 GOSUB300:FORI=2TOP:MOVSP RI,200,125:NEXT:TI\$="000 000" SPRSAVS\$(5,F1),F:SYSM1,0 :MOVSPRF,24,88 FORI=2TOP:IFI=P1THEN50:E LSEJ=RND(F)*359+F:C=INT(J/180):SPRSAVS\$(C,F1),I:
(Article Progr Main I SG 10 MP 20 FE 30	5,96,0,0,0 <b>5 For Buck\$</b> e on page 42.) <b>7am 1: Pig\$ For Buck\$</b> — <b>Program</b> FAST:TRAP970:GRAPHIC1:GR APHIC0:GOTO580 GOSUB300:FORI=2TOP:MOVSP RI,200,125:NEXT:TI\$="000 000" SPRSAVS\$(5,F1),F:SYSM1,0 :MOVSPRF,24,88 FORI=2TOP:IFI=P1THEN50:E LSEJ=RND(F)*359+F:C=INT( J/180):SPRSAVS\$(C,F1),I: SYSM1,I-F:SPRSAVS\$(C,F3)
(Article Progr Main I SG 10 MP 20 FE 30	5,96,0,0,0 <b>5 For Buck\$</b> e on page 42.) ram 1: Pig\$ For Buck\$— Program FAST:TRAP970:GRAPHIC1:GR APHIC0:GOTO580 GOSUB300:FORI=2TOP:MOVSP RI,200,125:NEXT:TI\$="000 000" SPRSAVS\$(5,F1),F:SYSM1,0 :MOVSPRF,24,88 FORI=2TOP:IFI=P1THEN50:E LSEJ=RND(F)*359+F:C=INT( J/180):SPRSAVS\$(C,F1),I: SYSM1,I-F:SPRSAVS\$(C,F3) ,I:SPRITEI,F,11,0:MOVSPR I,J #S
(Article Progr Main I SG 10 MP 20 FE 30	5,96,0,0,0 <b>5 For Buck\$</b> e on page 42.) ram 1: Pig\$ For Buck\$— Program FAST:TRAP970:GRAPHIC1:GR APHIC0:GOTO580 GOSUB300:FORI=2TOP:MOVSP RI,200,125:NEXT:TI\$="000 000" SPRSAVS\$(5,F1),F:SYSM1,0 :MOVSPRF,24,88 FORI=2TOP:IFI=P1THEN50:E LSEJ=RND(F)*359+F:C=INT( J/180):SPRSAVS\$(C,F1),I: SYSM1,I-F:SPRSAVS\$(C,F3) ,I:SPRITEI,F,11,0:MOVSPR I,J #S NEXT:SPRITEF,F,15,,F:P
(Article Progr Main I SG 10 MP 20 FE 30 ED 40	5,96,0,0,0 <b>5 For Buck\$</b> e on page 42.) <b>7am 1: Pig\$ For Buck\$</b> — <b>Program</b> FAST:TRAP970:GRAPHIC1:GR APHIC0:GOTO580 GOSUB300:FORI=2TOP:MOVSP RI,200,125:NEXT:TI\$="000 000" SPRSAVS\$(5,F1),F:SYSM1,0 :MOVSPRF,24,88 FORI=2TOP:IFI=P1THEN50:E LSEJ=RND(F)*359+F:C=INT( J/180):SPRSAVS\$(C,F1),I: SYSM1,I-F:SPRSAVS\$(C,F3) ,I:SPRITEI,F,11,0:MOVSPR I,J #S NEXT:SPRITEF,F,15,,,,F:P OKE7680,F:I=BUMP(F1):I=B
(Article Progr Main I SG 10 MP 20 FE 30 ED 40	5,96,0,0,0 5 For Buck\$ e on page 42.) Tam 1: Pig\$ For Buck\$— Program FAST:TRAP970:GRAPHIC1:GR APHIC0:GOTO580 GOSUB300:FORI=2TOP:MOVSP RI,200,125:NEXT:TI\$="000 000" SPRSAVS\$(5,F1),F:SYSM1,0 :MOVSPRF,24,88 FORI=2TOP:IFI=P1THEN50:E LSEJ=RND(F)*359+F:C=INT( J/180):SPRSAVS\$(C,F1),I: SYSM1,I-F:SPRSAVS\$(C,F1),I: SYSM1,I-F:SPRSAVS\$(C,F3) ,I:SPRITEI,F,11,0:MOVSPR I,J #S NEXT:SPRITEF,F,15,,F:P OKE7680,F:I=BUMP(F1):I=B UMP(F) FORI=2TOP:IF(BUMP(F1)AND
(Article Progr Main I SG 10 MP 20 FE 30 ED 40 AM 50	5,96,0,0,0 <b>5</b> For Buck\$ e on page 42.) Tam 1: Pig\$ For Buck\$— Program FAST:TRAP970:GRAPHIC1:GR APHIC0:GOTO580 GOSUB300:FORI=2TOP:MOVSP RI,200,125:NEXT:TI\$="000 000" SPRSAVS\$(5,F1),F:SYSM1,0 :MOVSPRF,24,88 FORI=2TOP:IFI=P1THEN50:E LSEJ=RND(F)*359+F:C=INT( J/180):SPRSAVS\$(C,F1),I: SYSM1,I-F:
(Article Progr Main I SG 10 MP 20 FE 30 ED 40 AM 50	5,96,0,0,0 5 For Buck\$ e on page 42.) Tam 1: Pig\$ For Buck\$— Program FAST:TRAP970:GRAPHIC1:GR APHIC0:GOTO580 GOSUB300:FORI=2TOP:MOVSP RI,200,125:NEXT:TI\$="000 000" SPRSAVS\$(5,F1),F:SYSM1,0 :MOVSPRF,24,88 FORI=2TOP:IFI=P1THEN50:E LSEJ=RND(F)*359+F:C=INT( J/180):SPRSAVS\$(C,F1),I: SYSM1,I-F:SPRSAVS\$(C,F1),I: SYSM1,I-F:SPRSAVS\$(C,F3) ,I:SPRITEI,F,11,0:MOVSPR I,J #S NEXT:SPRITEF,F,15,,F:P OKE7680,F:I=BUMP(F1):I=B UMP(F) FORI=2TOP:IF(BUMP(F1)AND
(Article Progr Main I SG 10 MP 20 FE 30 ED 40 AM 50	5,96,0,0,0 5 For Buck\$ e on page 42.) Tam 1: Pig\$ For Buck\$— Program FAST:TRAP970:GRAPHIC1:GR APHIC0:GOTO580 GOSUB300:FORI=2TOP:MOVSP RI,200,125:NEXT:TI\$="000 000" SPRSAVS\$(5,F1),F:SYSM1,0 :MOVSPRF,24,88 FORI=2TOP:IFI=P1THEN50:E LSEJ=RND(F)*359+F:C=INT( J/180):SPRSAVS\$(C,F1),I: SYSM1,I-F:SPRSAVS\$(C,F1),I: SYSM1,I-F:SPRSAVS\$(C,F1),I: SYSM1,I-F:SPRSAVS\$(C,F3) ,I:SPRITEI,F,11,0:MOVSPR I,J #S NEXT:SPRITEF,F,15,.,F:P OKE7680,F:I=BUMP(F1):I=B UMP(F) FORI=2TOP:IF(BUMP(F1)ANDF F)OR((BUMP(F)ANDF)ANDP1> .)THEN310:ELSEIFI=P1THEN 90 IFRSPPOS(I,F) <y1thenc=f3< td=""></y1thenc=f3<>
(Article Progr Main I SG 10 MP 20 FE 30 ED 40 AM 50 PK 60	5,96,0,0,0 5 For Buck\$ e on page 42.) ram 1: Pig\$ For Buck\$— Program FAST:TRAP970:GRAPHIC1:GR APHIC0:GOTO580 GOSUB300:FORI=2TOP:MOVSP RI,200,125:NEXT:TI\$="000 000" SPRSAVS\$(5,F1),F:SYSM1,0 :MOVSPRF,24,88 FORI=2TOP:IFI=P1THEN50:E LSEJ=RND(F)*359+F:C=INT( J/180):SPRSAVS\$(C,F1),I: SYSM1,I-F:SP
(Article Progr Main I SG 10 MP 20 FE 30 ED 40 AM 50 PK 60	5,96,0,0,0 <b>5 For Buck\$</b> e on page 42.) <b>7am 1: Pig\$ For Buck\$</b> — <b>Program</b> FAST:TRAP970:GRAPHIC1:GR APHIC0:GOTO580 GOSUB300:FORI=2TOP:MOVSP RI,200,125:NEXT:TI\$="000 000" SPRSAVS\$(5,F1),F:SYSM1,0 :MOVSPRF,24,88 FORI=2TOP:IFI=P1THEN50:E LSEJ=RND(F)*359+F:C=INT( J/180):SPRSAVS\$(C,F1),I: SYSM1,I-F:SPRSAVS\$(C,F1),I: SYSM1,I-F:SPRSAVS\$(C,F3) ,I:SPRITEI,F,11,0:MOVSPR I,J #S NEXT:SPRITEF,F,15,,,F:P OKE7680,F:I=BUMP(F1):I=B UMP(F) FORI=2TOP:IF(BUMP(F1)AND F)OR((BUMP(F)ANDF)ANDP1> .)THEN310:ELSEIFI=P1THEN 90 IFRSPPOS(I,F) <y1thenc=f3 :GOTO100:ELSEIFRSPPOS(I, F)&gt;Y2THENC=F4:GOTO100:EL SEIFRSPPOS(I,.)&gt;X2THENC=</y1thenc=f3 
(Article Progr Main I SG 10 MP 20 FE 30 ED 40 AM 50 PK 60	5,96,0,0,0 <b>5 For Buck\$</b> e on page 42.) <b>7am 1: Pig\$ For Buck\$</b> — <b>Program</b> FAST:TRAP970:GRAPHIC1:GR APHIC0:GOTO580 GOSUB300:FORI=2TOP:MOVSP RI,200,125:NEXT:TI\$="000 000" SPRSAVS\$(5,F1),F:SYSM1,0 :MOVSPRF,24,88 FORI=2TOP:IFI=P1THEN50:E LSEJ=RND(F)*359+F:C=INT( J/180):SPRSAVS\$(C,F1),I: SYSM1,I-F:SPRSAVS\$(C,F1),I: SYSM1,I-F:SPRSAVS\$(C,F3) ,I:SPRITEI,F,11,0:MOVSPR I,J #S NEXT:SPRITEF,F,15,.,F:P OKE7680,F:I=BUMP(F1):I=B UMP(F) FORI=2TOP:IF(BUMP(F1)AND F)OR((BUMP(F)ANDF)ANDP1> .)THEN310:ELSEIFI=P1THEN 90 IFRSPPOS(I,F) <y1thenc=f3 :GOTO100:ELSEIFRSPPOS(I, F)&gt;Y2THENC=F4:GOTO100:EL SEIFRSPPOS(I,.)&gt;X2THENC= F1:GOTO100:ELSEIFRSPPOS(</y1thenc=f3 
(Article Progr Main I SG 10 MP 20 FE 30 ED 40 AM 50 PK 60	5,96,0,0,0 <b>5 For Buck\$</b> e on page 42.) <b>7am 1: Pig\$ For Buck\$</b> — <b>Program</b> FAST:TRAP970:GRAPHIC1:GR APHIC0:GOTO580 GOSUB300:FORI=2TOP:MOVSP RI,200,125:NEXT:TI\$="000 000" SPRSAVS\$(5,F1),F:SYSM1,0 :MOVSPRF,24,88 FORI=2TOP:IFI=P1THEN50:E LSEJ=RND(F)*359+F:C=INT( J/180):SPRSAVS\$(C,F1),I: SYSM1,I-F:SPRSAVS\$(C,F1),I: SYSM1,I-F:SPRSAVS\$(C,F3) ,I:SPRITEI,F,11,0:MOVSPR I,J #S NEXT:SPRITEF,F,15,,,F:P OKE7680,F:I=BUMP(F1):I=B UMP(F) FORI=2TOP:IF(BUMP(F1)AND F)OR((BUMP(F)ANDF)ANDP1> .)THEN310:ELSEIFI=P1THEN 90 IFRSPPOS(I,F) <y1thenc=f3 :GOTO100:ELSEIFRSPPOS(I, F)&gt;Y2THENC=F4:GOTO100:EL SEIFRSPPOS(I,.)&gt;X2THENC=</y1thenc=f3 
(Article Progr Main I SG 10 MP 20 FE 30 ED 40 AM 50 PK 60 BP 70	5,96,0,0,0 5 For Buck\$ e on page 42.) Tam 1: Pig\$ For Buck\$— Program FAST:TRAP970:GRAPHIC1:GR APHIC0:GOTO580 GOSUB300:FORI=2TOP:MOVSP RI,200,125:NEXT:TI\$="000 000" SPRSAVS\$(5,F1),F:SYSM1,0 :MOVSPRF,24,88 FORI=2TOP:IFI=P1THEN50:E LSEJ=RD1(F)*359+F:C=INT( J/180):SPRSAVS\$(C,F1),I: SYSM1,I-F:SP
(Article Progr Main I SG 10 MP 20 FE 30 ED 40 ED 40 AM 50 PK 60 BP 70 RB 80	5,96,0,0,0 5 For Buck\$ e on page 42.) Tam 1: Pig\$ For Buck\$— Program FAST:TRAP970:GRAPHIC1:GR APHIC0:GOTO580 GOSUB300:FORI=2TOP:MOVSP RI,200,125:NEXT:TI\$="000 000" SPRSAVS\$(5,F1),F:SYSM1,0 :MOVSPRF,24,88 FORI=2TOP:IFI=P1THEN50:E LSEJ=RND(F)*359+F:C=INT( J/180):SPRSAVS\$(C,F1),I: SYSM1,I-F:SPRSAVS\$(C,F1),I: SYSM1,I-F:SPRSAVS\$(C,F1),I: SYSM1,I-F:SPRSAVS\$(C,F3) ,I:SPRITEI,F,11,0:MOVSPR I,J #S NEXT:SPRITEF,F,15,.,,F:P OKE7680,F:I=BUMP(F1):I=B UMP(F) FORI=2TOP:IF(BUMP(F1)AND F)OR((BUMP(F)ANDF)ANDP1> .)THEN310:ELSEIFI=P1THEN 90 IFRSPPOS(I,F) <y1thenc=f3 :GOTO100:ELSEIFRSPPOS(I, F)&gt;Y2THENC=F4:GOTO100 :ELSEIFRSPOS(I,.)&lt;250RRSPO S(P1,.)&gt;344THEN370:ELSEI</y1thenc=f3 
(Article Progr Main I SG 10 MP 20 FE 30 ED 40 AM 50 PK 60 BP 70 RB 80 EX 90	5,96,0,0,0 5 For Buck\$ e on page 42.) Tam 1: Pig\$ For Buck\$— Program FAST:TRAP970:GRAPHIC1:GR APHIC0:GOTO580 GOSUB300:FORI=2TOP:MOVSP RI,200,125:NEXT:TI\$="000 000" SPRSAVS\$(5,F1),F:SYSM1,0 :MOVSPRF,24,88 FORI=2TOP:IFI=P1THEN50:E LSEJ=RND(F)*359+F:C=INT( J/180):SPRSAVS\$(C,F1),I: SYSM1,I-F:SPRSAVS\$(C,F1),I: SYSM1,I-F:SPRSAVS\$(C,F3) ,I:SPRITEI,F,11,0:MOVSPR I,J #S NEXT:SPRITEF,F,15,,,,F:P OKE7680,F:I=BUMP(F1):I=B UMP(F) FORI=2TOP:IF(BUMP(F1)AND F)OR((BUMP(F)ANDF)ANDF1> .)THEN310:ELSEIFI=P1THEN 90 IFRSPPOS(I,F) <y1thenc=f3 :GOTO100:ELSEIFRSPPOS(I, F)&gt;Y2THENC=F4:GOTO100 ELSEIFRSPOS(I,.)&gt;X2THENC= F1:GOTO100:ELSEIFRSPOS(I, F)&gt;25ORRSPOS(P1,.)&lt;25ORRSPPO S(P1,.)&gt;344THEN370:ELSE1 30 J=RND(F)*160+SM(C):IFJ&gt;</y1thenc=f3 
(Article Progr Main I SG 10 MP 20 FE 30 ED 40 ED 40 AM 50 PK 60 BP 70 RB 80 EX 90 BK 100	5,96,0,0,0 <b>5</b> For Buck\$ e on page 42.) Tam 1: Pig\$ For Buck\$— Program FAST:TRAP970:GRAPHIC1:GR APHIC0:GOTO580 GOSUB300:FORI=2TOP:MOVSP RI,200,125:NEXT:TI\$="000 000" SPRSAVS\$(5,F1),F:SYSM1,0 :MOVSPRF,24,88 FORI=2TOP:IFI=P1THEN50:E LSEJ=RND(F)*359+F:C=INT( J/180):SPRSAVS\$(C,F1),I: SYSM1,I-F:SPRSAVS\$(C,F1),I: SYSM1,I-F:SPRSAVS\$(C,F3) ,I:SPRITEI,F,11,0:MOVSPR I,J #\$ NEXT:SPRITEF,F,15,.,F:P OKE7680,F:I=BUMP(F1):I=B UMP(F) FORI=2TOP:IF(BUMP(F1)AND F)OR((BUMP(F)ANDF)ANDP1> .)THEN310:ELSEIFI=P1THEN 90 IFRSPPOS(I,F) <y1thenc=f3 :GOTO100:ELSEIFRSPPOS(I, F)&gt;Y2THENC=F4:GOTO100 GOTO130 IFRSPPOS(P1,.)&lt;25ORRSPPO S(P1,.)&gt;344THEN370:ELSE1 30 J J=RND(F)*160+SM(C):IFJ&gt; 360THENJ=J-360</y1thenc=f3 
(Article Progr Main I SG 10 MP 20 FE 30 ED 40 ED 40 AM 50 PK 60 BP 70 RB 80 EX 90 BK 100	5,96,0,0,0 5 For Buck\$ e on page 42.) Tam 1: Pig\$ For Buck\$— Program FAST:TRAP970:GRAPHIC1:GR APHIC0:GOTO580 GOSUB300:FORI=2TOP:MOVSP RI,200,125:NEXT:TI\$="000 000" SPRSAVS\$(5,F1),F:SYSM1,0 :MOVSPRF,24,88 FORI=2TOP:IFI=P1THEN50:E LSEJ=RND(F)*359+F:C=INT( J/180):SPRSAVS\$(C,F1),I: SYSM1,I-F:SPRSAVS\$(C,F1),I: SYSM1,I-F:SPRSAVS\$(C,F3) ,I:SPRITEI,F,11,0:MOVSPR I,J #S NEXT:SPRITEF,F,15,,,,F:P OKE7680,F:I=BUMP(F1):I=B UMP(F) FORI=2TOP:IF(BUMP(F1)AND F)OR((BUMP(F)ANDF)ANDF1> .)THEN310:ELSEIFI=P1THEN 90 IFRSPPOS(I,F) <y1thenc=f3 :GOTO100:ELSEIFRSPPOS(I, F)&gt;Y2THENC=F4:GOTO100 ELSEIFRSPOS(I,.)&gt;X2THENC= F1:GOTO100:ELSEIFRSPOS(I, F)&gt;25ORRSPOS(P1,.)&lt;25ORRSPPO S(P1,.)&gt;344THEN370:ELSE1 30 J=RND(F)*160+SM(C):IFJ&gt;</y1thenc=f3 

		S\$(C,F3),I:MOVSPRI,J #R
		ND(F)*F1+F
MF	120	IFRND(F)>F2THENSOUNDF1,
		2000,5,.,100,100,F3:SOU
		NDF,1300,12,.,758,19,F1
JQ	130	,370:GOTO130 J=JOY(F1)
RQ		J1=J:IFJ>.ANDJ<9THEN180
NY	140	:ELSEMOVSPRF, . # .: POKEM
		2,.:IFP1>.THENMOVSPRP1,
GQ	150	IFRND(F)>F2THENSOUNDF1,
		2000,5,.,100,100,F3:SOU
		NDF,2000,10,.,600,150,F
		1,220:IFL>10THENFS=RND(
-	100	F)*F3+F
FX FQ	16Ø 17Ø	IFJ>8THEN21Ø NEXT:GOTO6Ø
DC	180	IFRSPPOS(F,.)<240RRSPPO
DC	100	S(F,.)>344THENJ=O(J):IF
		RSPPOS(F,.)<400ANDRSPPO
		S(F,.)>25THENJ=3
XE	190	IFJ=.THEN60:ELSEMOVSPRF
		,A(J) #FS:POKEM2,F:IFP1
		>.THENMOVSPRP1,A(J) #FS
DR	200	SPRSAVS\$(J,.),F:SYSM1,.
		:SPRSAVS\$(J,F),F:NEXT:G
		отобø
DF	210	IFP1>.THEN270:ELSEJ=BUM
		P(F):IF(JANDF)<>FTHENNE
cs	220	XT:GOTO6Ø GOSUB28Ø:I=F1:C=RSPPOS(
00	220	F,.):J=RSPPOS(F,F)
EP	230	DOUNTILI>P:IF(ABS(C-RSP
	200	POS(I,.)) < 20) AND(ABS(J-
		RSPPOS(I,F))<20)THENBEG
		IN
HD	24Ø	P1=I:SOUND1,7000,40,.,4
		00,400,2,220:SPRSAVS\$(F
		,F1),P1:SYSM1,P1-F:SPRS
		AVS\$(F,F3),P1:MOVSPRI,C
AM	250	+26,J-5:EXIT:BEND I=I+F:LOOP
KH	260	I=BUMP(F):GOTO4Ø
HA	270	P1=.:GOTO40
HH	280	POKE7680, .: POKE7681, .: F
		ORI=1TO8:MOVSPRI,. #.:N
		EXT:RETURN
CS	290	PRINT " [HOME] [2] ":FORI=1
		TO4:READC, J, M\$:CHAR, C, J
		,M\$:NEXT:IFL=12THENCHAR
00	200	,31,6:SYS7937:RETURN
QC	300	J=P*2:X1=50+J:X2=290-J: Y1=65+J:Y2=190-J:RETURN
DH	310	
	010	56:SPRSAVS\$(5,2),F:VOL1
		5:SOUNDF1,9000,5,F,2000
		,900,F:FORI=1T080:NEXT:
		FORI=6T08:IFI=6THENSOUN
1.00		DF,9000,35,F,2000,200,0
HA	320	SPRSAVS\$(I,2),F:FORC=1T
		050:NEXTC, I:SOUNDF, 300,
MC	220	15, F, 200, 6: VOL3: SLEEPF
MG	330	IFOL=ØTHEN79Ø:ELSECHAR, 2*OL-F,23,"[6] ":CHAR,2
		*OL-F,24, "[6] ":OL=OL-F
		:GOTO3Ø
EG	340	FORI=1TOOL: CHAR, 2*I-1,2
		3, "[BLU]£": CHAR, 2*I-1,
		24, "{BLU} <":NEXT: RETURN
PP	35Ø	PRINT" [HOME] [RVS] [BLK]
		[4 SPACES]PIG\$ FOR BUCK
		\${8 SPACES }LEVEL: "; :PRI
		NTUSING"###";L;:PRINT"
AM	360	[3 SPACES][OFF]";
AM	200	CHAR, 10, 24: PRINT "[2]";: PRINTUSING "#\$#######.##"
		; BA; : PRINTTAB(24); : PRIN
		TUSING"######";PT;:PRIN
		TTAB(33); :PRINTUSING"##
		#### "; HS; : RETURN
BK	37Ø	GOSUB280:PS=100-TI/100:
		IFPS<60THENPS=60

HE	380	PT=PT+INT(PS):BA=BA+PS:
		IFP1 <> PTHENMOVSPRP1, RSP
		POS(P,.), RSPPOS(P,F):SP
		RITEP,.
GK	39Ø	SPRITEP,Ø:CHAR, 20,0,CHR
		\$(7)+"[RVS][PUR]PIG SOL
	100	D FOR "
RA	400	IFPS>60THENPT=PT+(10*L)
XA	410	IFPT>HSTHENHS=PT
DP	42Ø	PRINTUSING"\$##.##";PS;:
		PRINT"{OFF}";:SLEEP1:GC SUB350
ww	430	P=P-F:P1=Ø:IFP>1THENPOK
NA.	450	E2040,56:SPRSAVS\$(2,0),
		F: MOVSPRF, 24, 88:GOTO40
GE	440	L=L+F:IFL<5THEN450:ELSE
		IF (LANDF) AND (L<12) THENF
		S=F1:ELSEFS=F3:GOTO460
KS	450	GOSUB29Ø
HQ	46Ø	P=INT(BA/60):IFP>7THENP
		=7
AM	47Ø	PRINT " [HOME] "CHR\$ (27) "Q
		"" [RVS] [RED] YOU HAVE";:
		PRINTUSING"#\$#####.##";
		BA; :PRINT"; YOU MUST BUY "P" {LEFT } PIGS. ":BA=BA-
		P*(LEFT) PIGS. ":BA=BA- P*60:P=P+F:GOSUB360:SLE
		EP3
ХМ	480	I=INT(BA/25)
SR		IFI=ØOROL=4THEN560:ELSE
		PRINT" [HOME] "CHR\$(27)"Q
		"" [RVS] [RED] PAIRS OF PA
		NTS IN STORE={LEFT} "OS"
		{LEFT}; QTY. TO BUY?
		{OFF}";
PX	500	GETA\$:IFA\$<"Ø"ORA\$>"4"T
-		HEN500
FS	510	C=VAL(A\$)
GE	520	IFC> ITHENPRINT " {HOME } "C
		HR\$(27)"Q{RVS}YOU CAN'T
		AFFORD "C " {LEFT } PAIRS
		[SPACE ] OF PANTS I "; : SLEE
-	FOR	P1:GOTO49Ø
FE	530	IFOL+C>4THENPRINT" {HOME}"CHR\$(27)"Q{RVS}T
		HE LINE CAN'T HOLD"OL+C
		"{LEFT} PAIRS OF PANTS!
		"; : SLEEP1 :GOTO490
FX	540	
		{HOME } "CHR\$ (27) "Q{ RVS }S
		TORE DOESN'T HAVE "C"
		{LEFT } PAIRS OF PANTS!"
	-	;:SLEEP1:GOTO490
MR	550	
		S-C:GOSUB340:GOTO560
GH	560	GOSUB350:GOSUB300:GOTO2
AR	57Ø	Ø FORI=1TO8:SPRSAVI,S\$(I,
m	510	C):NEXT:RETURN
XA	580	COLORØ, 14:COLOR4, 6:SPRC
and the	The Second	OLOR11, 10:VOL3
MQ	59Ø	DIMF, J, J1, I, P1, C, F1, F2,
		F3,F4,S\$(8,3),M2,M1,F5,
		A(8),Y1,Y2,X1,X2,SM(4),
		O(8):SM(1)=15:SM(2)=195
		:SM(3)=105:SM(4)=285:F=
		:SM(3)=105:SM(4)=285:F= 1:F1=2:M1=7870:M2=7681:
DW	600	:SM(3)=105:SM(4)=285:F= 1:F1=2:M1=7870:M2=7681: F2=.5:F3=3:F4=4
RM	600	:SM(3)=105:SM(4)=285:F= 1:F1=2:M1=7870:M2=7681: F2=.5:F3=3:F4=4 FORI=2T08:A(I)=(I-F)*45
RM PX		:SM(3)=105:SM(4)=285:F= 1:F1=2:M1=7870:M2=7681: F2=.5:F3=3:F4=4 FORI=2T08:A(I)=(I-F)*45 :NEXT
		:SM(3)=105:SM(4)=285:F= 1:F1=2:M1=7870:M2=7681: F2=.5:F3=3:F4=4 FORI=2T08:A(I)=(I-F)*45
PX		:SM(3)=105:SM(4)=285:F= 1:F1=2:M1=7870:M2=7681: F2=.5:F3=3:F4=4 FORI=2TO8:A(I)=(I-F)*45 :NEXT FORI=2TO4:O(I)=3:O(I+4) =7:NEXT
PX	610	:SM(3)=105:SM(4)=285:F= 1:F1=2:M1=7870:M2=7681: F2=.5:F3=3:F4=4 FORI=2T08:A(I)=(I-F)*45 :NEXT FORI=2T04:O(I)=3:O(I+4) =7:NEXT BLOAD"PIG.SPR1":C=0:GOS UB570:BLOAD"PIG.SPR2":C
PX	610	:SM(3)=105:SM(4)=285:F= 1:F1=2:M1=7870:M2=7681: F2=.5:F3=3:F4=4 FORI=2T08:A(I)=(I-F)*45 :NEXT FORI=2T04:0(I)=3:O(I+4) =7:NEXT BLOAD"PIG.SPR1":C=0:GOS UB570:BLOAD"PIG.SPR2":C =F:GOSUB570:BLOAD"PIG.S
PX MD	61Ø 62Ø	:SM(3)=105:SM(4)=285:F= 1:F1=2:M1=7870:M2=7681: F2=.5:F3=3:F4=4 FORI=2T08:A(I)=(I-F)*45 :NEXT FORI=2T04:0(I)=3:0(I+4) =7:NEXT BLOAD"PIG.SPR1":C=0:GOS UB570:BLOAD"PIG.SPR2":C =F:GOSUB570:BLOAD"PIG.S PR3":C=2:GOSUB570
PX MD	610	:SM(3)=105:SM(4)=285:F= 1:F1=2:M1=7870:M2=7681: F2=.5:F3=3:F4=4 FORI=2TO8:A(I)=(I-F)*45 :NEXT FORI=2TO4:O(I)=3:O(I+4) =7:NEXT BLOAD "PIG.SPR1":C=0:GOS UB570:BLOAD "PIG.SPR2":C =F:GOSUB570:BLOAD"PIG.S PR3":C=2:GOSUB570 S\$(0,F1)=S\$(F,F1):S\$(0.
PX MD	61Ø 62Ø	:SM(3)=105:SM(4)=285:F= 1:F1=2:M1=7870:M2=7681: F2=.5:F3=3:F4=4 FORI=2TO8:A(I)=(I-F)*45 :NEXT FORI=2TO4:O(I)=3:O(I+4) =7:NEXT BLOAD"PIG.SPR1":C=0:GOS UB570:BLOAD"PIG.SPR2":C =F:GOSUB570:BLOAD"PIG.S PR3":C=2:GOSUB570 S\$(0,F1)=S\$(F,F1):S\$(0, F3)=S\$(F1,F1):S\$(F,F1)=
PX MD	61Ø 62Ø	:SM(3)=105:SM(4)=285:F= 1:F1=2:M1=7870:M2=7681: F2=.5:F3=3:F4=4 FORI=2TO8:A(I)=(I-F)*45 :NEXT FORI=2TO4:O(I)=3:O(I+4) =7:NEXT BLOAD "PIG.SPR1":C=0:GOS UB570:BLOAD "PIG.SPR2":C =F:GOSUB570:BLOAD"PIG.S PR3":C=2:GOSUB570 S\$(0,F1)=S\$(F,F1):S\$(0, F3)=S\$(F1,F1):S\$(F,F1)= S\$(F3,F1):S\$(F,F3)=S\$(4
PX MD XK	61Ø 62Ø 63Ø	:SM(3)=105:SM(4)=285:F= 1:F1=2:M1=7870:M2=7681: F2=.5:F3=3:F4=4 FORI=2TO8:A(I)=(I-F)*45 :NEXT FORI=2TO4:O(I)=3:O(I+4) =7:NEXT BLOAD"PIG.SPR1":C=0:GOS UB570:BLOAD"PIG.SPR2":C =F:GOSUB570:BLOAD"PIG.S PR3":C=2:GOSUB570 S\$(0,F1)=S\$(F,F1):S\$(0, F3)=S\$(F1,F1):S\$(F,F1)= S\$(F3,F1):S\$(F,F3)=S\$(4,F1)
PX MD XK	61Ø 62Ø	:SM(3)=105:SM(4)=285:F= 1:F1=2:M1=7870:M2=7681: F2=.5:F3=3:F4=4 FORI=2TO8:A(I)=(I-F)*45 :NEXT FORI=2TO4:O(I)=3:O(I+4) =7:NEXT BLOAD"PIG.SPR1":C=0:GOS UB570:BLOAD"PIG.SPR2":C =F:GOSUB570:BLOAD"PIG.S PR3":C=2:GOSUB570 S\$(0,F1)=S\$(F,F1):S\$(0, F3)=S\$(F1,F1):S\$(F,F1)= S\$(F3,F1):S\$(F,F3)=S\$(4 ,F1)

6         (2 SPACES)[OFF][0           15         650 IFPEEK(260)=28 THEN700; ELSEBANK14         (2 SPACES)[OFF][1           16         660 FORI=0703; READC:POKE250; HI, C:HEXT; FOKE195, 8:POK         (2 SPACES)[OFF][1           17         660 FORI=0707; READI:POKE122; B8+C*0*1, JL:HEXT; GTOGE06; B8+C*0*1, JL:HEXT; GTOGE06; HI = 1703; FORJ=1TO6; IFI = 3AADJ=67HEM720; ELSEPRI mT*B*TAB(39)"B*; TAB(39)"C;         CF 900 DATA2, 7, "[Kvs] [0           76         69 FORI=1TO3; FORJ=1TO6; IFI = 3AADJ=67HEM720; ELSEPRI mT*B*TAB(39)"B*; TAB(39)"C;         K6 910 DATA22, 7, "[Kvs] S7, 730 RET           77         710 FORI=1TO3; FORJ=1TO6; IFI = 3AADJ=67HEM720; ELSEPRI mT*B*TAB(39)"B*; TAB(39)"C;         K6 910 DATA22, 7, "[Kvs] S7, 730 RET           73         730 RET         (3 SPACES)[ACT. T         SPACES]FARESENT [3 SPACES]SACRE           77         FR 760 PRINT "(RED)[S10 04][K3]CFF]"TAB [53] S SPACES]SACCR. [5 SPACES]CACR. [5 SPACES						
HS 650 IFPEEK (2604)=28THEN708: ELSEANKIA KM 660 FORL=0T03:READC:POKE250 HC 760 AKK15:POKE264.26 KD 660 READC:IFC=-ITHEN700 HC 760 AKK15:POKE264.26 KD 660 READC:IFC=-ITHEN700 HC 760 AKK15:POKE264.26 SH205 POKE264.26 L=1:PT-0:IDS-N12CLEFT] GR 760 S=2:P=3:OL-4:OS-4:FE3-2: L=1:PT-0:IDS-N12:DS-1106.IFI HC 710 FORL=IT03:FORL=1T06.IFI HC 710 FORL=1T03:FORL=1T06.IFI HC 710 FORL=1T03:FORL=1T06.IFI HC 710 FORL=1T03:FORL=1T06.IFI HC 710 FORL=1T03:FORL=1T06.IFI HC 700 FORL=1T08:SPRITEX.0:INEX HC 7						{DOWN } { 3 LEFT }U{R { 2 SPACES } OFF TO
KM 668 FORL=0703:READC:POKE259 H1 (C:REXT:POKE195.6:POK E196,.:SYS7994       [OFF][DOWN][2 LEFT]XK" 34,11, "U[DOWN][2 E196,.:SYS7994         KD 668 FEADC:IFC=-1THEN708 JM 699 FORL=0703:READL:POKE122 884-C*841.J.NEXT:GOTO688 JX 706 S=21P=3:01=4:058-4:FSE (ICF][DOWN][2 LEFT]XK" "IL[DOWN][2 LEFT]XK" "IL[DOWN][2 LEFT]XK" "IL[DOWN][2 LEFT]XK" "IL[DOWN][2 LEFT]XK" "IL[DOWN][2 LEFT]XK" "IL[DOWN][2 LEFT]XK" "IL[DOWN][2 LEFT]XK" "IL[DOWN][2 LEFT]XK" "IL[COWN][2 LEFT]XK" [IDOWN][2 LEFT] [IDOWN][2 LEFT]] [IDOWN][2 LEFT] [IDOWN][2 LEFT]] [IDOWN][2 LEFT]	HS	65Ø	And a second			{3 LEFT }JXK", 26,1
E196,.:SYS7994       JK"         PH 678 BANK15:PORCEG44,28       CF 968 DATA3,7," [RVS] [0         KD 668 PEADC:IFC=-1THEN786       GE 968 DATA3,7," [RVS] [0         M 698 PCME-H.J.NEXT:GOTO688       JX 708 S=21P=3:0L=4:0G=4:FE         JX 708 S=21P=3:0L=4:0G=4:FE       [OFF][M)[2 LEFT] XK"         I = IPT=60:HA=6:PRINT"       [CF 968 DATA2,7," [RVS]         I = IPT=60:HA=6:PRINT"       [CF 968 DATA2,7," [RVS]         I = SANDA=6THENT20:ELSEPRI       [RVS] [0FF][K]         ST 30 NEXT       ST 30 NEXT         ST 30 NEXT       ST 30 NEXT         FA 768 PRINT "(RED]F10 # 9[RVS]       [S FACES]FARESENT         [6 SPACES]FARESENT       [3 LEFT] [JX RVS] [1 [2 SPACES]HOF] [1         [7 768 PRINT "(RED]F10 # 9[RVS]       [S SPACES]GORE [1         [6 SPACES]FARESENT       [3 LEFT] [COWN] [1 LEFT]         [7 768 PRINT "(RED]F10 # 9[RVS]       [2 LEFT] [KVS] [2 SPACES][COFF] [1         [7 768 PRINT "(RED]F10 MS] [LEFT]       [3 LEFT] [RVS] [2 SPACES][OFF] [1         [8 768 PAR:A, 5, 9, "[RVS] [PUR]       [3 LEFT] [RVS] [2 SPACES][OFF] [1         [9 768 PAR:A, 5, 9, "[RVS] [PUR]       [2 LEFT] [RVS] [2 SPACES][OFF] [1         [1 DOWN] [LEFT]       [1 DOWN] [1 LEFT] [1 [VS] [1 [2 SPACES] [PUT] [NS] [2 SPACES] [OFF] [1         [1 DOWN] [LEFT] [NS] [2 SPACES] [OFF] [1       [2 LEFT] [RVS] [2 SPACES] [OFF] [1	км	66Ø	FORI =ØTO3:READC:POKE25Ø	1		[OFF] [DOWN] [2 LEF
PH 678 BANK15:POKE2664,28 KK 0660 FRDC:IFC=-ITHEN700 JM 690 FORI=GTO7:READJ:POKEL22 886+C18+I.J.NEXT:GOTO64.PSE-21 I.G.PIPT06JBA-69:PRINT" I.G.PIPT06JBA-69:PRINT" I.G.PIPT06JBA-69:PRINT" I.G.PIPT06JBA-69:PRINT" PC 710 FORI=IT03:FORJ=IT06.IFI = 3AND0-67HEN720:fLSEPRIT KT 950 FORX=T1F14:A7HENPENINT" TAB(39)"C; S7 30 NEXT ST 730 NEXT TAB(39)"C; S7 30 NEXT ST 740 PRINT"(RED)[10 09] [RVS] E5§[3 SPACES]INGH FF 760 PRINT"(RED)[10 09] [RVS] E5§[3 SPACES]INGH [1 SPACES]INGH [1 SPACES]INGE SF 313 SPACES]ACT. I.S SPACES]INGH [2 SPACES]INGH [3 SPACES]INGH [1 SPACES]SCORE [3 SPACES]INGH [3 SPACES]INGH [4 LEFT]IKX' [2 SPACES]INGH [3 SPACES]INGH [3 SPACES]INGH [3 SPACES]INGH [3 SPACES]INGH [3 SPACES]INGH [3 SPACES]INGH [3 SPACES]INGH [4 LEFT]IKX' [2 SPACES]INGH [3 SPACES]INGH [3 SPACES]INGH [3 SPACES]INGH [4 LEFT]IKX' [2 SPACES]INGH [3 SPACES]INGH [3 SPACES]INGH [4 SPACES]INGH [4 SPACES]INGH [4 SPACES]INGH [4 SPACES]INGH [4 SPACES]INGH [5 SPACES]INGH [5 SPACES]INGH [5 SPACES]INGH [5 SPACES]INGH [5 SPACES]INGH [5 SPACES]INGH [5 SPACES]INGH [5				1		
JM 698 FORI=8T07; READJ: POKEL 22 886-C18H J, JN 288 S=21P-3: IOL=4:OS=4:FS=2: ICT 1970; IBA-80 PERINT" (CLR] [DOWN] [23:0+************************************	PH	67Ø	BANK15:POKE2604,28	CF	900	DATA9.7. "[RVS] [0
88+C+0+1, J.NEXT:GOTG680         TGPF]", 32,5, "U[R           JX 760         52:1P=3:0L=4:0S=4:PE3           L=1PT%0:BA=0:PRINT"         GPF][DOWN][2:DF]"           CLR][DOWN][2:2O*******Q*         GPF][DOWN][2:DF]"           PC 718 FORT=ITG3:FORJ=1TG6:IFT         =3AND-6-HENT220:ELSEPRI           mT"B*TA8(39)"E';         SZ 720 NEXT:IFI<>3THENPRINT"Q*           TA40 PRINT"(*******Q*****************************						
$ \begin{array}{c} JX 769 & S=2:P=3:10L=4:OS=4:FS=2:\\ I & IP=6:JA=6:PRINT' \\ (CLR] [DOWN] [2:00+1] [2:00$	JM	690		00		[OFF]", 32,5, "U{R
<pre>[CLR][DOWN][22[0*******] *****************************</pre>	JX	7ØØ	S=2:P=3:OL=4:OS=4:FS=2:			[OFF] [DOWN] [2 LEF
• • • • • • • • • • • • • • • • • • •				105.0		
************************************			*Q*********Q********	KG	910	
- 3AND3-6THEN720: ELSEPRI N" "TAB (39)" "", X5 720 NEXT: 1FI     CDOWN ] (2 LEFT] [XVS] [2 S       X5 720 NEXT: 1FI     STHENPRINT "Q" TAB (39)" ", X5 730 NEXT     COF ] [XVS] [2 SPACES] [DOWN] 3 LEFT] [3 SPACES (DOWN] [2 LEFT] JXK PF 760 PRINT "(RED] [10 (4) [RVS] (5 SPACES] PRESENT [3 SPACES] HGH [5 SPACES] PRESENT [3 SPACES] HGH [2 SPACES] [OFF] ". [5 SPACES] CORE [5 SPACES] SCORE [5 SPACES]			*******Q";			[2 SPACES][OFF]I[
NT"B "TAB (39) "B", TAB (39) "B', TAB (39) "B', TAB (39) "B', TAB (39) "B', TAB (39	PC	710		-10		
TAB (39) "Q";       COF JK", 34, 12, "24         SX 730 NEXT       [2 SPACES] LOWN]         FX 760 PRINT "(RED) § 10 @ § (RVS)       [3 LEFT] [3 SPACES]         FX 760 PRINT "(RED) § 10 @ § (RVS)       [5 SPACES] SPRSENT         [3 SPACES] PRESENT       [3 SPACES] COFP] "R         [3 SPACES] COFP] "R       [3 SPACES] COFP] "R         [5 SPACES] SCORE       [2 LEFT] ZK (RVS) [         [5 SPACES] SCORE       [3 LEFT] (LEFT] []         [5 SPACES] SCORE       [2 LEFT] []         [3 DOWN] Q DOWN] [LEFT]       [3 SPACES] [OVF] ".         [4 SPACES] SCORE       [2 LEFT] []         [5 SPACES] SCORE       [2 LEFT] []         [5 SPACES] SCORE       [2 LEFT] []         [5 SPACES] SCORE       [2 LEFT] []         [3 DOWN] Q [DOWN] [LEFT]       [1 DOWN] []         [1 DOWN] [LEFT]       [2 SPACES] [OFF] ".         [2 SPACES] [OFF] ".       [2 SPACES] [OFF] ".         [3 B00 POK2208, 0:GETKETA\$: IFA\$       [0 FF] [] [DOWN] [] LEFT] [] [] [] [] [] [] [] [] [] [] [] [] []						{OFF}K",19,13, "AI
<pre>SX 736 NEXT 2 SH 746 PRINT "0*******0 "; HP 756 FORX=1TOG:SPRITEX,0:NEX T FA 766 PRINT "(RED] §10 @3 (RVS)</pre>	xs	720		- 12		
SH 740 PRINT "Q************************************	sx	730				
",       PF 920 DATA1,2,"[RVS] (C         HP 756 FORX=1TOB:SPRITEX,0:NEX T       PF 920 DATA1,2,"[RVS] (C         FA 766 PRINT" [RED]\$10 09 [RVS] §53[3 SPACES]BASK [3 SPACES]HOFF]", [3 SPACES]CORE [0 [2 SPACES]CORE [0 [2 SPACES]CORE [5 SPACES]SCORE [5 SPACES]CORE][6 FP]", [6 CWN][LEFT] [1 COWN][LEFT] [5 CWN][C DWN] [1 LEFT] [0 OWN][LEFT]]       [2 LEFT][XV]][0 FP]][TOWN][3 LEFT]] [2 SPACES][0 FP]", [2 SPACES][0 FP]", [2 SPACES][0 FP]", [2 SPACES][0 FP]", [2 SPACES][0 FP]", [2 SPACES][0 FP]]"         BJ 800 POKE2080,8 GETKEYAS:1FAS (> "Y"THEMPRINT"[CL]] [2 SPACES][0 FP]]", [2 C, 0: NEXT: END P 010 [FBA:HSTHENHS=BA M0 020 FAST:GOTO700 QE 830 DATA6, 2,6, 2,45, 2,55, 2,31, 2,31, 02, 102, 122, 122, 126, 126, 126, 126, 126, 12			PRINT "0**********			[3 LEFT][3 SPACES
<pre>HP 750 FORX=1T08:SPRITEX,Ø:NEX T FA 760 PRINT "[RED] {10 @ {] (RVS] K53[3 SPACES]BANK [6 SPACES]PRESENT [3 SPACES]CPRESENT [2 SPACES]COFF]"; [3 SPACES]COFF]"; FK 770 PRINT "[RED] {K3[OFF] "TAB (9) " (RVS] {K3[OFF] "TAB (100MN] {LEFT] [100MN] {LEFT] [100MN] {LEFT] [100MN] {LEFT] [2 SPACES] SCORE [2 SPACES] SCORE [2 SPACES] {COPH [100ME] [3 DOWN] {LEFT] [100MN] {LEFT]</pre>				PF	920	
T T T T T T T T T T T T T T	HP	750			220	[DOWN][2 LEFT]K",
Image: Sigilar Spaces jewes spaces jewes spaces jewes spaces jewes jewe			T	14		UI (DOWN) (2 LEFT)Z
16       SPACES   PRESENT         [3       SPACES   IGFF]         [3       SPACES   OFF] ";         [4]       SPACES   OFF] ";         [5]       SPACES   OFF] ";         [6]       SPACES   OFF] ";         [6]       SPACES   OFF] ";         [7]       SPACES   SCORE         [9]       "[NVS] [K3] (OFF] "TAB         [9]       [NVS] [K3] (OFF] "TAB         [9]       "[NVS] [K3] (OFF] "TAB         [5]       SPACES ] SCORE         [5]       SPACES ] SCORE         [5]       SPACES ] SCORE         [6]       SPACES ] SCORE         [7]       SPACES ] SCORE         [8]       SPACES ] SCORE         [1]       SDWN [0 [DOWN] [ LEFT] ]         [1]       SOWN [0 [DOWN] [ LEFT] ]         [1]       SOWN [0 [DOWN] [ LEFT] ]         [2]       SPACES ] FLOY         [3]       SET [ NVS] [ CB         [4]       SPACES ] FLOY         [5]       SOB OFK2080, 60 (GETKEYAS: IFAS         [6]       SPACES ] FLOY       [ SPACES ] COFF] T         [6]       SPACES ] FLOY       [ SPACES ] COFF] T         [6]       SPACES ] FLOY       [ SPACES ] COFF] T         [6	FA	76Ø		-		3 LEFT JX [RVS] 1
<pre>[3 SPACES   I GPF ]"; [2 SPACES ] COFF ]"; [3 SPACES ] SCACE; [5 SPACES ] SCACE; [6 SPACES ] SCACE; [6 SPACES ] SCACE; [7 760 PINT" (RED ] K 3] "TAB (9)" [1 RVS ] K 3] (OFF ] (I DOWN) [2 LEFT ] [NVS] [2 [2 SPACES] [OFF]"; [1 DOWN] (LEFT] [DOWN] [1 LEFT] [DOWN] (LEFT] ";; [1 GOSUB 350 ; RESTORE880 ; GCS; [1 DOWN] (LEFT] [DOWN] [2 SPACES ] END OF GAME1 [2 SPACES ] [OFF] " [2 SPACES ] [OFF] [] [2 SPACES ] [OFF] " [2 SPACES ] [OFF] " [2 SPACES ] [OFF] " [2 SPACES ] [OFF] [] [2 SPACES ] [OFF] [] [2 SPACES ] [OFF] [] [2 SPACES ] [OFF] [] [3 SPACES ] [OFF] [] [2 LEFT] [RVS ] [OFF] [] [2 LEFT] [RVS ] [OFF] [] [3 SPACES ] [OFF] []</pre>				1.4		30,5, "U[RVS][2 SP
FK 776       FRINT" (RED) [K3] (OFF) "TAB (9)" [RVS] [K3] (OFF) [RVS] [E5] (3 SPACES) ACCT. [5 SPACES] SCORE (OFF)"; [5 SPACES] SCORE (OFF)"; [6 SPACES] SCORE (OFF)"; [7 766 PRINT" (RED) [K3] TAB (9)" [1 RVS] [K3] (OFF) [RVS] [2 LEFT] [RVS] (DFN] [2 LEFT] [RVS] (DFN] [2 LEFT] [RVS] (DFN] [2 DOWN] (LEFT] [DOWN] [1 LEFT] [DOWN] (LEFT] ";: [7 GOSUB350 : RESTORE800 : GOS UB290 : GOSUB290 : SLOW: GOS UB290 : GOSUB290 : SLOW: GOS UB340 : GOTO20       PH 930       DATA35,5,"A1[DOWN] (2 LEFT] [2 DOWN] (2 LEFT] [RVS] (2 SPACES] [OFF] "; [2 DOWN] (1 LEFT] ";: [7 GOSUB350 : RESTORE800 : GOS UB290 : GOSUB290 : SLOW: GOS UB340 : GOTO20       [9 H 930       DATA35,5,"A1[DOWN] (2 LEFT] [2 DOWN] (3 LEFT] [RVS] (2 SPACES] [OFF] "; [2 SPACES] END OF GAME1 [2 SPACES] END OF GAME1 [2 SPACES] [OFF] "; [2 SPACES] [OFF] [1] [DOW [2 LEFT] [RVS] [2 LEFT] [RVS] [2 SPACES] [OFF] [1] [DOWN] [3 LEFT] [RVS] [2 SPACES] [OFF] [1] [DOWN] [3 LEFT] [RVS] [0FF] [1] [DOW [2 LEFT] [RVS] [2 SPACES] [0FF] [1] [DOW [2 LEFT] [RVS] [2 SPACES] [0FF] [1] [DOW [3 SPACES] [0FF] [1] [DOW [3 SPACES] [0FF] [1] [DOWN] [3 LEFT] [RVS] [2 SPACES] [0FF] [1] [DOWN] [3 LEFT] [RVS] [2 SPACES] [0FF] [1] [DOWN] [2 LEFT] [RVS] [2 SPACES] [0FF] [1] [2 SPACES] [0FF] [2 SPACES] [0			[3 SPACES ]HIGH			
<ul> <li>A. T. (1000) (120</li></ul>	PK	770				[3 LEFT] [OFF] JK",
§53[3 SPACES]ACCT.       [2 LEFT][KVS] (OF         [5 SPACES]SCORE       [9 930 DATA35,5, "AI[DOWN]         [5 SPACES]SCORE       [9 930 DATA32,5,","AI[DOWN]         [5 SPACES]SCORE       [0FF]";         [1 S PACES]SCORE       [0FF]";         [2 LEFT][KVS] (OFF]       [1 DOWN] (LEFT]         [3 DOWN]0[DOWN] (LEFT]       [1 DOWN] (2 LEFT]         [1 DOWN]1[LEFT]       [1 DOWN] (2 LEFT]         [2 DOWN]1[LEFT]       [1 DOWN] (3 LEFT]         [3 DOWN]0[ODWN] (LEFT]       [1 DOWN] (3 LEFT]         [3 DOWN]0[ODWN] (LEFT]       [2 SPACES] (OFF]";         [3 B060 PORE208,0:GETKEYAS; IFAS       [2 SPACES] (OFF]";         [3 B060 PORE208,0:GETKEYAS; IFAS       [3 CFF]1[DOWN] (2 LEFT]         [4 CGN]"; :FORC=1T08:SPRIT       [2 SPACES] (OFF]";         [5 J0 MATA6,208,0,48,28,102,1       [3 CFF]1[DOWN] (3 LEFT]](NS]         [6 B0 DATA6,208,0,48,28,102,1       [0 OVN] (2 SPACES] (OFF]T]         [2 126,60,255,255,255,255,255,255,255,255,255,25	FK	110		1.00		"AI [DOWN ] [LEFT ]S [
<pre>     [2 SPACES ] SCORE (OFF)";     [7 K3 @ PRINT "(RED] &amp; K3 "TAB (9)"     [7 K3 @ PRINT "(RED] &amp; K3 "TAB (9)"     [7 K3 @ PRINT "(RED] &amp; K3 "TAB (9)"     [7 K3 @ PRINT "(RED] &amp; K3 "TAB (9)"     [7 K3 @ PRINT "(RED] &amp; K3 "TAB (9)"     [7 K3 @ PRINT "(RED] &amp; K3 "TAB (9)"     [7 K3 @ PRINT "(RED] &amp; K3 "TAB (9)"     [7 K3 @ PRINT "(RED] &amp; K3 "TAB (9)"     [7 K3 @ PRINT "(RED] &amp; K3 "TAB (9)"     [7 K3 @ PRINT "(RED] &amp; K3 "TAB (9)"     [7 K3 @ PRINT "(RED] &amp; K3 "TAB (9)"     [7 K3 [ OFF] [ HOME]     [1 DOWN] (1 LEFT] [ DOWN]     [1 LEFT] &amp; [DOWN] (1 LEFT] [ TOWN]     [2 SPACES] (DOFN &amp; GAME1     [2 SPACES] (DOFF] "     [2 SPACES] (DOFF] M     [2 SPACES] (DFF] M     [2 LEFT] (RVS] (2 SPACES] (DFF] M     [2 SPACES] (DFF] M     [2 LEFT] (RVS] (2 SPACES</pre>			\$53 [3 SPACES ]ACCT .	PH	930	
DK 780       PRINT "(RED) & [K3] "TAB (9)" [RVS) & [K3] (OFF) [(HOME])       [2 SPACES] (OFF) I[         [3 DOWN] (2 [DOWN] (1 [LEFT] )       [3 DOWN] (2 [LEFT] ]       [3 LEFT] (RVS) [2 SPACES] (OFF) I[         [1 DOWN] (1 [LEFT] )       [0 OWN] (1 [LEFT] )       [3 LEFT] (RVS) [2 SPACES] (OFF) I[         [1 DOWN] (1 [LEFT] )       [1 DOWN] (1 [LEFT] )       [3 LEFT] (RVS] [2 SPACES] [0 OFF] I[         [2 SPACES] END OF GAME1       [2 SPACES] [0 OFF] M       [2 SPACES] [0 OFF] I[         [2 SPACES] END OF GAME1       [2 SPACES] [0 OFF] M       [2 SPACES] [0 OFF] I[         [2 SPACES] [0 OFF] M       [2 SPACES] [0 OFF] M       [2 SPACES] [0 OFF] I[         [2 SPACES] [0 OFF] M       [2 SPACES] [0 OFF] M       [2 SPACES] [0 OFF] I[         [2 SPACES] [0 OFF] M       [2 SPACES] [0 OFF] M       [2 SPACES] [0 OFF] M         [2 SPACES] [0 OFF] M       [2 SPACES] [0 OFF] M       [2 SPACES] [0 OFF] M         [3 SPACES] [0 OFF] M       [2 SPACES] [0 OFF] M       [2 SPACES] [0 OFF] M         [4 SPB 0 DATA0, 208, 0, 48, 28, 102, 1       [0 OFF] I [D OWN] [3 LEFT] JI         [2 3 1, 231, 231, 231, 231, 231, 231, 231						{2 LEFT ]XK",9,14,
<pre>[3 DOWN](LEFT](DOWN)(LEFT] [DOWN](LEFT](DOWN)(LEFT] [DOWN](LEFT](DOWN)(LEFT]"; GOSUB350;RESTORE880;GOS UB290;GOSUB290;SLOW;GOS UB390;GOSUB290;SLOW;GOS UB390;GOSUB290;SLOW;GOS UB390;GOSUB290;SLOW;GOS UB390;GOSUB290;SLOW;GOS UB390;GOSUB290;SLOW;GOS (2 SPACES](OFF]" [2 SPACES]END OF GAME1 [2 SPACES][OFF]" BJ 800 POKE208,0:GETKEYA\$;IFA\$ (3 CWN](3 LEFT][RVS][2 SE C,0:NEXT:END [GRN]";FORC=1T08:SPRIT EC,0:NEXT:END PP 810 IFBA+HSTHENHS=BA MQ 820 FAST:GOTO700 GE 830 DATA0,208,0,48,28,102,1 02,102,126,126,126,126,126,126,126,126,126,12</pre>	DK	78Ø	PRINT" [RED] [K] "TAB(9)"			
[ JOWN] [LEFT]       [ OPF] [S [DOWN] [3 LEFT]         [ LEFT] [ DOWN] [LEFT] ";;       [ GOSUB2350; RESTORE880; GOS         [ UB296] GOSUB230; SLOW:GOS       [ UB296] GOSUB230; SLOW:GOS         [ UB296] GOSUB230; SLOW:GOS       [ 2 SPACES] [OFF]",         [ UB340] GOTO20       [ 2 SPACES] [OFF]",         [ 2 SPACES] PLAY AGAIN?       [ 2 SPACES] [OFF]"         [ 2 SPACES] [OFF]"       [ DOWN] [ 2 LEFT] [RVS] [ 2 LEFT] [RVS] [ 2 SPACES] [OFF] [         [ 3 800] POKE208, 0; GETKEYAŞ: IFAŞ       [ OPF] [ DOWN] [ 3 LEFT] [ DOWN] [ 3 LEFT] [ DOWN] [ 3 LEFT] [ RVS] [ 0FF] I [ DOWN] [ 3 LEFT] [ RVS] [ 0F				1.11		
<pre>{LEFT} {DOWN}{LEFT} ";; GOSUB35Ø:RESTORE880:GOS UB296:GOSUB290:SLOW:GOS UB340:GOTO20 EA 790 CHAR,5,9," [RVS]{PUR} {2 SPACES}[CFF]" UB340:GOTO20 EA 790 CHAR,5,9," [RVS]{PUR} {2 SPACES}[CFF]" UB340:GOTO20 EA 790 CHAR,5,9," [RVS]{PUR} {2 SPACES}[CFF]" BJ 800 POKE208,0:GETKEYAŞ:IFAŞ ~*"Y"HENPRINT"{CLR} GGN]";:FORC=1T08:SPRIT EC,0:NEXT:END PP 810 IFBA-HSTHENHS=BA MQ 820 FAST:GOTO700 QE 830 DATA0,208,0:48,28,102,1 02,102,126,126,126,126, 126,66,255,255,231,231, 231,231,231,0 BP 840 DATA65,0,131,199,255,25 55 KF 850 DATA74,255,127,127,63,6 3,31,71,75,255,254,254,254,254,255,255,255,255,25</pre>				-		[OFF]S[DOWN][3 LE
UB290:GOSUB290:SLOW:GOS         UB340:GOTO20         EA 790 CHAR,5,9," [RVS] [PUR]         [2 SPACES]END OF GAME1         [2 SPACES]END OF GAME1         [2 SPACES]END AGAIN?         [2 SPACES][OFF]"         BJ 800 POKE208,0:GETKEYA\$:IFA\$         c>""THEMPRINT"(CLR)         [GRN]"::FORC=1T08:SPRIT         EC,0:NEXT:END         PP 810 IFBA>HSTHENHS=BA         MO 820 FAST:GOTO700         QE 830 DATA0,208,0,48,28,102,1         02.102,126,126,126,126,126,126,126,126,126,12			{LEFT } {DOWN } [LEFT ] ";:			
UB340:GOTO20       "[RVS] [OF]I[DOW         EA 790 CHAR, 5, 9, "[RVS][PUR]       [2 SPACES]END OF GAMEI       [2 SPACES]END OF GAMEI         [2 SPACES]END A GAAIN?       [0FF]I[DOWN][2 LEFT][RVS][2 SPACES][OFF]"         BJ 800 POKE208, 0:GETKEYAS:IFAS       [DOWN][3 LEFT][RVS]         CS Y"THENPRINT"[CLR]       [DOWN][3 LEFT][RVS][2 SPACES][OFF]K"         [CRN]"::PORC=1TO8:SPRIT       [2 CFT][DOWN][3 LEFT][RVS][2 SPACES][OFF]K"         PP 810 IFBA>HSTHENHS=BA       [RVS][0FF]I[DOWN][3 LEFT][RVS][2 SPACES][0FF]K"         MQ 820 FAST:GOTO700       [RVS][2 SPACES][0FF]K"         QE 830 DATA0,208,0,48,28,102,1       [OFF]I[DOWN][3 LEFT][XK"         Q2,102,126,126,126,126,126,126,126,126,126,12				101		
IAN       7.90       CLIN, 5.97			UB340:GOTO20	- 1.		"[RVS] [OFF]I[DOW
12       SPACES } DLAY AGAIN?         12       SPACES } DLAY AGAIN?         12       SPACES } DAYA AGAIN?         12       SPACES } OFF J*         BJ       800         POKE208,0:GETKEYAS:IFAS         CRN **; FORC=1T08:SPRIT         EC,0:NEXT:END         PP 810       IFBA>HSTHENHS=BA         MQ 820       FAST:GOTO700         QE       830 DATA0, 208,0,48,28,102,1         02: 102,126,126,126,126,126,126,126,126,126,12	EA	79Ø		-		
<pre>[2 SPACES][OFF]" BJ 800 POKE208,0:GETKEYA\$:IFA\$</pre>				BE	94Ø	DATA10,7,"[RVS] [
<pre></pre>			[2 SPACES][OFF]"			[DOWN] [3 LEFT] [RV
<pre>[GRN]";:FORC=1T08:SPRIT EC,0:NEXT:END PP 810 IFBA&gt;HSTHENHS=BA MQ 820 FAST:GOTO700 QE 830 DATA0,208,0,48,28,102,1 02,102,126,126,126,126, 126,60,255,255,231,231, 231,231,231,0 BP 840 DATA65,0,131,199,255,25 5,255,255,255,257,31,28,22 4,248,252,252,254,254,25 55 KF 850 DATA74,255,127,127,63,6 3,31,71,75,255,254,254,254,255 55 KF 850 DATA74,255,127,127,63,6 3,31,71,75,255,254,254,254,255,255,255,255,255,25</pre>	BJ	800		1.55		
PP 810       IFBA>HSTHENHS=BA         MQ 820       FAST:GOTO700         QE 830       DATA0,208,0,48,28,102,1         02.102,126,126,126,126,126,126,       126,60,255,255,231,231,         231,231,231,0       SR 950         BP 840       DATA65,0,131,199,255,25         5,255,255,255,255,73,128,22       4,248,252,252,254,254,254,254,254,255,255,255			[GRN]";:FORC=1T08:SPRIT			{2 LEFT } [RVS] [2 S
MQ       820       FAST:GOTO700       [RVS][2 SPACES][0         QE       830       DATA0,208,0,48,28,102,1       [DOWN][2 LEFT]JXX         02,102,126,126,126,126,126,       [126,60,255,255,231,231,       [SR 950       DATA18,"K", 25,6         231,231,231,0       SR 950       DATA18,"K", 25,6       [DOWN][3 LEFT][RV         BP       840       DATA65,0,131,199,255,25       [SR 950       DATA11,8,"K", 25,6         5,255,255,255,255,73,128,22       4,248,252,252,254,254,254,254       [3 LEFT][OFF]XK"       "UI[DOWN][3 LEFT][RVS]         4,248,252,252,248,224,128       [3 SPACES][OFF][1       [3 SPACES][OFF][1         GR       860       DATA83,254,252,248,248,       [3 LEFT]J[RVS]       [CFF][1         .248,252,254,254,254,85,1,7,       [3 LEFT]J[RVS]       [CFF][1       [S SPACES][OFF][1         .248,252,254,254,254,85,1,7,       [3 LEFT]J[RVS]       [CFF][1       [S SPACES][OFF][1         .255,227,193,0,90,127,12       [A LEFT][V[RVS]]       [CFF][1]       [S SPACES][OFF][1       [S LEFT]J[RVS]       [CFF][1]         .2       LEFT]ZS[DOWN]       [2 LEFT]ZS[DOWN]       [2 LEFT]ZS[DOWN]       [S LEFT]J[RVS]       [CFF][1]       [S LEFT]J[RVS]       [CFF][1]       [S LEFT]J[RVS]       [CFF][1]       [S LEFT]J[RVS]       [CFF][1]       [S LEFT]J[F]       [S LEFT]J[F]	-	010		0.000		
QE       830       DATAØ, 208, 0, 48, 28, 102, 1       [DOWN] [2 LEFT] JXX         02, 102, 126, 126, 126, 126, 126, 126, 126, 12				10		[RVS][2 SPACES][0
126,60,255,255,231,231,       [2 LEFT]XK"         231,231,231,0       SR 950 DATA11,8,"K",25,6         BP 840 DATA65,0,131,199,255,25       [DOWN][3 LEFT][RV         5,255,255,255,255,254,254,254       [3 SPACES][DOWN]         4,248,252,252,254,254,254,254       [3 LEFT][GF]XK"         55       "UI[DOWN][2 LEFT]         KF 850 DATA74,255,127,127,63,6       [3 SPACES][OFF][L         3,31,7,1,75,255,254,254,254       [3 LEFT]J[RVS][C SPACES][OFF][X]         ,252,252,248,224,128       [3 LEFT]J[RVS][2 SPA         GR 860 DATA83,254,252,248,248,       [DOWN][2 LEFT]         ,248,252,254,254,85,1,7,       [3 LEFT]J[RVS]         31,63,63,127,127,255       [2 SPACES][OFF][L         JQ 870 DATA88,255,255,255,255,255,255,255,255,255,2						
231,231,231,0 BP 840 DATA65,0,131,199,255,25 5,255,255,255,73,128,22 4,248,252,252,254,254,2 55 KF 850 DATA74,255,127,127,63,6 3,31,71,75,255,254,254 ,252,252,248,224,128 GR 860 DATA83,254,252,248,248, 248,252,254,254,85,1,7, 31,63,63,127,127,255 JQ 870 DATA88,255,255,255,255, 255,227,193,0,90,127,12 7,63,31,31,31,63,127,-1 XF 880 DATA86,6,"U[DWN] {2 LEFT]JK",21,6,"UI {DOWN}{2 LEFT]JK",33,5, "UAI{DOWN}{3 LEFT}J {RM 960 DATA24,2,"J{RVS} 22 LEFT]JK",21,6,"UI {DOWN}{LEFT}{RVS} 23 PACES}{OFF}{L 31,63,63,127,127,255 JQ 870 DATA88,255,255,255,255,255,255,255,255,255,2			126,60,255,255,231,231,	1		{2 LEFT ]XK"
5,255,255,255,73,128,22       [3 SPACES][DOWN]         4,248,252,252,254,254,2       [3 LEFT] [OFF]XK"         55       "UI[DOWN][2 LEFT]         KF 850       DATA74,255,127,127,63,6       [3 SPACES][OFF][1         3,31,7,1,75,255,254,254       [3 LEFT]J[RVS] [0         ,252,252,248,224,128       [3 LEFT]J[RVS] [0         GR 860       DATA83,254,252,248,248,       [DOWN][2 LEFT]][2         ,248,252,254,254,85,1,7,       [2 SPACES][OFF][1         ,31,63,63,127,127,255       [3 LEFT]U[RVS]         JQ 870       DATA88,255,255,255,255,255,255,255,255,255,2				SR	95Ø	and the second
4,248,252,252,254,254,2 55 KF 850 DATA74,255,127,127,63,6 3,31,7,1,75,255,254,254 ,252,252,248,224,128 GR 860 DATA83,254,252,248,248, 248,252,254,254,85,1,7, 31,63,63,127,127,255 JQ 870 DATA88,255,255,255,255, 255,227,193,0,90,127,12 7,63,31,31,31,63,127,-1 XF 880 DATA8,6,"UI (DOWN ) [2 LEFT]JK",21,6,"UI [2 LEFT]JK",21,6,"UI [2 LEFT]JK",21,6,"UI [2 DOWN ][2 LEFT]J XF 880 DATA8,6,"UI (DOWN ] [2 LEFT]JK",21,6,"UI [2 DOWN ][2 LEFT]JK",33,5, "UAI (DOWN ][3 LEFT]J [DOWN ][2 LEFT][KVS] [OFF] [2 DOWN ][2 LEFT]JK",33,5, "UAI (DOWN ][3 LEFT]J [DOWN ][2 LEFT][KVS] [OFF] [1 HJ 890 DATA7,14,"UI (DOWN ]	BP	840				
55       "UI [DOWN] [2 LEFT]         KF 850       DATA74,255,127,127,63,6       [3 SPACES] [OFF] [1 Commonstrate]         3,31,7,1,75,255,254,254       [3 LEFT] J[RVS] [0 Commonstrate]         ,252,252,248,224,128       [3 LEFT] J[RVS] [0 Commonstrate]         GR 860       DATA83,254,252,248,248,248,248,248,252,254,254,254,85,1,7,31,63,63,127,127,255       [3 LEFT] U[RVS] [0 FF] [1 Comm] [2 LEFT]         JQ 870       DATA88,255,255,255,255,255,255,255,255,255,2						[3 LEFT] [OFF]XK"
3,31,7,1,75,255,254,254 ,252,252,248,224,128 GR 86Ø DATA83,254,252,248,248, 248,252,254,254,85,1,7, 31,63,63,127,127,255 JQ 87Ø DATA88,255,255,255, 255,227,193,Ø,9Ø,127,12 7,63,31,31,31,63,127,-1 XF 88Ø DATA8,6,"UI[DOWN] {2 LEFT]JK",21,6,"UI {DOWN}{2 LEFT]JK",33,5, "UAI {DOWN}{3 LEFT}J {RW 96Ø DATA24,2,"J{RVS} {DOWN}{LEFT]K",21,6,"UI {DOWN}{2 LEFT]JK",33,5, "UAI {DOWN}{3 LEFT}J {RVS}{OFF}K",1,19,"I {DOWN}{3 LEFT}{I[DOWN}{3 LEFT}J[F] {DOWN}{3 LEFT}{I[I]}FVS}{OFF} I" HJ 89Ø DATA7,14,"UI{DOWN}{3 LEFT}JI[F]}				1.0		"UI [DOWN ] [2 LEFT]
,252,252,248,224,128 GR 86Ø DATA83,254,252,248,248, 248,252,254,254,85,1,7, 31,63,63,127,127,255 JQ 87Ø DATA88,255,255,255,255, 255,227,193,Ø,9Ø,127,12 7,63,31,31,31,63,127,-1 XF 88Ø DATA8,6,"UI{DOWN} {2 LEFT]JK",21,6,"UI {2 LEFT]JK",21,6,"UI {DOWN}{2 LEFT]JK",33,5, "UAI{DOWN}{3 LEFT}J {RVS}{OFF}K",1,19,"I {DOWN}{3 LEFT}{FVS}{OFF} I" HJ 89Ø DATA7,14,"UI{DOWN} 4,14,"{RVS}{2 SPACES}{25 SPACES}{OFF}{C 4, LEFT}{COVN}{2 LEFT}{CVS}{CPF}{C 5, 27, 193, 0, 90, 127, 12 7,63,31,31,31,63,127,-1 XF 880 DATA8,6,"UI{DOWN}{CPF}{C}{C}{C}{C}{C}{C}{C}{C}{C}{C}{C}{C}{C}	KF	850				
248,252,254,254,85,1,7, 31,63,63,127,127,255 JQ 870 DATA88,255,255,255,255, 255,227,193,0,90,127,12 7,63,31,31,31,63,127,-1 XF 880 DATA8,6,"UI [DOWN] [2 LEFT]ZS[DOWN] [2 LEFT]ZS[DOWN] [2 LEFT]JK",21,6,"UI [DOWN][2 LEFT]JK",33,5, "UAI[DOWN][3 LEFT]J [RWS] [OFF]K",1,19,"I [DOWN][LEFT][RVS] [OFF] [1 [DOWN][LEFT][RVS] [OFF] [2 SPACES][OFF][1 (3 LEFT]U[RVS] [OFF]] [2 SPACES][OFF][2 (3 LEFT]JK",21,6,"UI [3 LEFT]U[RVS] [OFF]] [4 LEFT]U[RVS] [0FF]] [5 SPACES][0FF][2 (4 LEFT]JK"] (4 LEFT]JK"] (5 SPACES][0FF][2 (5 SPACES][0FF			,252,252,248,224,128			4,14, "[RVS][2 SPA
31,63,63,127,127,255 JQ 870 DATA88,255,255,255,255, 255,227,193,0,90,127,12 7,63,31,31,63,127,-1 XF 880 DATA8,6,"UI (DOWN) {2 LEFT ]ZS[DOWN] {2 LEFT ]JK",21,6,"UI {DOWN } {2 LEFT ]JK",33,5, "UAI (DOWN ] {3 LEFT ]J {RVS } {0FF }K",1,19,"I {DOWN } {LEFT ] {KVS } {0FF } {RVS } {0FF }K",119,"I {DOWN } {LEFT ] {KVS } {0FF } I" HJ 890 DATA7,14,"UI {DOWN }	GR	86Ø				
JQ 870 DATA88,255,255,255,255, 255,227,193,0,90,127,12 7,63,31,31,31,63,127,-1 XF 880 DATA8,6,"UI (DOWN) { 2 LEFT ]ZS[DOWN] { 2 LEFT ]ZS[DOWN] { 2 LEFT ]JK",21,6,"UI { DOWN } { 2 LEFT ]JK",33,5, "UAI [DOWN ] { 3 LEFT ]J { RVS } { 0FF }K",1,19,"I { DOWN } { 3 LEFT ]J { RVS } { 0FF }K",1,19,"I { DOWN } { 3 LEFT ]J [ F { DOWN } { 12 LEFT ] [ RVS } { 0FF } ] I " HJ 890 DATA7,14,"UI { DOWN } }						
7,63,31,31,63,127,-1 XF 880 DATA8,6,"UI{DOWN} {2 LEFT]ZS[DOWN] {2 LEFT]JK",21,6,"UI {DOWN}{2 LEFT]JK",33,5, "UAI{DOWN}{3 LEFT}J {RVS} {OFF}K",1,19,"I {DOWN}{LEFT]{RVS} {OFF} {DOWN}{3 LEFT}J {RVS} {OFF}K",1,19,"I {DOWN}{LEFT]{RVS} {OFF} {I",16,15,"{RVS} {DOWN}{3 LEFT}J {RVS} {OFF}K",1,19,"I {DOWN}{LEFT}{RVS} {OFF} {DOWN}{LEFT}{RVS} {OFF} {DOWN}{LEFT}{RVS} {OFF} {DOWN}{LEFT}{RVS} {OFF} {DOWN}{LEFT}J {DOWN}{LEFT}J {DOWN}{LEFT}J {DOWN}{LEFT}J {DOWN}{LEFT}J {DOWN}{LEFT}J {DOWN}{LEFT}J {DOWN}{LEFT}J {DOWN}{LEFT}J {DOWN}{LEFT}J {DOWN}{LEFT}J {COWN}{LEFT}J {COWN}{CFF}J	JQ	870	DATA88,255,255,255,255,			[2 SPACES] [OFF]X[
XF 880 DATA8,6, "UI [DOWN]       ",1,19,"[RVS] {OF         {2 LEFT ]ZS[DOWN]       {DOWN} [LEFT ]ZS [DOWN]         {2 LEFT ]JK",21,6,"UI       I",16,15,"[RVS]         {DOWN} {2 LEFT ]JK",33,5,       [2 SPACES] {OFF} [I         {DOWN} {2 LEFT ]JK",33,5,       [2 SPACES] {OFF} [I         {UAI {DOWN} {3 LEFT }J       {3 LEFT }U {RVS} {OFF} [I         {RVS} {OFF} K",1,19,"I       [DOWN] {3 LEFT }J [F         {DOWN} {LEFT ] {RVS} {OFF} [I       [OFF] {S [DOWN} {2 LEFT }J [F         I"       [JOWN] {LEFT ] [I [I]         B90 DATA7,14,"UI {DOWN} {       [LEFT ] JI", 33,17,"				RM	960	4 LEFT JK"
<pre>{2 LEFT ]ZS [DOWN ] {2 LEFT ]JK", 21,6, "UI {DOWN } [2 LEFT ]JK", 33,5, {DOWN } [2 LEFT ]JK", 33,5, "UAI {DOWN } [3 LEFT ]J {RVS } {OFF ]K", 1,19, "I {DOWN } [LEFT ]{RVS } {OFF } {DOWN } [LEFT ]{RVS } {OFF } {DOWN } [LEFT ][RVS ] {OFF } I" HJ 890 DATA7, 14, "UI {DOWN } {LEFT JI", 33,17, 14, "UI {DOWN } } </pre>	XF	88Ø	DATA8,6, "UI (DOWN )	Iui	500	",1,19, "{RVS} (OF
{DOWN}{2 LEFT}JK", 33,5, "UAI[DOWN]{3 LEFT}J [3 LEFT]U{RVS} {C {RVS} {OFF}K",1,19,"I {DOWN}{LEFT}{RVS} {OFF} {C I" HJ 890 DATA7,14,"UI{DOWN} {C EFT}JK", 33,5, [2 SPACES]{OFF}{C [3 LEFT]U{RVS} {C [3 LEFT]U{RVS} {C [4 RVS] {C [5 LEFT]U{RVS} {C [5 LEF			{2 LEFT ]ZS [DOWN ]			{DOWN} {LEFT} {RVS}
"UAI {DOWN } {3 LEFT } J       {3 LEFT } U {RVS } {C         {RVS } {OFF } K", 1, 19, "I       {DOWN } {3 LEFT } J {F         {DOWN } {LEFT } {RVS } {OFF }       {OFF } S {DOWN } {2 LEFT } J {F         I"       I {DOWN } {LEFT } J {F         HJ 890 DATA7, 14, "UI {DOWN }       [LEFT ] JI", 33, 17, "						[2 SPACES] [OFF] [D
{DOWN}{LEFT}{RVS} {OFF} {OFF}S {DOWN}{2 LEFT}I I" I {DOWN}{LEFT}JI[I HJ 890 DATA7,14, "UI{DOWN} {LEFT}JI[I], 33,17,"			"UAI (DOWN) [3 LEFT]J			[3 LEFT ]U[RVS] [C
I"         I{DOWN}{LEFT}JI[I           HJ 890 DATA7,14, "UI{DOWN}         [LEFT]JI",33,17,"			(RVS) (OFF)K",1,19,"I (DOWN) [LEFT][RVS] [OFF]	1		
HJ 890 DATA7,14, "UI [DOWN] [LEFT]JI", 33, 17, "			<u>I</u> "	-		I [DOWN ] {LEFT ] JI [D
(2 DECI ) (1 / 12 / 01 (2 SPACES / DOWN)	HJ	890				[LEFT]JI", 33, 17, "
			(* DET 10K /1//12/ 01	1		(2 SPACES ( DOWN)


		territe constructions
		[DOWN] [3 LEFT]U[RVS]
		<pre>{2 SPACES}{OFF]{DOWN} {3 LEFT}JXK", 26, 14, "UI</pre>
		[DOWN] [2 LEFT]Z[RVS]
		[OFF] [DOWN] [2 LEFT] JK",
		34,11, "UI [DOWN] [2 LEFT]
-		JK"
CF	900	DATA9,7,"[RVS] [OFF]I [DOWN] [2 LEFT]XK",20,5, "UI [DOWN] [2 LEFT]J[RVS]
		"UT (DOWN) (2 LEFT) T(PVS)
		[OFF]", 32, 5, "U[RVS]
		[OFF] [DOWN] [2 LEFT]JX",
		35,11, "AI [DOWN] [2 LEFT]
		[RVS] [OFF]K"
KG	910	DATA22,7,"[RVS]
		[2 SPACES][OFF]I[DOWN]
		(3 LEFT )JXK", 8, 13, "UI
		[DOWN] [2 LEFT] [RVS] [OFF]K", 19, 13, "AI [DOWN]
		[3 LEFT] [RVS] [2 SPACES]
		[OFF]K", 34, 12, "Z[RVS]
		[2 SPACES][DOWN]
		[3 LEFT] [3 SPACES] [OFF]
		{DOWN } { 3 LEFT } JXK"
PF	920	DATA1,2," [RVS] [OFF]K [DOWN][2 LEFT]K",18,4,"
		[DOWN] [2 LEFT]K", 18, 4, "
		UI (DOWN) (2 LEFT) Z (RVS)
		<pre>[2 SPACES][OFF][DOWN] [3 LEFT]JX[RVS] [OFF]",</pre>
		<pre>{3 LEFT ]JX [RVS] {OFF}", 30,5,"U[RVS] {2 SPACES}</pre>
		[DOWN]T3 LEFT]
		3 SPACES   [DOWN ]
		[3 LEFT][OFF]JK",27,14,
		"AI [DOWN ] [LEFT ]S [DOWN ]
		[2 LEFT] [RVS] [OFF]K"
PH	93Ø	DATA35,5, "AI [DOWN]
		[2 LEFT]XK",9,14,"[RVS]
		<pre>[DOWN] [2 LEFT] [2 SPACES] {OFF] I {DOWN}</pre>
		[3 LEFT] [RVS] [2 SPACES]
		[OFF]S[DOWN][3 LEFT]JXK
		",25,13, "U[RVS]  OFF ]]
		[DOWN] [3 LEFT] J[RVS]
		{2 SPACES } { OFF ] ", 36, 14,
		"[RVS] [OFF]I[DOWN]
		[2 LEFT] [RVS] [2 SPACES]
DP	94Ø	<pre>[OFF] [DOWN] [2 LEFT] JK" DATA10,7,"[RVS] [OFF] I</pre>
DE	940	[DOWN][3 LEFT][RVS]
		{2 SPACES} (OFF )K", 36,5,
		"[RVS] [OFF]I[DOWN]
		<pre>{2 LEFT   RVS [2 SPACES ] {OFF ] I (DOWN ) [3 LEFT ] J</pre>
		{OFF]I{DOWN}{3 LEFT}J
		[RVS] [OFF]K",16,14,"
		[RVS][2 SPACES][OFF]
		[DOWN] [2 LEFT] JXXK", 28,
		15,"[RVS] [OFF][[DOWN] [2 LEFT]XK"
-	0.54	
SR	950	DATA11,8,"K",25,6,"UI {DOWN}{3 LEFT}{RVS}
		{3 SPACES } { DOWN }
		[3 LEFT] [OFF]XK",6,12,
		"UI [DOWN] [2 LEFT] [RVS]
		3 SPACES   OFF   DOWN ]
		[3 LEFT]J[RVS] [OFF]",3
		4,14, "[RVS][2 SPACES]
		[DOWN] [2 LEFT]
		<pre>{2 SPACES}{OFF}{DOWN} {3 LEFT}U{RVS}</pre>
		[2 SPACES] [OFF] X [DOWN]
		[4 LEFT]JK"
RM	96Ø	DATA24,2,"J[RVS] [OFF]K
		",1,19,"{RVS} [OFF]I
		[DOWN] [LEFT] [RVS] [OFF]
		I",16,15,"{RVS}
		<pre>[2 SPACES] [OFF] [DOWN] [3 LEFT]U[RVS] [OFF]S</pre>
		(DOWN) (3 LEFT ) J (RVS)
		[OFF]S[DOWN][2 LEFT]JXX
		I [DOWN] [LEFT ] JI [DOWN]
		[LEFT]JI", 33, 17, "Z[RVS]
		{2 SPACES } [ DOWN ] -

10	ADAA	4004 42 PB 44 45 PB 44 43 FB
[3 LEFT] [3 SPACES]	ØFØØ:00 FF ØØ Ø3 FF CØ ØØ D7 29	ØF80:03 FF 00 ØF FF CØ 03 5F
[DOWN] [3 LEFT] [OFF] JXK"	ØFØ8:00 00 7D 00 ØF 55 FØ 3F C4	ØF88:00 Ø1 57 ØØ Ø1 55 ØØ ØØ
KK 970 PRINT" [HOME] "CHR\$(27)"Q	ØF1Ø:BE FC FF BE FF F3 BE C5 CB	ØF90:F8 ØØ ØØ F8 ØØ Ø3 FB ØØ
""{WHT} {RVS}LINE "EL"	ØF18:F2 AA 85 F2 AA 80 52 AA E0	ØF98:03 EB CØ ØF EB CØ 17 A9
[2 SPACES]"ERR\$(ER)"[2]	ØF20:80 52 AA 80 02 AA 80 02 2E	ØFAØ:40 14 A9 40 00 A8 00 02
PRESS STOP KEY";	ØF28:AA 80 02 82 80 02 82 80 B5	ØFA8:A8 ØØ Ø2 A8 ØØ Ø2 AA ØØ
	ØF30:0F C2 80 00 02 80 00 02 AA	ØFBØ:02 8A 00 02 8A 00 03 CA
EG 980 GOTO980		
		ØFB8:00 ØF CF 00 00 3F 00 00
D	ØF40:03 FF 00 ØF FF CØ 03 5F 39	ØFCØ:03 FF ØØ ØF FF CØ Ø3 5F
Program 2: Pig\$ For Buck\$—	ØF48:00 01 57 00 01 55 00 00 EE	ØFC8:00 Ø1 57 ØØ Ø1 55 ØØ ØØ
	ØF50:F8 00 00 F8 00 5F FB 00 EF	ØFDØ:F8 ØØ ØØ F8 ØØ Ø3 FB ØØ
PIG.ML		
See instructions in article before	ØF58:5F EB CØ ØØ AB FØ ØØ A8 Ø3	ØFD8:03 EB CØ ØF EB CØ 17 A9
	ØF60:50 00 A8 50 00 A8 00 02 65	ØFEØ:40 14 A9 40 00 A8 00 02
typing in the following program	ØF68:A8 ØØ Ø2 A8 ØØ ØA AA 8Ø A3	ØFE8:A8 00 02 A8 00 02 AA 00
	· · · · · · · · · · · · · · · · · · ·	
listings.	ØF70:0A 02 A0 3A 00 A0 3F 00 CC	ØFFØ:02 8A 00 02 8A 00 03 CA
	ØF78:28 ØØ ØØ 3C ØØ ØØ FØ ØØ 5Ø	ØFF8:00 ØF CF 00 00 3F 00 00
1EØ6:A9 ØØ 8D ØØ 1E 8D Ø1 1E 1Ø	ØF80:03 FF 00 ØF FF CØ 03 5F 79	the state of the s
1EØE:8D Ø4 1E 8D Ø5 1E 78 A9 E9	그 그 그 그 그 그 그 그 그 그 그 그 그 그 그 그 그 그 그	
1E16:21 8D 14 Ø3 A9 1E 8D 15 EE		Program 5: Pig\$ For Buck\$-
	ØF90:F8 00 00 F8 00 5F FB 00 30	Togram 5: Figs for Bucks-
1E1E:03 58 60 AD 00 1E C9 01 E5	ØF98:5F EB CØ ØØ AB FØ ØØ A8 43	PIG.SPR3
1E26:DØ 35 EE Ø4 1E AD Ø4 1E Ø4	ØFAØ:50 00 A8 50 00 A8 00 02 A5	I IGISI KS
1E2E:C9 10 DØ 2B A9 00 8D 04 8C		ØEØØ:00 00 00 00 00 00 00 00
The summer of the second s	ØFA8:A8 ØØ Ø2 A8 ØØ ØA AA 80 E3	
1E36:1E AD F9 Ø7 C9 39 DØ 11 82	ØFBØ:ØA Ø2 AØ 3A ØØ AØ 3F ØØ ØD	ØEØ8:00 00 00 00 00 00 00 00
1E3E:A2 Ø7 18 BD F8 Ø7 69 48 6B	ØFB8:28 ØØ ØØ 3C ØØ ØØ FØ ØØ 9Ø	ØE10:00 00 00 00 00 00 01 00
1E46:9D F8 Ø7 CA DØ F4 4C 5D 6D		ØE18:00 02 00 00 03 C0 00 03
1E4E:1E A2 Ø7 38 BD F8 Ø7 E9 7Ø	ØFC8:00 Ø1 57 00 Ø1 55 00 00 6F	ØE20:40 08 03 FØ 04 07 FØ 05
1E56:48 9D F8 Ø7 CA DØ F4 AD DE	ØFDØ:F8 ØØ ØØ F8 ØØ 5F FB ØØ 7Ø	ØE28:FF CØ Ø3 FF ØØ Ø3 FF ØØ
1E5E:01 1E C9 01 F0 08 A9 00 E6		ØE30:03 FF 00 03 FE 00 01 FE
	ØFD8:5F EB CØ ØØ AB FØ ØØ A8 83	
1E66:8D 12 D4 4C 9B 1E EE Ø5 85	ØFEØ:50 00 A8 50 00 A8 00 02 E5	ØE38:00 Ø1 FA 00 Ø1 Ø2 00 ØØ
1E6E:1E AD Ø5 1E C9 Ø7 DØ 25 D8	ØFE8:A8 ØØ Ø2 A8 ØØ ØA AA 8Ø 24	ØE40:00 00 00 00 00 00 00 00
1E76:A9 00 8D 05 1E AD F8 07 2A		ØE48:00 00 00 00 00 00 00 00
	ØFFØ:ØA Ø2 AØ 3A ØØ AØ 3F ØØ 4D	
1E7E:C9 38 DØ ØE 18 69 48 8D 2D	ØFF8:28 ØØ ØØ 3C ØØ ØØ FØ ØØ DØ	ØE50:01 00 00 01 00 00 01 E0
1E86:F8 Ø7 A9 81 8D 12 D4 4C F8		ØE58:00 Ø1 AØ Ø4 Ø1 F8 Ø4 Ø3
1E8E:9B 1E 38 E9 48 8D F8 Ø7 37		ØE60:F8 Ø5 FF CØ Ø3 FF ØØ Ø3
	Description A Di A D. D. LA	
1E96:A9 00 8D 12 D4 4C 65 FA 18	Program 4: Pig\$ For Buck\$—	ØE68:FF ØØ Ø3 FE ØØ Ø3 FE ØØ
1E9E:00 ØE 40 ØE 80 ØE CØ ØE 13	PIG.SPR2	ØE70:01 FE 00 03 F2 00 02 0C
1EA6:00 ØF 40 ØF 80 ØF CØ ØF 70	FIG.5FK2	ØE78:00 00 00 00 00 00 00 00
1EAE:00 20 40 20 80 20 C0 20 23	4044 44 PD 44 42 PD 44 44 PD 45	ØE80:00 00 00 00 00 00 00 00
	ØEØØ:00 FF 00 03 FF CØ 00 FF 4F	
1EB6:00 21 40 21 80 21 C0 21 80	ØEØ8:00 ØØ 7D ØØ ØF 96 FØ 3F C7	ØE88:00 00 00 00 00 00 00 00
1EBE:85 C3 18 65 C3 AA BD 9E EA	ØE10:BE FC FF BE FF 53 BE CF 51	ØE90:00 00 00 00 00 01 00 00
	and the second	ØE98:00 80 00 07 80 00 05 80
1EC6:1E 85 FA BD 9F 1E 85 FB 2B	ØE18:52 AA 8F Ø2 AA 8F Ø2 AA 5C	
1ECE: BD AE 1E 85 FC BD AF 1E ØE	ØE20:85 02 AA 85 02 AA 80 02 EA	ØEA0:00 1F 80 10 1F C0 20 03
1ED6:85 FD A9 ØØ 85 C3 A9 4Ø 59	ØE28:AA 80 02 82 80 02 82 80 B3	ØEA8:FF AØ ØØ FF CØ ØØ FF CØ
		ØEBØ:00 FF CØ ØØ 7F CØ ØØ 7F
	ØE30:02 83 FØ Ø2 80 ØØ Ø2 80 F4	
1EE6:B1 FA 91 FC C8 DØ F9 E6 21	ØE38:00 ØF CØ ØØ 3F CØ ØØ ØØ 2D	ØEB8:80 00 5F 80 00 40 80 00
1EEE:FB E6 FD CA DØ F2 A6 C4 B3	ØE40:03 FF 00 0F FF CØ 03 D7 AF	ØEC0:00 00 00 00 00 00 00 00
1EF6:FØ Ø8 B1 FA 91 FC C8 CA 70		ØEC8:00 00 00 00 00 00 00 00
	ØE48:00 03 55 00 01 55 00 00 2D	
1EFE: DØ F8 60 00 00 00 00 00 ED	ØE50:BC ØØ ØØ BC ØØ Ø3 BF D4 F6	ØEDØ:80 00 00 80 00 07 80 00
	ØE58:0F AF D4 3F A8 00 14 A8 8C	ØED8:05 80 00 1F 80 20 1F CØ
	ØE60:00 14 A8 00 00 AA 00 00 41	ØEEØ:20 03 FF AØ 00 FF CØ 00
Deserver 2. D' & Fee Budd		
Program 3: Pig\$ For Buck\$—	ØE68:AA ØØ ØØ AA 8Ø Ø2 A2 8Ø 56	ØEE8:FF CØ ØØ FF CØ ØØ 7F CØ
	ØE70:0A 82 80 ØA Ø2 BØ 28 Ø3 Ø9	ØEFØ:00 7F 80 00 4F 80 00 30
PIG.SPR1	ØE78:FØ 3C ØØ ØØ ØF ØØ ØØ ØØ 94	ØEF8:40 00 00 00 00 00 00 00
ØEØØ:00 FF 00 03 FF CØ 00 FF 4F	ØE80:03 FF 00 ØF FF CØ 03 D7 EF	ØFØØ:00 FF ØØ Ø3 FF CØ ØØ D7
ØEØ8:00 00 7D 00 0F 96 FØ 3F C7	ØE88:00 Ø3 55 ØØ Ø1 55 ØØ ØØ 6D	ØFØ8:00 00 7D 00 ØF 55 FØ 3F
ØE10:BE FC FF BE FF F3 BE C5 C9	ØE90:BC 00 00 BC 00 03 BF D4 37	ØF10:BE FC FF BE FF F3 BE CF
	ØE98:0F AF D4 3F A8 ØØ 14 A8 CC	ØF18:F2 AA 8F F2 AA 8F 52 AA
ØE18:F2 AA 85 F2 AA 80 52 AA DE		
ØE20:80 52 AA 80 02 AA 80 02 2C	ØEA0:00 14 A8 00 00 AA 00 00 81	ØF20:85 52 AA 85 02 AA 80 02
ØE28:AA 80 02 82 80 02 82 80 B3	ØEA8:AA ØØ ØØ AA 80 Ø2 A2 80 96	ØF28:AA 80 02 82 80 02 82 80
ØE30:0F C2 80 00 02 80 00 02 A8	ØEBØ:ØA 82 80 ØA Ø2 BØ 28 Ø3 49	ØF30:02 82 80 02 82 80 02 82
ØE38:80 00 03 FØ 00 03 FC 00 0A	ØEB8:FØ 3C ØØ ØØ ØF ØØ ØØ ØØ D4	ØF38:80 ØF C3 FØ 3F C3 FC ØØ
ØE40:03 FF 00 0F FF C0 03 D7 AF	ØEC0:03 FF 00 ØF FF C0 03 D7 30	ØF40:00 FF 00 03 FF CØ 00 D7
ØE48:00 03 55 00 01 55 00 00 2D	ØEC8:00 03 55 00 01 55 00 00 AD	ØF48:00 00 7D 00 ØF 55 FØ 3F
ØE50:BC 00 00 BC 00 03 BC 00 1C	ØEDØ:BC ØØ ØØ BC ØØ Ø3 BF D4 77	ØF50:BE FC 5F BE F5 53 BE C5
ØE58:ØF AF ØØ ØF AF CØ Ø5 AB ØF	ØED8:0F AF D4 3F A8 00 14 A8 0D	ØF58:02 AA 80 02 AA 80 02 AA
ØE60:50 05 A8 50 00 A8 00 00 A2	ØEE0:00 14 A8 00 00 AA 00 00 C1	ØF60:80 02 AA 80 02 AA 80 02
ØE68:AA ØØ ØØ AA ØØ Ø2 AA ØØ E1	ØEE8:AA ØØ ØØ AA 8Ø Ø2 A2 8Ø D6	ØF68:AA 80 02 82 80 02 82 80
	Comparison of the second se Second second se Second second sec	ØF70:0A 00 A0 0A 00 A0 0F 00
ØE70:02 8A 00 02 8A 00 02 8F 38	ØEFØ:ØA 82 8Ø ØA Ø2 BØ 28 Ø3 89	
ØE78:00 03 CF CØ 03 FØ 00 00 37	ØEF8:FØ 3C ØØ ØØ ØF ØØ ØØ ØØ 15	ØF78:FØ 3F ØØ FC ØØ ØØ ØØ ØØ
ØE80:03 FF 00 0F FF C0 03 D7 EF	ØFØØ:00 FF ØØ Ø3 FF CØ ØØ D7 29	ØF80:00 00 00 00 FF 00 53 FF
	ØFØ8:00 00 7D 00 ØF 55 FØ 3F C4	ØF88:C5 50 D7 05 FØ 7D ØF FF
ØE88:00 03 55 00 01 55 00 00 6D	and the second states where a second states where shows show the second	
ØE90:BC 00 00 BC 00 03 BC 00 5C	ØF10:BE FC FF BE FF 53 BE CF 53	ØF90:55 FF 3F BE FC ØF BE FØ
ØE98:0F AF 00 ØF AF CØ 05 AB 4F	ØF18:52 AA 8F Ø2 AA 8F Ø2 AA 5E	ØF98:02 AA 80 02 AA 80 02 AA
ØEAØ:50 Ø5 A8 50 ØØ A8 ØØ ØØ E2	ØF20:85 Ø2 AA 85 Ø2 AA 80 Ø2 EC	ØFAØ:80 02 AA 80 02 AA 80 02
ØEA8:AA 00 00 AA 00 02 AA 00 22	ØF28:AA 8Ø Ø2 82 8Ø Ø2 82 8Ø B5	ØFA8:AA 80 02 AA 80 0A 82 AØ
ØEBØ:02 8A ØØ Ø2 8A ØØ Ø2 8F 78	ØF30:02 83 FØ 02 80 00 02 80 F6	ØFBØ:3A ØØ AC 3E ØØ BC 3E ØØ
ØEB8:00 03 CF CØ 03 FØ 00 00 77	ØF38:00 ØF CØ ØØ 3F CØ ØØ ØØ 2F	ØFB8:BC ØØ ØØ ØØ ØØ ØØ ØØ
ØEC0:03 FF 00 ØF FF C0 03 D7 30	ØF40:03 FF 20 ØF FF CØ 03 5F 39	ØFC0:00 00 00 50 00 05 50 FF
ØEC8:00 03 55 00 01 55 00 00 AD	ØF48:00 Ø1 57 Ø0 Ø1 55 Ø0 ØØ EE	ØFC8:05 F3 FF CF FØ D7 ØF FC
ØEDØ:BC ØØ ØØ BC ØØ Ø3 BC ØØ 9C	ØF50:F8 ØØ ØØ F8 ØØ Ø3 FB ØØ 7E	ØFDØ:7D 3F 3F 55 FC 3F BE FC
	ØF58:03 EB CØ ØF EB CØ 17 A9 36	ØFD8:ØF BE FØ Ø2 AA 83 C2 AA
ØED8:ØF AF ØØ ØF AF CØ Ø5 AB 8F		
ØEEØ:50 05 A8 50 00 A8 00 00 23	ØF60:40 14 A9 40 00 A8 00 02 81	ØFE0:80 ØE AB 8C 02 BA 80 3E
ØEE8: AA ØØ ØØ AA ØØ Ø2 AA ØØ 62	ØF68:A8 ØØ Ø2 A8 ØØ Ø2 AA ØØ Ø3	ØFE8:AA BC FE EA BF FE AA BF
ØEFØ:02 8A ØØ Ø2 8A ØØ Ø2 8F 88	ØF70:02 8A 00 02 8A 00 03 CA 77	ØFFØ:FE AB BF EA EA AB FA BE
		ØFF8:AF FA FF AF 3B FF EC ØØ
ØEF8:00 03 CF CØ 03 FØ 00 00 B7	ØF78:00 ØF CF ØØ ØØ 3F ØØ ØØ 51	DEFOINT EN EF ME JB FF EC 00

FE ØØ Ø1 FE F6 01 02 00 00 04 00 00 00 00 5C 00 00 00 00 64 00 00 01 EØ DF Ø1 F8 Ø4 Ø3 FF Ø3 FF ØØ Ø3 61 00 03 FE 00 DE F2 ØØ Ø2 ØC A4 00 00 00 00 94 00 00 00 00 90 00 00 00 00 A4 00 01 00 00 B0 8Ø ØØ Ø5 8Ø D3 1F CØ 20 Ø3 D4 CØ ØØ FF CØ B3 7F CØ ØØ 7F 63 ØØ 4Ø 8Ø ØØ ØB 00 00 00 00 DC 00 00 00 00 E4 00 07 80 00 52 80 20 1F CØ ØD ØØ FF CØ ØØ 59 CØ ØØ 7F CØ FA 4F 80 00 30 A9 00 00 00 00 35 FF CØ ØØ D7 29 ØF 55 FØ 3F C4 FF F3 BE CF D5 AA 8F 52 AA 5E Ø2 AA 8Ø Ø2 Ø1 8Ø Ø2 82 8Ø B5 82 80 02 82 BC 3F C3 FC ØØ E4 FF CØ ØØ D7 69 ØF 55 FØ 3F Ø5 F5 53 BE C5 25 AA 80 02 AA 58 5A Ø2 AA 8Ø Ø2 80 02 82 80 F5 00 AØ ØF ØØ E8 00 00 00 00 AE FF ØØ 53 FF 45 84 FØ 7D ØF FF FC ØF BE FØ BF AA 80 02 AA 98 02 AA 80 02 9A A 80 0A 82 A0 F8 ØØ BC 3E ØØ D4 00 00 00 00 35 00 05 50 FF 98 F0 D7 0F FC 65 5 FC 3F BE FC 1A AA 83 C2 AA FF 2 Ø2 BA 8Ø 3E 3B A BF FE AA BF 29 A EA AB FA BE DA ØEF8:00 03 CF CØ 03 FØ 00 00 B7 ØF78:00 ØF CF 00 00 3F 00 00 51 ØFF8:AF FA FF AF 3B FF EC 00 5C COMPUTEI's Gazette October 1986 121

FF CØ Ø3 5F 79 Ø1 55 ØØ ØØ 2F ØØ Ø3 FB ØØ BE EB CØ 17 A9 76 00 A8 00 02 C1 00 02 AA 00 43 8A ØØ Ø3 CA B7 ØØ 3F ØØ ØØ 91 FF CØ Ø3 5F B9 Ø1 55 ØØ ØØ 6F 00 03 FB 00 FE EB CØ 17 A9 B6 ØØ A8 ØØ Ø2 Ø2 ØØ Ø2 AA ØØ 83 8A ØØ Ø3 CA F7 00 3F 00 00 D1

00 00 00 00 1C 00 00 00 00 24 00 00 01 00 2E Ø3 CØ ØØ Ø3 D2 Ø4 Ø7 FØ Ø5 FØ 00 03 FF 00 E0



# H SA COMPUI

I

I

#### Organize your computer equipment for more efficient operation by using these attractive matching furniture pieces!

The manufacturer decided to discontinue these models when new styles were added to its line. As a result, we are able to offer this contemporary SOLID OAK furniture at unusually low prices! All pieces come ready for easy assembly.

#### COMPUTER DESK

- Sturdy solid oak framework with attractive curved front edge.
- Non-glare slate-look work surfaces.
- 10" x 31" hutch and main work area.
- Hutch rises 7<sup>1</sup>/<sub>8</sub>" above main work area.
  Size: 37" H x 31" W x 23" D.

#### Mfr. List: \$121.00

### Liquidation Price.

Item H-1519-4963-005 Ship, handling: \$9.00

#### PRINTER TABLE


- Provides extra storage space you need in a functional manner.
- Sturdy solid oak framework with attractive curved front edge.
- Non-glare, slate-look work surface on top shelf.
- Large bottom shelf with paper feed. (203/4" x 1/2").
- Size: 28" H x 233/4" W x 241/2" D.

#### Mfr. List: \$115.00

#### **MOBILE POSTURE CHAIR**

- The answer to sitting fatigue.
- · Special design lets you sit up naturally straight
- Helps reduce effect of gravity on your back muscles.
- Fully padded knee rest and seat allow you to sit in comfort for hours.
- Ideal as computer or typing chair.
- Chair swivels and rolls on casters for easy mobility.
- Sturdy solid oak five-blade base.
- Handsome brown upholstery.

#### Mfr. List \$110.00



Item H-1519-8150-005 Ship, handling: \$9.00 \_ \_ \_ \_ \_

SEND TO: Item H-1519 SEND TO: C.O.M.B. Direct Marketing Corp. 1405 Xenium Lane No./Minneapolis, MN 55441-4494 1 Send the items indicated below. (Minnesota residents add 6% sales tax. Sorry, no C.O.D. orders.)

- Send <u>Computer Desk(s)</u> Item H-1519-4963-005 at \$59 each plus \$9 each for shipping, handling. Send <u>Printer Table(s)</u> Item H-1519-4963-013 at \$49 each plus \$9 each for shipping, handling. Send <u>Posture Chair(s)</u> Item H-1519-8150-005 at \$49 each plus \$9 each for shipping, handling.
- I ☐ My check or money order is enclosed. (No delays in processing orders paid by check, thanks to TeleCheck). Charge: ☐ VISA<sup>®</sup> ☐ MasterCard<sup>®</sup> ☐ American Express<sup>®</sup>

<ul> <li>Large bottom sherr with paper feed.</li> <li>(20¾" x ½").</li> <li>Size: 28" H x 23¾" W x 24½" D.</li> </ul>	Acct NoExp
Mfr. List \$115.00 \$100	Address
Liquidation Price Item H-1519-4963-013 Ship, handling: \$9.00	State ZIP Phone() Sign Here
OMBCOMBCO	MBCOMBCOMB

bug-swafter

 Because strings are limited to a maximum length of 255 characters, "Sequential File Editor" (July) may crash with a STRING TOO LONG error in line 190 when a file contains 256 or more characters without a RETURN character (CHR\$ (13)). The following line will allow such files to be read into the program:

#### 205 IF LEN(A\$(LN)) = 255 THEN PRINT A\$:: GOTO 230

Note that if you add this line and subsequently read a file and write it back to disk, the new file may contain some additional CHR\$ (13) characters.

 Reader Michael D'Alessio noticed that two characters in "Pirate Cove" (August) were misprinted. The L and @ in line 1560 should have been underlined, indicating that they are shifted characters.

 "Address Cataloger" (August) works as published. Certain printers, however, print a few garbage characters just before the name field. Readers who encounter this problem should POKE 3173,255 before running the program. Also, if you'd rather have the ZIP code printed on the same line as the state, POKE 5173,32. Readers who own daisywheel printers may find that underlining causes a series of C's to be printed. To fix this, POKE 3371,45. To make any of these changes permanent, load Address Cataloger, enter the POKEs, and save the program back to disk under a new name.

 The printer which makes program listings continues to insert an unnecessary question mark now and then. Line 170 of "128 Sprite Rotator" (August) should end with 280, not 2?80. Also, the question mark should be removed from RE?TURN

Modifications and Corrections

in line 540 of "Queen's Quarrel" (June).

 Some readers who own RGB monitors have asked how to change the character color in "SpeedScript-80." Load the program from 64 mode and POKE 4463,xxx, where xxx is a number between 128 and 143. To change the background color, use the COLOR command from 128 mode before loading SpeedScript-80.

Reader Donald E. Fulton has suggested a couple of useful modifications. POKE 2270,71 changes the 80-column display to 70 columns, so what you see on the monitor is what will be printed. If you change the margins, add one to the new column width and POKE it to 2270. Also, to speed up typing, POKE a 234 to each of the three locations 2795-2797.

• The Voyager 2 spacecraft has discovered some new facts about the planet Uranus, including the existence of at least ten previously unknown moons. Readers who typed in "Solarpix" (June) may want to modify the program.

In line 2440, change 14.5 to 14.6. In line 2510, change .67 to .72. The 5 in line 2710 should be changed to 15. And ten X's separated by commas should be added to line 2770, to represent the ten, as vet unnamed, moons.

> **COMPUTE**!'s GAZETTE TOLL FREE Subscription Order Line 1-800-247-5470 In IA 1-800-532-1272

# COMMODORE PLUS/4\_ COMPLETE **COMPUTER SYSTEM** AT BELOW DEALER COST! FREE

图:14

NOTE: Monitor not available. The Plus/4™ can hook up to your TV.

> Ideal for home or business! Perfect for programmers!

#### Factory new! Factory warranted by Commodore®. Built-in software for word processing, data processing, spreadsheets and 128 color graphics!

Commodore® designed this Plus/4™ specifically for programmers and small businesses! And then they made it VERY EASY to learn and use for novices. Popular business software is available for a variety of purposes. For programmers, this machine has easy-to-use powerful commands and 60K of usable memory. Can hook up as many as four disk drives.

Team up the computer with our compatible units of famous brand, factory reconditioned and warranted DISK DRIVE and DOT MATRIX PRINTER! Sorry, we can't print the brand name of the disk drive and printer. But phone us Toll-Free and we can tell you. With Disk Drive for data storage and Printer for "hard copies", you'll have a complete system...at low liquidation prices. Order TODAY!

Units sold individually or in any combination you desire.	Original List Price	YOUR
PLUS/4 COMPUTER Item H-1507-5035-001 Ship, hand: \$8.00	\$299.00	\$79
DISK DRIVE Item H-1507-3553-013 Ship, hand: \$8.00	\$269.00	<sup>\$</sup> 149
PRINTER Item H-1507-3831-005 Ship, hand: \$7.00	\$200.00	<sup>\$</sup> 119
TOTAL Ship, hand: \$23.00	\$768.00	\$347



Minneapolis, Minnesota 55441-4494

#### Additional Features of **COMMODORE PLUS/4**

WITH PURCHASE OF COMPLETE

SYSTEM 20 TOP GRADE FLOPPY DISKS

RETAIL VALUE

\$59.90

Data base of 999 records. Com-puter holds 99 lines of text before it must be transferred to disk drive. Excellent terminal for use with modem. 128 colors available for graphics. Split screen and windowing capabilities Compat-ible with all Commodore hardware except joystick and dataset. NOT compatible with C64 software.

#### **DISK DRIVE**

Intelligent, high-speed. External 5¼" floppy diskette recorder. 2K RAM, 16K ROM. Maximum stor-RAM, 16K ROM. Maximum stor-age of 170K formatted data: 35 tracks. Uses single sided, single density disk. Serial interface. Second serial port for chaining second drive or printer. Data transfer rate of 400 bytes per second.

#### DOT MATRIX PRINTER

PRINTER Bi-directional 6 x 7 dot matrix impact printer. 60 characters per second. Has upper and lower case letters, numerals and sym-bols. All PET graphic characters. Standard friction feed. Maximum of 80 columns width, dot address-able. CBM, ASCII character codes. Original plus maximum of two copies. Paper width: 4.5" to 8.5", Size: 13" W x 8" D x 3'/a" H. Weight: 6'/b lbs. Weight: 61/2 lbs.

Send the following items. (Minnesota residents add 6% si tax. Sorry, no C.O.D. orders.) SendCOMPLETE SYSTEM(s) Commodore Plus/4", [ Drive, Printer and Floppy Disks, Item H-1507-5035-019 at \$ each plus \$19 each for ship, handling. SendCOMMODORE PLUS/4" COMPUTER(s) Item H-15 5035-001 at \$79 each plus \$8 each for ship, handling. SendDISK DRIVE(s) Item H-1507-3533-013 at \$149 e plus \$8 each for ship, handling. SendPRINTER(s) Item H-1507-3831-005 at \$119 each r \$7 each for ship, handling. ] My check or money order is enclosed. (No delays processing orders paid by check, thanks to TeleCheck.) Charge:VISA*MasterCardeAmerican Express* Acct. No Exp/ PLEASE PRINT CLEARLY Name	.B. Direct Marketing C Kenium Lane No./Minn	orp. Item H- neapolis, MN 55441-4494	150
Drive, Printer and Floppy Disks, Item H-1507-5035-019 at \$ each plus \$19 each for ship, handling. SendCOMMODORE PLUS/4* COMPUTER(s) Item H-15 5035-001 at \$79 each plus \$8 each for ship, handling. SendDISK DRIVE(s) Item H-1507-3533-013 at \$149 e plus \$8 each for ship, handling. SendDISK DRIVE(s) Item H-1507-3831-005 at \$119 each for \$7 each for ship, handling. My check or money order is enclosed. (No delays processing orders paid by check, thanks to TeleCheck.) Charge: UISA* MasterCarde American Express* Acct. No Exp/ PLEASE PRINT CLEARLY NameAddress		linnesota residents add 6% s	ale
5035-001 at \$79 each plus \$8 each for ship, handling. SendDISK DRIVE(e) Item H-1507-3553-013 at \$149 e plus \$8 each for ship, handling. SendPRINTER(e) Item H-1507-3831-005 at \$119 each r \$7 each for ship, handling. My check or money order is enclosed. (No delays processing orders paid by check, thanks to TeleCheck.) Charge:VISA* MasterCarde American Express* Acct. No Exp/ PLEASE PRINT CLEARLY NameAddress	Printer and Floppy Disl	ks. Item H-1507-5035-019 at 1	
SendDISK DRIVE(9) Item H-1507-3553-013 at \$149 e plus \$8 each for ship, handling. SendPRINTER(s) Item H-1507-3831-005 at \$119 each p \$7 each for ship, handling. □ My check or money order is enclosed. (No delays processing orders paid by check, thanks to TeleCheck.) Charge: □ VISA* □ MasterCard <sub>®</sub> □ American Express* Acct. No Exp/ PLEASE PRINT CLEARLY Name Address	COMMODORE PLUS 001 at \$79 each plus \$	S/4" COMPUTER(s) Item H-1 8 each for ship, handling.	507
My check or money order is enclosed. (No delays processing orders paid by check, thanks to TeleCheck.) Charge: □ VISA® □ MasterCarde □ American Express® Acct. No Exp/ PLEASE PRINT CLEARLY Name Address	DISK DRIVE(s) Item 8 each for ship, handlir PRINTER(s) Item H-	n H-1507-3553-013 at \$149 ong.	
processing orders paid by check, thanks to TeleCheck.) Charge: UISA* MasterCarde American Express* Acct. No Exp/ PLEASE PRINT CLEARLY Name Address	th for ship, handling.		
Acct. No Exp Exp Exp Address	cessing orders paid by	check, thanks to TeleCheck.	
PLEASE PRINT CLEARLY Name Address	e: VISA® D MasterC	arde American Express®	
Address		Exp	-
Chi			
City			
State ZIP		ZIP	

Sign Here-

# **Sensational Prices!** . . On Our Most Popular Items!

WHY SHOP **ANYWHERE ELSE?** 

Switch Selectable

Our new cable connects your C-128 to any

color or monochrome monitor and lets you

switch-select 40-column color (color mo-

nitor only), or 40-column monochrome, or

80-column monochrome. A great way to use

80-columns on the C-128 without the

expense of an RGB monitor! No other cable

\$150.00-\$299.99

dore Electronics. Ltd. Foreign Orders add \$4.00. Heavy items ship at actual cost

\$300 & up

7.75

8.75

\$24.95

### from micro al ... THE **59**¢ DISKET

Are you paying too much for diskettes? Try our first quality, prime, 51/4" diskettes (no rejects, no seconds) at these fantastic sale prices and save, save, SAVE! Disks are packaged in boxes of 50; each box contains 5 shrink-wrapped 10-packs that include diskettes in sleeves, labels, and write-protect tabs.

Each diskette is certified to be 100% error free and comes with a lifetime warranty (if you have a problem, we'll replace the diskette). All diskettes include hub reinforcement rings and write-protect notch.

All diskettes are double density and work in either single or double density drives.

SS, DD Diskettes, Box of 50 32391 DS, DD Diskettes, Box of 50 32403

\$29.50-59¢ ea.!

\$34.50-69¢ ea.!

### POWER and PROTECTION FOR YOUR C-64!® POW'R PAK 64

Pow'r Pak is a replacement power supply (1.5 amp) for the Commodore 64\* ... but that's not all! Pow'r Pak also supplies two additional surge protected outlets (120V) for monitor, disk drive, or other peripherals. On/off switch. Fuse protection. Sturdy all-metal casing is ventilated for heat dissipation. Full 1 year warranty.

34910

\$49.95

219/259-7051

COMMODORE 64 is a registered trademark; and COMMODORE 128 is a trademark of Comr

#### **DUST COVER** and CARTRIDGE EXPANDER The Right Interface For All **EVERYTHING BOOK**" Your Printing Needs!! Plus \$22.95 SPECIAL OFFER FAST LOAD Get to know us by ordering this great dust cover for your C-64 or C-128 and our catalog, "The Everything Book for the C-64 and C-128 Home Computers," for \$2.95 (no extra ship-ping and handling charges). Cover is antistatic, translucent 8-gauge vinyi sewn to our exacting standards with reinforced seams. Discover the covince and easu chipping available form OFFER! cables and user's manual. Stop wearing out your computer by endless cartridge swapping! The Navarone cartridge expander features 3 cartridge slots. Reset the computer independently of the power switch. Cartridge slots are vertical for easy access — no blind fumbling behind the .....\$39.95 33565 GME Built-in buffer provides super high-speed printing for parallel printers. Cables and connectors included. From Cardco. Lifetime savings and easy shipping available from TENEX Computer Express! \$22.95 33227 3-slot Cartridge Expander warranty C-128 .....SCALL The cartridge expander is a great companion for the Epyx Fast Load 34484 \$2.95 cartridge -- you can keep it permanently installed plus have two sides free for other cartridges! SUPERCE This upgrade to the G-Wiz offers more speed, large buffer, and an 18" ribbon cable. From Cardco. Lifetime guaranty. 34216 Fast Load Cartridge (Sug. Retail \$39.95) \$24.95 31627 C-64 Dust Cover and Catalog (G1U) 38464 C-128 Dust Cover and Catalog (G1U) Fast Load Only \$22.95 31627 40502 ..... \$CALL with purchase of cartridge expander! SHIPPING CHARGES From Your Friends At We gladly accept **NO EXTRA FEE FOR CHARGES** ORDER AMOUNT CHARGE mail orders! less than \$20.00 \$3.75 τενεχ Ad ter P.O. Box 6578 \$20.00-\$39.99 \$40.00-\$74.99 4 75 G1U press South Bend, IN 46660 5.75 \$75.00-\$149.99 6.75 **Questions?** Call VISA

required.

40771

### basis (Remember-we don't charge for use of your credit card, impose excessive shipping fees, or use any other hidden extras to boost the price you pay. Due to the rapid change in prices in the computer industry, we can only meet prices at the time you place your order; we cannot adjust prices on items ordered or shipped on an earlier date.) Another plus for charge card customers — your charge card is billed at time of shipment only for the items shipped — no early billing. no long wait for the merchandise you already paid for. -----

INDUS

* THE BEST PRICES * * THE BEST SERVICE *		COMMODORE-REA Fastext 80 80-column dot-matrix print includes interface/cable (no	ter from Smit	h-Corona needed),	ONLY \$11495!
1670 Modem EPSON FX-85 FX-286	SCALL SCALL SCALL	G-Wiz Interface S'MORE Super-G	\$CALL \$CALL \$CALL		orks m House ion, and many more!
COMMODORE C-128" Computer 1571 Disk Drive 1902 Monitor	SCALL SCALL SCALL	STAR MICRONICS NX-10 SG-10C CARDCO	SCALL SCALL	Epyx Broder Infocor	

80 cps, bi-directional printing, friction feed (tractor optional), six character sizes, some graphics capabilities. 41740 Fastext 80 Printer 41755 Tractor for Fastext 80 \$114.95 \$19.95

LOWEST PRICES IN U.S.A.!

We can offer you some of the lowest prices in the country on the most popular printers, mon-

itors and interfaces. Our normal prices are already low, but to make sure you get the best deal you can, we will also meet most competitive prices in this publication when placed on an equal

AXIOM

CARDCO

BMC

EPSON



#### **OUR BEST MONITOR VALUE EVER! 80-COLUMNS ON YOUR** COMPOSITE MONITOR!

The black matrix picture tube on this 14" compo site monitor provides impressive color. rich blacks, vivid colors and brilliant whites. Includes built-in audio speaker; controls for volume, brightness, contrast, color, tint and sharpness. One year warranty on parts and labor, 2 years on picture tube. From Samsung. Supply Limited! Order Today! 40728 

Monitor Cable (required). Works with C64, C128 (in composite mode). TI 99/4A and many others. 37424 \$7.95



#### WE VERIFY CHARGE CARD ADDRESSES. ORDER TOLL FREE 1-800-348-2778

# A Printer For All Reasons

#### Search For The Best High Quality Graphic Printer

The Results Are In We ran many printers through our battery of tests and this one came out first in its class. Our SP-1000, built by Seiko is a 100 characters per second, (12 horizontal by 9 vertical matrix), full bidirectional, logic seeking, true descender printer. The character matrix in NLQ (Near Letter Quality) mode is a very dense 24 (horizontal) by 18 (vertical).

**Features That Won't Quit** With the SP-1000 your computer can now print 40, 48, 68, 80, 96, or 136 characters per line. You can print in scores of style variations. You not only have standard Pica, Elite, Condensed and Italics, but also true Superscripts and Subscripts. Use **bold**, or *italics* to make the words stand out. Or, if you wish to be even more emphatic, <u>underline</u> the words. You can combine many modes and styles to make the variation almost endless.

#### Forms? Yes! Your Letterhead? Of Course!

The tractors are adjustable from 4 to 10 inches. You can also use single sheets, plain typing paper, your letterhead, short memo forms, labels, whatever you choose. Any size to 10" in width. It will even load your paper automatically. Multiple copies? Absolutely! Use forms up to 3 thick. Spread sheets with many columns? Just go to condensed mode printing and print a full 136 columns wide all on a standard 8½" wide page. Forget expensive wide-carriage printers and having to change to wide carriage paper.

An Extra Long Life (2.5 million character) ribbon cartridge is only \$11.00. Order #2001. You need absolutely nothing else to start printing—just add paper (single sheet or fanfold tractor).



The warranty has now been extended to 2 years and service centers are located nationwide for your convenience.

#### The Bottom Line:

- Commodore C-64 & C-128, Order #2200. graphics interface & cable built in. \$169.95
- IBM-PC and compatibles, Order #2100, \$189.95 plus 8' shielded cable #1103, \$16.95
- Apple IIc or MacIntosh, Order #2300, \$194.95 with cable, specify computer
- Standard Parallel with 36 pin Centronics connector. Order #2400, \$189.95 no cable
- Standard Serial with RS-232 (DB-25) Connector, Order #2500, \$189.95 no cable

Be sure to specify the order # for the correct version printer designed for your computer.

Interfaces and cables for other computers. Call 805/987-2454 for details.

Shipping in cont. US is \$10.00. UPS Blue is \$22.00.

# **Letter Perfect**

Now! Full Feature, 20 CPS, Letter Quality Printer only \$279.95

For those who need a Daisy Wheel Printer, our Daisy 1120 has it all. To start with, it has a front control panel with indicators for Pitch Selection which allows for 10, 12 or 15 pitch or Proportional Space printwheels. There is a Select (Online) button with indicator and a Line Feed button. You can also set Top-of-Form or Form Feed with the touch of a button. Other indicators include Power and Alarm. The built in 2K buffer allows a page or two of concurrent printing and use of your computer for the next job. To really take advantage of your printer's optional features, the automatic

Cut Sheet Feeder eliminates tiresome single page handling and the adjust able Tractor Feed option handles all continuous form paper.

Best of all the Daisy 1120 is quiet: only 58 dB



**Total Compatibility** The Daisy 1120 uses 96 character Diablo<sup>\*</sup> compatible printwheels. At 15 pitch you can print 165 columns—a must for spreadsheets.

The Daisy 1120 uses the Diablo Hytype II " standard ribbon cartridges, also universally available.

Not only is the hardware completely compatible, the control codes recognized by the Daisy 1120 are Diablo 630 \* compatible (industry standard). You can take advantage of all the great features of your word processing package and automatically use superscripts, subscripts, automatic underlining, boldface and doublestrike.

The printer has a set of rear switches which allow the use of standard ASCII as well as foreign character printwheels. Page length can be set to 8, 11, 12, or 15". The Daisy 1120 can also be switched to add automatic line feed.

Try the Daisy 1120 for 2 weeks. If you are not satisfied we will issue a prompt refund. 1-year parts and labor warranty is included.

**The Bottom Line** Aprotek Daisy 1120 (Order #1120) **\$279.95** w/standard Centronics parallel interface, 2K buffer, ribbon and printwheel. Shipping in cont. US is \$11. UPS Blue is \$24.

#### **Options:** Compare our prices!

Auto Cut Sheet Feeder (#1110) \$185. Shipping \$7. Bidirectional Tractor Feed (#1112) \$75. Shipping \$5. Interfaces for most computers are available—call.

**ORDERING INFORMATION** California residents add 6% tax. All prices are cash prices — VISA and MC add 3% to total. We ship the next business day on money orders, cashier's checks, and charge cards. A 14-day clearing period is required for checks. Prices subject to change— CALL. Dealer inquiries invited.

For information call 805/987-2454

TO ORDER CALL TOLL FREE

1 (800) 962-5800 - USA

1 (800) 962-3800 - Calif.

Or send order to:

1071-A Avenida Acaso, Camarillo, CA 93010

(8-8 PST)

DEPT, CG

# First, Fast... and Still the Best!

We're the first company to offer fast, expert Commodore service anywhere in the USA. And we're still the best!

For one low price, we repair all problems on most types of Commodore equipment. All regular repairs carry a 30-day warranty, with a full-year warranty available for only \$30 more. For preventive maintenance, we also offer a 1-Year service Contract at a savings of \$20.00. Check our low prices!

	Repair with 30-day Warranty	Repair with 1-Year Warranty	1-Year Service Contract
C-64 or C-128 Computer	\$59	\$89	\$69
1541 or 1571 Drive	65	95	75
1702, 1802 or 1902 Monitor	75	105	85
MPS-801, 802, 1525 or 1526	59	89	69
1541 or 1571 alignment (only)	Just \$29.95		

And as an extra benefit — our repair customers are eligible for big discounts on software and hardware purchases.

Call for best prices on Amiga, Okidata and Epson.

# **FREE PERMANENT FIX**

A \$69.95 value — includes alignment and modification to stay in alignment. FREE for a limited time with any 1541 repair!

# For fast, expert service ... Just call our toll free number today! **1-800-624-6794**

(For your convenience, have your equipment serial number and credit number ready. Checks and money orders also accepted). Add \$7.50 for shipping — includes two-day air service anywhere in the Continental USA. For APO-FPO and P.O. Box addresses, add \$15.00 for shipping (excluding air freight).





3402-E W. Wendover Ave., Greensboro, NC 27407 1-800-624-6794 or (919) 299-0391



**OF AMERICA** 

Welcome. Call for recent price reductions and new rebate information. Plus shipping and handling. No returns without return authorization number. IN CONTINENTAL USA ONLY. APO PLUS FPO EXTRA.

1-800-631-1003 **81 TERMINAL DRIVE** 1-800-548-0009 PLAINVIEW, NY 11803

# When you want to talk computers. When you want to talk price.



KEYBO	CHEATSHEET®
only 5	PLASTIC LAMINATED
COMMODORE 128" DIE-CUT	COMMODORE 64" CUT-OUT-YOURSELF ON DOTTED LINES BASIC MANAGER SMART 64 TERMINAL BLANKS (set of 3) OMNIWRITER SPEEDSCRIPT CALC RESULT ADVANCED PAPERCLIPP SPRITES ONLY CALC RESULT EASY PILOT SUPERBASE 64 COMAL PRACTICALC II TERM 64 CONSULTANT PRACTICALC 64 VIDTEX
BASIC 7.0       FOR THE BEGIN         BLANKS (not laminated)       MULTIPLAN         DISK 1571       PAPER CLIP 128         EASY SCRIPT       SUPERBASE 128         FLEET SYSTEM 2 & 3       WORDPRO 128         FREE Keyboard Extender With C-128 Ord	INER DISK 1541 DFOR THE BEGINNER VIP TERMINAL DOODLE HES MON 64 VIZASTAR EASY CALC HES WRITER WRITE NOWI /64 EASY SCRIPT MULTIPLAN 801/803 PRINTER FLEET SYSTEM 2 SCRIPT 64 1526/802 PRINTER FLIGHT SIMULATOR II SIMONS' BASIC FPSON RX/FX 80
✓ SAVES TIME - ENDS FRUSTRATION ✓ GET TO KNOW YOUR SOFTWARE BETT ✓ FITS OVER KEYBOARD	information, placing your most valuable computing tool at your fingertips. We take time to learn and use each program before designing a Cheatsheet. For quick-
COMMANDS AT YOUR FINGERTIPS LEARN NEW SOFTWARE FASTER, EASIE STURDY PLASTIC LAMINATE UNBEATABLE PRICE!!	reference, commands are grouped according to function. The actual keystrokes are in
SOFTWARE !!! NOW buy your SOFTWARE from LEROY at 20% OFF list price (hundreds of titles available) SPECIAL OFFER	THE PROBLEM SOLVER EQUIPMENT STAND By LEROY
Buy any software package (minimum \$25.00 order) and get a FREE LEROY'S CHEATSHEET of your choice! Superscript Superscript Superscript	LIST \$22.IAL SPECIAL \$19.95 \$19.95 plus shipping
	SPECIALLY DESIGNED FOR COMMODORE COMPUTERS VINYL COATED - 1/4" DIAMETER WELDED STEEL CONSTRUCTION REEPS EQUIPMENT COOLER
Brotentund Schulare SHIPPING AND TERMS: \$1.00 shipping per order U.S. & Canada \$3.00 for foreign orders	18" WIDE       4" HIGH       11" DEEP         PUTS YOUR CRT AT EYE LEVEL       DEQUIPMENT STAND         SUBTOTAL       SHIPPING
STANDS \$3.00 shipping EACH 48 states \$5.00 Canada, Hawaii, Alaska U.S. funds NO C.O.D. CHEATSHEET PRODUCTS INC P.O. Box 111368 PITTSBURGH, Pa. 15238 (412) 781-1551	6% TAX PA. RESIDENTS TOTAL OF ORDER MC/VISA #EXPIRES NAME ADDRESS CITYSTATEZIP

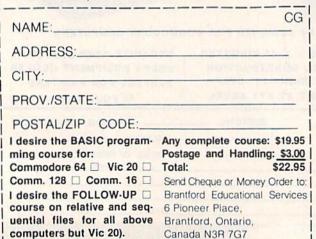
# ATTENTION ALL COMMODORE 64, VIC 20, COMM. 16 AND COMMODORE 128 OWNERS

A complete self-tutoring BASIC programming course is now available. This course starts with turning your computer on, to programming just about anything you want! This course is currently used in both High School and Adult Evening Education classes and has also formed the basis of teacher literacy programs. Written by a teacher, who after having taught the course several times, has put together one of the finest programming courses available today. This complete 13 lesson course of over 220 pages is now available for the COM-MODORE 64, VIC 20, COMMODORE 16 and the COMMODORE 128 and takes you step by step thru a discovery approach to programming and you can do it all in your leisure time! The lessons are filled with examples and easy to understand explanations as well as many programs for you to make up. At the end of each lesson is a test of the information presented. Furthermore, ALL answers are supplied to all the questions and programs, including the answers to the tests. Follow this course step by step, lesson by lesson, and turn yourself into a real programmer! You won't be disappointed!

We will send this COMPLETE course to you at once for just \$19.95 plus \$3.00 for shipping and handling (U.S. residents, please pay in U.S. funds). If you are not COMPLETELY satisfied, then simply return the course within 10 days of receipt for a FULL refund.

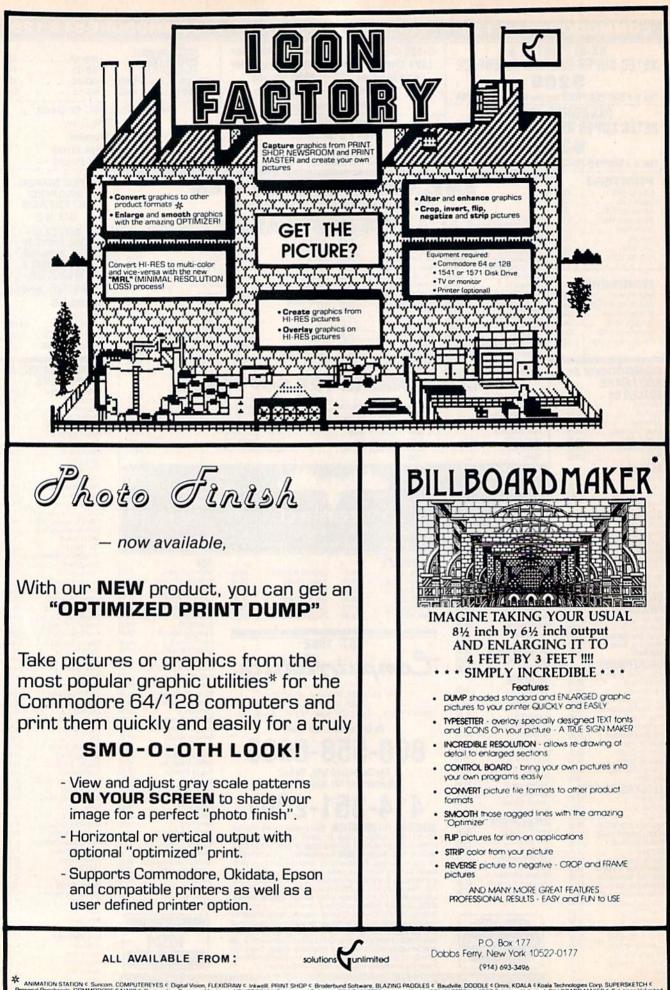
FOLLOW UP COURSE for those with very limited file programming experience - set up your own personal and business records! — disk drive a must — same author same guarantee — same cost— this course for all computers except Vic 20.

Fill in the coupon or send a facsimile.





COMMODOR	E64&128	COMMODORE 64& 128	- COMMODO	RE 64 & 128
NX-10 PRI XETEC SUPER GRA \$29 This is a SHIPPED PRICE ar	NTER & Phic Interface 99	C-128 Computer 1902A RGB Monitor 1571 Disk Drive 1750 RAM Expander 1670 Modem 1350 Mouse MPS 1000 Printer	NX-10 Call	SD-10
PANASONIC 1091 & XETEC SUPER GRAPHIC INTERFACE \$309 This is a SHIPPED PRICE anywhere in continental USA		Call for Latest Prices Commodore 64 1541 Disk Drive 1802 Monitor Call for Latest Prices	Commodore 64C W/Geos 1541C Disk Drive 1802C Monitor 1581C 3.5 Disk Drive Call for Latest Prices	
PRINTERS Legend 1080 209 Legend 808 169	MA	IGA COMPUTER SYST Call for Availability and Pricing	EM	XETEC SUPER- GRAPHIC INTERFACE
Panasonic 1091239 Panasonic 1080215 Silver ReedCall EpsonCall Juki 5510Call Toshiba 321529	Hacker	AMIGA SOFTWARE Skyfox 2995 Ultima 3 41.95 Artic Fox 2995 Maxiplan 99.95 Marble Madness 34.95 Maxidesk 49.95 Return/Atlantis, 29.95 Maxicom 39.95	Speller Bee	69.95 SPECIAL GOLDSTAR 13" COLOR COMPOSITE
MONITORS NAP Amber	Music Studio	Adventure Const.         .29.95         Silent Service         .27.95           Chessmaster 2000.         .32.95         Mean 18	Monkey Business         19.95           Winnie The Pooh         19.95           Infocom         Call           DB Man         69.95           Lattice         Call           Amega I Meg/Upgrade         Call           A Filer         34.95           A Report         34.95           A Term         34.95           A Disk         20.95	MONITOR 134.95 delivered MODEMS Commodore 166049.95 Westridge 6420Call Commodore 1670139
COMMODORE 64 SOFTWARE ABACUS 64 Chartpak 31.95 Cad-Pak 31.95 Powerplan 31.95 Super C Compiler 59.95 Super Pascal 44.95 Basic Compiler 31.95 Forth 31.95	One on One	The Pawn         29.95           MMODORE         1.28         SOFTW           69.95         Home Pak         34.95         Basic Compi           49.95         Superscript 128/Spell         54.95         Chart-Pak 12           49.95         Superscript 128/Spell         54.95         Cad-Pak 12           49.95         Sylvia Porter-128         49.95         Super Compo           54.95         Sylvia Porter-128         49.95         Super Supe	iler 128	MISCELLANEOUS 64 SOFTWARE Sublogic Football
ACCESS Mach V-Cart		6.95 HB.95 中iた亡白iたロ Silv Per Specials* FOR C-64/C-1 ecial Prices Effective Now Thru October 31, 19		Ultima III
INCLUDED Cal-Kit-D	EPYX           Fast Load-Cart         24.95           The Eidolon-D         24.95           Winter Games         24.95           Summer Games II-D         24.95           Vorpal Utility         22.95           Movie Monster         24.95           Vord Karate         19.95           Super Cycle         24.95	MINDSCAPE         Lords of Midnight         20.95           Color Me.         .20.95         Lusher Profile         .20.95           Crossword Magic         .34.95         Lusher Profile         .20.95           Perfect Score         .49.95         Infiltrator         .20.95           Juake Minus One         .20.95         Bop N Wrestle         .20.95           Shadowtire         .20.95         Pixel's Gamemaker         .20.95           EST.         1982         1982	SSI         27.95           Wizard's Crown         27.95           50 Mission Crush-D         24.95           Cosmic Balance-D         24.95           Germany 1985-D         37.95           Professional Colf-D         24.95           Broadsides-D         24.95           Guestron-D         24.95           Field of Fire-D         24.95           Field of Fire-D         24.95           Carrier Force-D         37.95	Brimstone-D         27.95           The Hobbit-D         23.95           Europe Ablaze-D         33.95           Animation Station-D         25.95           Kung Fu Master-D         25.95           Spy vs. Spy Vol. II-D         23.95           Internat'l Hockey-D         19.95           Fourth Protocol-D         23.95           Blazing Paddles-D         24.95
BI-80 Card         59.95           BRODERBUND         Bank Street Writer-0         .34.95           Print Shop-0         .22.95         Streteka-0         .20.95           Champ Loderunner-D         .23.95         Print Shop Graphics-0         .19.95           Print Shop Refill         .16.95         Prit. Shop Refill         .19.95           Prit. Shop Companion	Champion Wrestling         .24.95           World Games         .24.95           Destroyer         .24.95           INFOCOM         .29.95           Enchanter-D         .24.95           Infidel-D         .29.95           Planetfall-D         .27.95           Planetfall-D         .27.95           Storcerer-D         .27.95           Starcross-D         .29.95	P.O. Box 17882, Milwaukee, WI 53217 ORDER LINES OPEN Mon-Fri 11 a.m 7 p.m. CST • Sat. 12 p.m 5 p.m. CST To Order Call Toll Free	Brakthu Ardennes-D	Super Huey-D
Bank St. Filer	Suspended-0         29 95           Witness-D         24 95           Sea Stalker-D         24 95           Zork I, II or III-D         27 95           Wishbringer-D         24 95           Spelibreaker-D         22 95           Ballyhoo         27 95           Leather Goddess         27 95           MicROPROSE         795	800-558-0003 For Technical Info, Order Inquiries, or for Wisc. Orders 414-351-2007	Wings of War-D         .24 95           Mech Brigade-D         .37.96           Battle/Antietnam         .32.95           Panzer Grenider         .24 95           USAAF         .37.95           Phantasie II         .27.95           Rings of Ziffin         .27.95           Battle Group         .39.95           Nam         .27.95           Gettysburg         .33.95	Alternate Reality
Music Construction-D11.95           Pinball ConstrD11.95           Skyfox-D	Silent Service-D         23 95           Gunship-D         23 95           Accrojet-D         23 95           F-15 Strike Eagle-D         23 95           Decision in Desert         27 95           Kennedy Approach-D         23 95           Crusade in Europe-D         23 95           Conflict in Vietnam         27 95	ORDERING INFORMATION: Please specify system. For fast delivery send cashier's check or money order. Personal and company checks allow 14 business days to clear. School PQ's welcome. C.O.D. charges are \$3.00. In Continental U.S.A. include \$3.00 for software orders, 4% shipping for hardware, minimum \$4.00. Master Card and Visa orders please include card #, expiration date and signature. Wi residents please include S% sales tax. HI, AK, FPO, APO, Puerto Rico and Canadian orders, please add 5% shipping, minimum \$5.00. All other foreign orders add 15% shipping, minimum \$1000. All orders shipped outside the Continental U.S.A. are shipped first class insured U.S. mail. If foreign shipping are seceed the minimum amount, you will be charged the additional amount to get	TIMEWORKS Business Systems-D39.96 Word Writer/Spell-D34.95 Swittcate w/Sideways. 34.95 Data Manager II-D	On Field Football         20.95           Star League Baseball         17.95           On-Court Tennis         20.95           Freeze Frame         34.95           The Pawn         29.95           Vizistar XL8         79.95           Hidden Assets         Call           Adv. Music System         54.95           Spittire 40         23.95           AC.E         16.95           Maxi Basic         27.95           Fantastic Four         19.95
Lords of Conquest	MasterCard No SL	your package to you quickly and safely. All goods are new and include factory warranty. Due to our low prices all sales are final. All defective returns must have a return authorization number. Please call (414) 351-2007 to obtain an R.A.# or your return will not be accepted. Prices and availability subject to change without notice.	VISA Visa	Panastic Poil         19-35           Rescue Raiders         24-95           Light Lab         .34-95           Ace of Aces         .19-95           Fight Night         .19-95           Hole in One + 6         .16-95           Geos         .39-95           Deceptor         .19-95



ANIMATION STATION & Suncom. COMPUTEREYES & Digital Vision, FLEXIDRAW & Initwelli, PRINT SHOP & Broderbund Software, BLAZING PADDLES & Baudville, DODDLE & Omni, KOALA & Koala Technologies Corp. SUPERSKETCH & ersonal Peripherals, COMMODORE 84/128 & Commodore Business Machines, NEWSROOM & Springboard Software, PRINT MASTER & Unison Workl, ICON FACTORY & 1986 Solutions Unlimited, BILLBOARD MAKER & Solutions Unlimited BILLBOARD MAKER works with all of the above except NEWSROOM and PRINT MASTER and only with "Screen Magic" section of PRINT SHOP)



SOFTWARE ONLY — Prepaid orders over \$50 receive free shipping via UPS in continental U.S. Please add \$2 orders under \$50. HARDWARE and all orders requiring shipment via U.S. Post Office are subject to additional freight charges. Add \$5 for COD orders. VISA/MasterCard orders add \$2 service charge. Ohio residents add 5.5% sales tax. Personal checks require a three-week waiting period. No waiting when paid by credit card, certified check or money order. All items subject to availability and price change. PLEASE CITE AD NUMBER WHEN ORDERING. ALL RETURNS MUST BE ACCOM-PANIED BY AN AUTHORIZATION NUMBER.



### THE ULTIMATE CONTROL INTERFACE

Compatible with C64, C128 in 64 & 128 modes, and C128 in CP/M mode



Universally applicable dual 6522 Versatile Interface Adapter (VIA) board. Intelligently control almost any device. Perform automated testing. Acquire data for laboratory and instrumentation applications. Provides four 8-bit fully bidirectional I/O ports & eight handshake lines. Four 16-bit timer/counters. Full IRQ interrupt capability. Expandable. Includes extensive documentation and programs on disk. \$169 postpaid USA. Each additional board \$149.

#### SYMBOL MASTER MULTI-PASS SYMBOLIC DISASSEMBLER

The original and best is now even better with Version 2.0! Disassembles any 6502/6510/undoc/65C02/8502 machine code program into beautiful source. Includes both C64 & C128 native mode versions. Learn to program like the experts! Adapt existing programs to your needs! Outputs source code files to disk fully compatible with your MAE, PAL, CBM, Develop-64, LADS, Merlin or Panther assembler, ready for re-assembly and editing, 100% machine code and extremely fast, 63-page manual, Advanced and sophisticated features far too numerous to detail here. \$49.95 postpaid USA.

#### **PROFESSIONAL UTILITIES & RESOURCES**

- C64 Source Code. Most complete available reconstructed. extensively commented and cross-referenced assembly language source code for Basic and Kernal ROMs, all 16K. In book form, 242 pages. \$29.95 postpaid USA.
- PTD-6510 Symbolic Debugger for C64. An extremely powerful tool with capabilities far beyond a machine-language monitor. 100-page manual. \$49.95 postpaid USA.
- MAE64 version 5.0. Fully professional 6502/65C02 macro editor/assembler, 80-page manual, \$29,95 postpaid USA.


SCHNEDLER SYSTEMS 1501 N. Ivanhoe, Dept. 610, Arlington, VA 22205 Information/Telephone Orders (703) 237-4796. VISA/MasterCard

# You Have a Choice.



CP Numeric Keypad, Deluxe Model

- · Top quality, low profile key switches for smooth, reliable data entry.
- · Easily connected with computer keyboard.
- · No software is required. 100% Compatible with all programs.
- Available for Commodore 64, SX-64\*, VIC-20 and Apple IIe Computers. · One year warranty and available in three models:



- Has better features than the original one at \$39.95.
- Is serviceable, NOT disposable.
- · Works dependably with one year warranty.
- For Commodore and Atari\* Computers.

= = Computer Place (213) 325-4754 23914 Crenshaw Blvd.

#### Torrance, CA 90505

Deluxe \$69.95

Requires adaptor at additional cost. VISA, MC & AE accepted. No C.O.D. Add \$3.00 shipping. CA residents add 6.5% sales tax. Dealer inquiries welcome. Commodore 64, SX-64 and VIC-20 are trademarks of Commodore Business Machines, Inc. Atari is the trademark of Atari Corp., Apple IIe is the trademark of Apple Computer, Inc.

# **Commodore Compatible** and only. . . \$139.00



#### FSD-1 51/4"Disk Drive Directly replaces the Commodore 1541 disk drive.

The FSD-1 Disk Drive is a versatile and efficient disk drive built for the Commodore series of personal computers. This disk drive is fully compatible with the Commodore 64 computer and directly replaces the Commodore 1541 Disk Drive, giving much better performance in terms of data loading and writing speed and memory buffer size.

#### **Special Features**

- · Full 6 month warranty-your assur-
- ance of quality Slim line construction-to fit in those smaller places
- Vented metal chassis-to run cool and efficient always
- Dual serial port with chaining option for
- expandability 5¼" industry standard format Positive lever lock-to eliminate the
- pop out" problem
- Built especially for C-64 users
- Remember, no sales tax in Oregon.

#### To Order call toll free 1-800-356-5178

Visa and MasterCard are welcome. Allow \$800 shipping and handling. Or mail your order with check or money order to:



Emerald Component International 541 Willamette Street Eugene, OR 97401 Tel. 503-683-1154



# "TAKE A BYTE OUT OF THIS"

----

#### ABACUS

9.95
9.95
2.95
9.95
5.95
9.95
<b>i9.95</b>
9.95
9.95
9.95
9.95
9.95
9.95
12.95
15.95
15.95
9.95
5.95

#### BRODERBUND

Karateka	\$19.95
Music Shop	27.95
P/S Library 1-2-3	15.95
Print Shop	26.95
Print Shop Companion	21.95

MICRO LEAGUE	
General Managers Disk	.\$24.95
Micro League Baseball	. 24.95
Team Disks	. 16.95

RIBBON	
Axiom Elite 5 LCD\$	5.95
Brother 15, 25, 35	5.95
Commodore 1525	6.95
Commodore 1526	6.75
Epson 185	6.95
Epson 85	4.95
Epson mx, fx, rx 100	6.95
Epson mx, fx, rx, 1x 80	4.75
Gorilla Banana	6.95
Juki 6000	4.95
Juki 6100	3.95
Legend 880, 1080, 808	6.75
MPS 801	5.75
MPS 803	6.95
OKI 182, 192	9.75
OKI 82, 92, 83, 93	2.25
SG 10-15	2.25

#### (Min. 6 per order)

#### INFOCOM

Ballyhoo	\$24.95
Enchanter	21.95
Hitchhicker's Guide	21.95
Invisiclues (all)	6.00
Sorcerer	24.95
Spellbreaker	26.95
Wishbringer	22.95
Witness	22.95
Zork 1-2-3	25.95
Trinity 128	24.95
PRECISION	

\$56.95

46.95

46.95

Superbase 128.

Superbase 64. Superscript 128

Superscript 64.

DIGITAL SOLUTIONS Paperback Filer 128 \$31.95 Paperback Filer 64 24.95 Paperback Planner 128 31.95 Paperback Planner 64 24.95 Paperback Writer 128 31.95 Paperback Writer 64 24.95		NEW RELEASES Worlds Karate Champ Sublogic Football Wizards Crown 2 on 2 Basketball Micor League Box Score Stat Compiler Star Fleet 1 Spitfire 40 Font Master II Commando 3 in 1 Brian Bloodaxe/ Revelations/Quovadis Mind Pursuit Mind Mirror Spell of Destruction Trinity 128 Geos	\$18.95 27.95
MICROPROSE	FFFF	Paperback Filer 128 Paperback Filer 64. Paperback Planner 128 Paperback Planner 64. Paperback Writer 128. Paperback Writer 64.	\$31.95 24.95 31.95 24.95 31.95

MICROPROSE
Conflict in Vietnam \$24.95
Crusade in Europe
F-15 Strike Eagle
Silent Service. 21.95

#### SPRINGBOARD

	20.95 24.95 30.95
AICP Disk Drive Cleaner\$ Disks (10) Printer Head Cleaner	7.95
ACCESS Leader Board Leader Board Tournament Disk	24.95 14.95 30.95

Mach					30.95
Mach	5			* * + * *	20.95
		-	A		
Bard's	Tale				24.95
Carrie					

dille at wal	20.00
Europe Ablaze	29.95
Heart of Africa	24.95
Lords of Conquest	24.95
Movie Maker	24.95

#### TIMEWORKS

Data Manager 128	\$42.95
Data Manager II.	29.95
lectronic Checkbook	16.95
Money Manager	16.95
Sideways	18.95
Swift Calc 128 w/Sideways	42.95
Swift Calc 64 w/Sideways	29.95
Nord Writer 128 w/Speller	42.95
Nord Writer 64 w/Speller	29.95

#### ACTIVISION

¢20 05

CGHL	Iter Ego. \$29.95 ross Country Road Race. 19.95 amemaker. 24.95 acker. 21.95 ittle Computer People. 21.95 lindshadow. 19.95
ł	ACCESSORIES WICO Boss Joystick. \$11.50 WICO Bat Handle Joystick. 15.50 WICO Three Way Joystick. 18.95 Disk Notcher. 6.50 Kratt Joystick. 6.95 Data Case (50). 7.95 Flexidraw 99.95 Xetek Graphic Interface. 64.95 Xetek Jr. 44.95
	BATTERIES INCLUDED

Consultant 64/128	\$39.95
Paper Clip 64/128	. 39.95
Paper Clip w/spell 64/128	49.95

ACCOLADE	
Dambusters	18.95
Fight Night	
Hard Ball	
Law of The West	
	18.95

#### SUBLOGIC

Flight Simulator II	\$34.95
Football	27.95
Jet	27.95
Scenery Disks 1-6	14.95 ea

#### KOALA

Koala Printer Utility 16.95	)	
	;	
Programers Tool Kit	;	

MINDSCAPE	E	
Bop and Wrestle	\$18.95	
Infiltrator	18.95	
Halley Project	24.95	

#### EPYX

Fast Load	23.95
Multiplan 64/128	40.95
Programmers Tool Kit	27.95
Vorpal	21.95
World Karate Championship	18.95
Worlds Greatest Baseball	23.95
******	*

SPECIAL SAVINGS FREE PRINTER HEAD **CLEANER KIT** with every **RIBBON ORDER** \* \* \*

HOT SELLERS		
AICP Disks (10)	.\$ 7	.95
Printshop Companion CadPak 64	. 21	95
CadPak 64	. 29	.95
Mach 128 Koala Pads	. 30	.95
Koala Pads	. 42	.95
Bard's Tale	24	.95
Leader Board	. 24	.95
News Room	. 30	.95
CadPak 128	. 45	.95
Ultima IV	. 39	.95
COMMODORE HARDY		
C-1571	225	00
C 1020	275	00
C-1571 C-1920 C-1670 Modem 1200	155	00
C-1350 Mouse	49	95
0 1000 10000000000000000000000000000000		
FIREBIRD		
File Colossus Chess IV Frankle Goes To Hollywood Music Systems Advance Music Systems	.\$18	.95
Colossus Chess IV	. 21	.95
Frankie Goes To Hollywood	. 21	.95
Music Systems	. 24	.95
Advance Music Systems	. 49	.95
2 Games in One		
Gerry The Germ/ Microcosm	-	- 2
Microcosm	\$13	.95
Willow Pattern		
Chimera UnderWurlde	. 13	.95
UnderWurlde		
Sabre Wulf	. 13	.95
Booty/Cylu Runestone/The Helm	. 13	.95
Runestone/The Helm	. 13	95
Chicken Chase/Rasputin	. 13	.95
Battle of Britian Battle for Midway		or
Battle for Midway	. 13	.95
ARC of Yesod Nodes of Yesod		05
Nodes of Yesod	. 13	.95
AMIGA SOFTWAR	E	
Borrowed Time	\$27	95
Hacker	27	95
Mindshadow	27	95
Hacker Mindshadow Music Studio Aegis Animator w/Images	37	95
Aegis Animator w/Images	. 89	95
Aegis Draw	.124	95
Archon	29	95
Deluxe Paint	. 72	95
Deluxe Paint	29	95
Poque	24	05

HOT SELLERS

Rogue 24.95 24.95 29.95 32.95 Temple of Apshai Trilogy. Master Type. Halley Project Racter

FREE CATALOG with every purchase

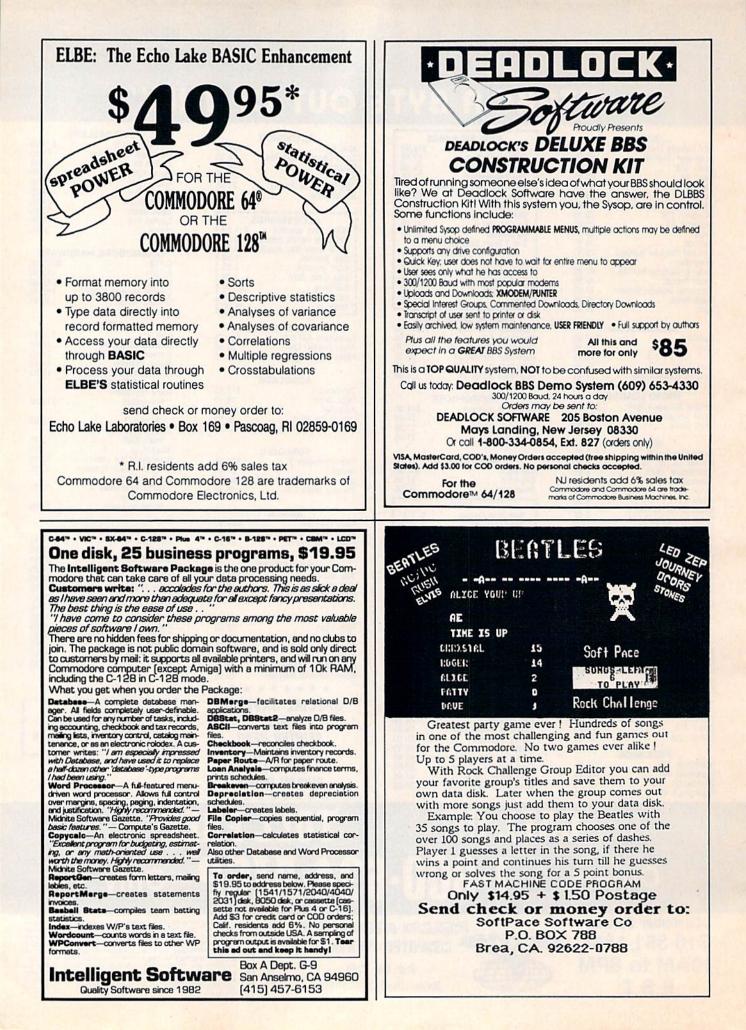
# CALL US Orders Only

**Customer Service** 718-351-1864 10AM to 6PM E.S.T.



AMERICAN INTERNATIONAL COMPUTER PRODUCTS P.O. Box 1758 Staten Island, N.Y. 10314

0 R D Ē N R F 0 In stock items shipped within 24 hours for prepaid orders (cert. check, visa. m/c.) C. O. D. orders accepted, please add 34.00, must be cash or cert, check ONLY. NY State Residents add 8% % sales tax. Advertised prices reliect a 4% discount for cash, credit card add 4%. All orders add 33.50 shipping and handling, within the Continental U.S. International orders add 515.00 + shipping & handling. Personal checks allow 2 wis. for clearance. Availability and Pricing subject to change without notice. Orders over 515.00 + science free shipping in Continential U.S. School inquiries invited. Make all checks payable to American International Computer Products. DEFECTIVE EXCHANGES ONLY. REQUIRE RETURN AUTHORIZATION NUMBER.



# **Software Discounters** of America

For Orders Only-1-800-225-7638 PA Orders-1-800-223-7784 Customer Service 412-361-5291

### **Open Saturday**

· Free shipping on orders over \$100 in continental USA

S.D.

- No surcharge for VISA/MasterCard
- Your card is not charged until we ship

ABACUS Basic 128 Cad Pak 128 Chart pak 128 Cobol 64 CALL FOR Power Plan 64 PRICES Super C 128 ACCESS Beach Head 2 (D) \$24 Leader Board Golf (D)\$25 Leader Board Tourn. Disk #1 \$14 Mach 5(R) \$23 Mach 128 (R) \$33 Tenth Frame (D) \$25 ACTIVISION Alter Ego (Male or Female) . . \$33 Borrowed Time (D) ... \$19 Garry Kitchen's Gamemaker (D) . Great American \$25 Cross-Country Road Race (D) Hacker (D) . Hacker 2 (D) \$19 \$23 Little Computer People (D) \$23 Mindshadow (D) \$19 Music Studio (D) \$23 Murder on the Mississippi (D) \$23 Space Shuttle (D) \$19 ACCOLADE Ace of Aces (D) Dambusters (D) \$19 \$19 Deceptor (D) Fight Night (D) \$19 \$19 Hard Ball (D) \$19 Law of the West (D). PSI-5 Trading Co. (D). \$19 AMERICAN EDUCATIONAL Biology (D) French (D) \$14 Grammar (D) Science: Grades 3/4(D) \$14 Science: Grades 5/6(D) \$14 Science: Grades 7/8(D) \$14 Spanish (D) \$14 U.S. Geography (D) \$14 World Geography (D) \$14 \$14 World History (D) ARTWORX Beach Blanket Volleyball (D) Bridge 4.0 (D) \$12 \$16 Cycle Night(D) \$12 Equestrian Show Jumper (D) \$12 Strip Poker (D) \$21 Data Disk #1 female \$16 ARTWORX PX Baker St. Detective (D) \$7 Jumpin' Jimmy (D) Pro Boxing (D) . \$7 AVALON HILL Gulf Strike (D) . Mission Thunderhead (D) ... \$16 Super Bowl Sunday (D) \$21 SBS 1984 Team Disk \$14 SBS 1985 Team Disk Call SBS Champs Disk .\$14

Spitfire '40 (D) ..... \$23 BATTERIES INCLUDED Consultant (64 or 128) \$39 Home Pak (D). \$33 Paperclip w/Spell 64 or 128. Paperclip II 128 BERKELEY \$49 SOFTWORKS Geos (D) \$39 BRODERBUND Bank St. Filer (D) .... \$33 Bank St. Mailer (D) ... \$33 Bank St. Writer (D) \$33 Bank St. Speller (D). \$33 Breakers (D) . Carmen Sandiego (D) \$23 Music Shop (D) ..... \$29 Print Shop (D) \$26 P.S. Companion (D). \$23 P.S. Graphics Library #1, #2, or #3 ... \$16 Ea Type! (D) CARDCO Calc Now (D) ... File Now (D) ... \$14 \$14 Freeze Frame (R)... Graph Now (D) \$33 \$14 Hidden Assets (R) \$40 Mail Now (D) . \$14 S'more (R) ..... Super G Pr. Int. \$44 w/16K Buffer .... Write Now (R) \$40 \$19 CBS Argos Expedition (D) . \$9 Big Bird's Funhouse(R) . \$9 Big Bird Spc. Del. (R) . \$9 Ernie's Big Splash (D) . \$9 Ernie's Magic Shapes (R) \$9 Grover's Animal Math Mileage (D) ..... \$9 Movie Musical Madness (D) .... Railroad Works (D) \$9 .\$9 Sesame St. Pals Around Town (D) \$9 Success w/Algebra . Call Success w/Math ... Call Timebound (D). Weather Tamers (D) . . \$9 CMS General Accounting 128 ... \$119 DATA EAST Commando (D) \$23 Karate Champ (D) \$23 Kung Fu Master (D) \$23 DATASOFT Alternate Reality (D) . \$25 Conan (D) . \$9 Dig Dug (D) Mr. Do (D) \$9 \$0 Never Ending Story (D) \$19 Ping Pong (D) .... \$19 DAVIDSON Math Blaster (D) \$33 Speed Reader 2 (D) \$43 Spell It (D) \$33 \$33 Word Attack (D)

DIGITAL SOLUTIONS Pocket Filer 128 \$33 Pocket Planner 128 \$33 Pocket Writer 64 ... Pocket Writer 128 . \$25 \$33 ELECTRONIC ARTS Adv. Const. Set (D) Adv. Const. Set (D) Amnesia (D) Archon 2: Adept (D) Bard's Tale (D) Europe Ablaze (D) Heart of Africa (D) Lords of Conquest (D) Mail Order Monsters (D) Movie Maker (D) Music Const. Set (D) One-on-One (D) Pinball Const. Set (D) Racing Dest. Set (D) Seven Cities of Gold (D) Skyfox (D) Super Boulder Dash (D) Timothy Leary's Mind Mirror (D) Ultimate Wizard (D) Prices too low to advertise!! Call EPYX Barbie (D) \$9 Breakdance (D) . \$9 Champ. Wrestling (D) . Call Destroyer (D) ..... Call Fast Load (R) \$23 Impossible Mission (D) . \$9 Movie Monster (D) ... \$23 Multiplan 128 .... \$39 Pitstop II (D) \$9 Summer Games 2 (D) \$23 Super Cycle (D) ... Temple of Apshai \$23 Trilogy (D) Winter Games (D) World Championship \$23 \$23 Karate (D) \$19 World Games (D) . . . . \$23 World's Greatest Baseball-Improved . \$23 World's Greatest Football (D) ..... \$23 FIREBIRD Colossus Chess 4 (D) \$23 Elite (D) ....\$19 Frankie Goes to Hollywood (D) ... \$23 The Pawn (D) ... FISHER PRICE \$25 Alpha Build (B) \$9 Dance Fantasy (R) .... \$9 Hop Along Counting (R) \$9 Linking Logic (R) Memory Manor (R) Number Tumbler (R) Sea Speller (R) \$9 \$9 \$9 \$9 GAMESTAR Champ, Basketball (D) \$23 Star Rank Boxing (D) \$19 HAYDEN Sargon 3 (D) ..... \$25 HES Microsoft Multiplan (D) \$19 Millionaire (D) \$16 Omniwriter w/Spell (D) \$23 Project Space Card Ware (D) . \$9 Heart Ware (D) Party Ware (D) \$14

Ware w/all Supply Lilliona 4 (D) Kit \$ INFOCOM Ballyhoo (D) ......S Cut Throats (D) .....S Enchanter (D) .....S Hitchhiker's Guide to \$ the Galaxy (D) ..... \$ Infidel(D). s Leather Goddesses of Phobos (D) ..... C Planetfall (D) .... Sorcerer (D) S Suspect (D) ..... S Trinity 128 ..... Wishbringer (D) .... 52 Zork 1 (D) ...... Zork 2 or 3 (D) ..... . INTRACORP Intracourse (Compatibili & Analysis Modules) \$ Intracourse (Compatibili Module) Intracourse (Analysis Module) 5 MASTERTRONIC Action Biker (D) . Electra Glide (D) . Gates of Dawn (D) . Infinity Machine (R) .\$ Kikstart (D) 5-A-Side Soccer (D) Last V-8 (D) Master of Magic (D) Ninia(D) Sekaa of Assiah (D) The Slugger (D) Vegas Jackpot (D). MICROLEAGUE General Manager (D) \$2 1985 Team Data Disk \$1 MICROPROSE F-15 Strike Eagle (D) . \$2 Bank St. Music Writer (D) Bank St. Storybook (D) \$1 Bop & Wrestle (D) \$1 Color Me: The Compute Coloring Kit (D) ... \$1 Fairlight (D) .\$1 **Great British** Software (D) ..... Halley Project (D) ... \$1 \$1 Infiltrator (D) Perfect Score SAT (D)\$4 Spell of Destruction(D) \$1 The American Challenge Sailing Simulation (D)\$1 MISC Bob's Term 64 (D) ... \$2 Bob's Term 128 .... \$49 CSM 1541 Align Kit (D) .... \$2 Central Point-Copy 2 (D) \$2: Gato (D) Snapshot 64 (R) Cal Superbase 64 (D) . Superbase 128 \$59 Superscript 64 (D) Superscript 128 \$47 ORIGIN Ultima 3 (D) \$3

	Ultima 4 (D)\$39	Trio 64 (D)
12	Ultima 4 (D)\$39 PENGUIN/POLARWARE	SUBLOGIC
	Crimson Crown (D) \$12	Baseball (D) \$32
25	Graphics Magician	Flight Simulator 2 (D) . \$32
23	Painter (D) \$16	F.S. Scenery Disks Call
23	Oo-Topos (D) \$12	Football (D)
	Transylvania (D) \$12	Jet (D)
23	PROFESSIONAL	TELARIUM
25	SOFTWARE	Amazon (D)
	Fleet System 2-W.P.	Fahrenheit 451 (D) \$9
all	w/70.000 word spell	Dragon World (D) \$9
		Nine Princes in
23	checker 64 or 128 \$39 Fleet System 3 (128) \$49	Amber (D) \$21
25		TIMEWORKS
25	SCARBOROUGH	Accts. Payable (D) \$39
25	Boston Computer	Accts. Receivable (D) \$39
23	Diet (D)\$33	
23	Build A Book (D) \$16	Data Manager 2 (D) \$33 Data Manager 128 \$43
25	Mastertype (D) \$25 Net Worth (D) \$39	Evolup Wood
	Net Worth (D)\$39	Evelyn Wood
ty)	SIMON & SCHUSTER	Dynamic Reader (D)\$33
65	Chem Lab (D) \$25	General Ledger (D) \$39
ity	Great International	Inventory Mgmt (D) \$39
33	Paper Airplane	Partner 128 (R)
	Construction Set(D) \$19	Payroll Mgmt. (D)
39	Star Trek-The Kobayashi	Sales Analysis Mgmt (D)
	Alternative (D) \$25	Mgmt (D)
\$7	Typing Tutor 3 (D) \$25	Swiftcalc/Sideways(D) \$33
\$7	SPINNAKER .	Swiftcalc/
\$7	ACE: Air Combat	Sideways (128) \$43
19	Emulator (D)\$14	Sylvia Porter's Personal
\$7	Adventure Creator (R) . \$9	Fin. Planner 64 (D) . \$33
\$7	Alphabet Zoo (R) \$9	Sylvia Porter's
\$7	Alf in Color Cave (R) \$9	Personal Financial
57	Delta Drawing (R) \$9	Planner 128 \$43
\$7	Facemaker (R) \$9	Word Writer w/ Speller (D) \$33
57	Fraction Fever (R) \$9	Speller (D) \$33
57	Fraction Fever (R) \$9 Homework Helper-Math	Word Writer w/85000
57	Word Problems (D) \$23	Word Speller (128) . \$43
"	Homework Helper-	UNISON WORLD
25	Writing (D)\$23	Art Gallery 1 (D)
16	Invaders of the Lost	Art Gallery 2 (D) \$16
25	Tomb (D)	Print Master (U)
4	Kids on Keys (R) \$9	WEEKLY HEADER
4	Kung Fu 1—	Stickybear ABC'S (D) \$19
23	Exploding Fist (D) . \$19	Stickybear Math (D) .\$19
23	Kung Fu 2—	'Stickybear Numbers(D)\$19
23	Sticks of Death (D) \$19	Stickybear Reading (D) \$19
23	SPRINGBOARD	Stickybear Shapes (D) . \$19
23	Certificate Maker (D) \$33	WINDHAM CLASSICS
	Newsroom (D) \$33	Alice in Wonderland (D) \$9
19	N.R. Clip Art Vol. 1 (D)\$19	Below the Root (D) \$9
9	N.R. Clip Art Vol. 2 (D)\$25	Swiss Family
9	P.S. Graphics	Robinson (D) \$9
	Expander (D) \$25	Treasure Island (D) \$9
er	SSI	Wizard of Oz (D) \$9
9	Battle Group (D) \$37	ACCESSORIES
9	Battle of Antietam(D) \$33	Bonus SS. DD \$5.99 Bx
2	Colonial Conquest (D) \$25	Bonus SS. DD \$5.99 Bx Bonus DS. DD \$6.99 Bx
9	Computer QB (D) \$25	Compuserve Starter
	Field of Fire (D) \$25	Kit
9	Gemstone Warrior (D)\$23	Disk Case (Holds 50) . \$9
4	Gettysburg (D) \$37	Disk Drive Cleaner
9	Kampfgruppe (D)\$37	Kraft Joystick \$9
	Mech Brigade (D) \$37	Kraft Joystick
9	NAM (D) \$25 Phantasie (D) \$25	100 cps. printer DEAL
	Phantasie (D) \$25	Sakata 13" Color
9	Phantasie 2 (D) \$25	Composite Monitor
9	Phantasie 2 (D) \$25 Questron (D) \$25	lor C64 \$139
-	Hings of Zillin (D) \$25	for C64
9	Hoadwar 2000 (D) \$25	CPS Commodore direct-
	Shard of Spring (D) \$25	connect dot matrix
3	U.S.A.A.F. (D) \$37	printer\$179
9	Wings of War (D) \$25	
11	Wizard's Crown (D) \$25	Wico Bat Handle \$17
7	SOFTSYNC	Wico Black Max \$9
9	Desk Manager	Wico Boss
7	64 or 128 (D) \$25	Hours: Eastern Time
7	Model Diet (D) \$19	
	Personal	MonFri. 9AM-5PM Sat. 10AM-5PM
4	Accountant (D) \$23	Sat. 10AM-5PM
v	DA 45000	

### P.O. BOX 111327-DEPT. CG-BLAWNOX, PA 15238

\*Please Read The Following Ordering Terms & Conditions Carefully Before Placing Your Order: Orders with cashiers check or money order shipped immediately. Per-sonal & Company checks allow 3 weeks clearance. NO C.O.D.'s! Shipping: Continental U.S.A.—Orders under \$100 add \$3: free shipping on orders over \$100. AK, HI, FPO, APO—add \$5 on all orders. Canada & Puerto Rico—add \$10 on all orders. Sorry, no other international orders accepted! PA residents add 6% sales tax on the total amount of order including shipping charges! Prices subject to change without notice. REASONS FOR CALLING CUSTOMER SERVICE—412:361-5291 (1) Status of order or back order (2) If any merchandise purchased within 60 days from S.D. of A. is defective; please call for a return authorization number. Defective merchandise will be replaced with the same merchandise only! NO CREDITS! After 60 days please refer to the manufacturers warranty included with the merchandise & return directly to the manufacturer. Customer service will not accept collect calls or calls on S.D. of A.'s 800# order lines!



675-D Conger Street, Eugene, OR 97402

Telex 706017 (AV ALARM UD)

# BRAND NEW FROM CSM!!

#### SNAPSHOT 64 ENHANCEMENT DISK

A must for every SNAPSHOT 64 owner!

SNAPSHOT 64 owners, you know it's the best backup cartridge available. We thought the best would be good enough, but you wanted more. Now the SNAPSHOT 64 ENHANCEMENT DISK gives it to you! The most requested utilities and aids are included in this affordable, easy-to-use package. Look at what you get:

FAST LOADER - Add CSM's own fast loader to your SNAPSHOT 64 backups. Loads your backups several times faster! Works with 1541, 1571 and "1541-clone" drives.

CARTRIDGE MAKER - All the software you need to install your SNAPSHOT'ed program on a bank-switch cartridge board. Downloads and runs in seconds! Perfect for business programs or your most-used utilities! All the EPROM supplies you'll need are available separately from CSM.

UPDATED BOOT - Allows SNAPSHOT 64 to handle many new (and some old) programs! Automatically included in the FAST LOAD and CARTRIDGE MAKER options or can be used separately. No need to re-SNAPSHOT your originals!

INVESTIGATIVE UTILITIES - For the "hacker" type. If you're using SNAPSHOT 64 to explore program protection or operation, you need these aids. Uncompress the main files so you can investigate and modify them. Then recompress the new versions and they'll be booted as usual.

COMPREHENSIVE MANUAL - Covers the ENHANCEMENT DISK utilities plus full information on the various SNAPSHOT files.

#### All this for only \$14.00 plus shipping

#### **SNAPSHOT 64**

The original cartridge! Takes a "snapshot" of your original program, saves it to disk and adds an autoboot. Your program can be interrupted at almost any point and restarted at the exact same point! The fastest, easiest-to-use and most effective utility of its kind! Backups do not require the cartridge to run, and are compatible with most fast load cartridges (or see ENHANCEMENT DISK above).

#### \$49.95 plus shipping

#### 1541 DISK DRIVE ALIGNMENT PROGRAM VERSION 2.0

Still the best! No special tools or knowledge required, just average mechanical ability. See the review in the Oct. 1984 *Compute's Gazette* and all the other top magazines.

Still only \$44.95 plus shipping

#### EPROM PROGRAMMERS HANDBOOK

A must if you're programming EPROMs! Covers the important concepts in a readable style. The accompanying diskette includes many useful utilities. Put up to 10 programs on a single cartridge, with a menu added automatically! Modify the KERNAL and DOS ROMs! Much more!

#### Book plus diskette for only \$32.95 plus shipping

#### THE SOURCE GENERATOR

A SYMBOLIC DISASSEMBLER that turns ML into assembly language, complete with labels. Choice of PAL, CBM or MAE formats. Disassemble 6502, 6511 (MSD), 65C02 or undocumented opcodes. Fast and easy to use.

\$34.95 plus shipping

#### PROGRAM PROTECTION MANUAL, VOLUMES I & II

Vol. I is for the beginner and covers bad blocks, disk directories and BASIC. Volume II is more advanced - over 265 pages on encryption, GCR code, nonstandard formats, advanced cartridges and much, much more!

> Vol. I - \$29.95, Vol. II - \$34.95 Disk included with each.

#### CARTRIDGE BACKER II


New auto-parameter system archives more programs than ever. Backs up cartridge to disk and adds autoboot. Backups run from disk - NO special hardware required.

> \$54.95 plus shipping. Update for prior purchaser only \$14.00



DEALER INQUIRIES INVITED





# ARE YOU CAUGHT UP IN THE COPY PROTECTION ARMS RACE?

DEFEND YOURSELF WITH KRACKER JAX A REVOLUTION IN ARCHIVAL SOFTWARE!

You know the routine by now; you buy an expensive nibbler and next month it's obsolete. How many times is your wallet going to be nibbled?

Kracker Jax is NOT a nibbler. It is a parameter copy system. Most volumes contain well over 100 separate copy parameters. What IS a parameter? Just a custom program that allows your 1541 or 1571, disk drive to strip all, and we mean ALL, copy protection from your expensive software, leaving you with UNPROTECTED, TOTALLY BROKEN back-ups that can be copied with even a simple fast copier.

This system has many advantages over the older nibbler type of utilities. For one thing, you don't have to experiment. Each parameter WILL back-up the title it was created for. Period.

For another, a back-up created with **Kracker Jax** will NEVER rattle your disk drive head. And that means less disk drive alignment problems for you.



(C.O.D. please add \$3.00)

Check out some of these exclusive features: • Kracker Jax is the BEST program of its

- kind! • Kracker Jax will back up titles that the
- nibblers CAN'T! • Kracker Jax requires NO special
- knowledge to operate! • Kracker Jax strips protection in a matter
- of SECONDS! • Kracker Jax is priced RIGHT-just
- \$19.95 complete! Kracker Jax is UNPROTECTED—easy to
- back up! • Kracker Jax updates are available QUARTERLY!

Remember, the minute a new program is released, the Kracker Jax team will be developing a new parameter for it. This means that future Kracker Jax disks will always contain parameters for the hottest new titles on the market! Kracker Jax is the system that cannot fall behind the times!

In the copy protection arms race, Kracker Jax is the ultimate defense!



CHECKS, MONEY ORDERS OR VISA/MASTERCARD ACCEPTED. Mail your order to: Computer Mart, Dept. G 2700 NE Andresen Road / Vancouver, WA 98661 Phone orders welcome: 206-695-1005 SAME DAY SHIPPING!



THE LOWEST PRICES

THE BEST

SERVICE

**ELECTRONIC ONE\*** 

PHONE LINES OPEN

CALL (614) 864-9994 . P.O. Box 13428 . COLUMBUS. OHIO 43213

### COMMODORE

nanutiane
C128 COMPUTER
C64 COMPUTER
64C COMPUTER 189.99
1541 DISK DRIVE
1571 DISK DRIVE
1702 MONITOR
1902A RGB MONITOR
MPS 1000 PRINTER
1350 MOUSE

PRINTERS
STAR NX10
STAR POWERTYPE
EPSON LX80
PANASONIC 1080
PANASONIC 1091
SEIKOSHA SP 1000VC 179.99
COMREX
PANASONIC 3131
STAR SG15
STAR SD10
STAR SD-15
STAR SR-10
STAR SR-15

-
.99
.99
.99
.99
.99
99
.99
.99
.99
.99
.99
.99
.99
.99
.99
.99 ea.
.99
.99
99
.99 .99
99
.99
99
99



SOFTWARE
KARATEKA
MUSIC SHOP
PRINT SHOP
PRINT SHOP
COMPANION
PRINT SHOP LIB
ACRO JET 19.99
F-15
SILENT SERVICE
KENNEDY APPROACH
LEADER BOARD
BARD STALECALL
CARRIER AT WARFOR
EUROPE ABLAZA NEW
HEART OF AFRICA LOWER
MOVIE MAKER PRICES
SKY FOX
PINBALL SET
RACING SET
SUPER BOWL SUNDAY 19.99
BALLYHOO
HITCH HIKER
SPELL BREAKER
ALTER EGO
COUNTDOWN
ROAD RACE
GAME MAKER
HACKER
COMPUTER PEOPLE
SPACE SHUTTLE
SUBLOGIC FOOTBALL
BOB & WRESTLE
INFILTRATOR
DAM BUSTERS
FLIGHT NIGHT
HARD BALL
FLIGHT SIM. II
JET
STAR BASEBALL
STAR FOOTBALL 19.99

UTILITY
SOFTWARE
PAPER BACK FILER 128 29.99
PAPER BACK FILER 64
PAPER BACK PLANNER 12829.99
PAPER BACK PLANNER 64 24.99
PAPER BACK WRITER 128 29.99
PAPER BACK WRITER 64 24.99
SUPERBASE 128
SUPERBASE 64
SUPERSCRIPT 128
SUPERSCRIPT 64
DATA MANAGER 128
SWIFT CALL 128
WORD WRITER 128
CONSULTANT
PAPERCLIP
PAPERCLIP/SPELL
NEWSROOM
FAST LOAD
MULTIPLAN 128
PROG. TOOL KIT
MACH 5
MACH 128
MICRO FILER
SYN CALC
HOME PAK
PRINT MASTER
JANE
INTRACOURSE
BASIC 128
MUSIC STUDIO
SUPER PASCAL

CLOSEOUT SOFTWARE
BREAKDANCE
BREAKDANCE
ALF COLOR CAVES
TURTLE TOYLAND
STORY MACHINE
COSMIC LIFE
JUKE BOX
DELTA DRAWING
FACE MAKER
UP FOR GRABS
GHOSTBUSTERS
SAMMY LIGHTFOOT
MISSING LINKS
THE FACTORY
SPARE CHANGE
MUTANT CAMELS
LEARNING LEEPER
WIZARD PRINCESS
JAWBREAKER
BEAM RIDER
TYPE ATTACK
SPACE RESCUE
JUNO FIRST
MR. ROBOT
BC QUEST
GORTEC (CASS)
DANCE FANTASY
LOGIC LEVELS
SEA HORSE
WORD GAME
TRAINS
AEROBICS
GYRUSS
GENESIS
GENEOIO

10-6 E.S.T.

M-F

## ELECTRONIC ONE

### CALL (614) 864-9994 OR WRITE P.O. BOX 13428 COLUMBUS, OHIO 43213

#### AMIGA SOFTWARE CALL FOR CATALOG

DUST COVERS ..... 5.99 EACH

3.99

8.99

8.99 8.99

8.99

7.99 7.99

7.99

7.99

19.99

19.99

2.99

6.99

#### RIBBONS

COMM. 803 .													.1	8.99
COMM. 801 .														8.99
COMM. MPS	10	0	0			2		2	2		ý			8.99
COMM. 1526	80	2	2					ii.						8.99
PANASONIC	10	9	1		÷		4	÷	ł	4	2		.1	8.99

### 7.99

ATARI
THE BOSS
THE BAT
3 WAY
KRAFT
SPECTRO VIDEO 1
SPECTRO VIDEO 2
PADDLES

JOYSTICKS

HOW TO ORDER: CASHIER CHECK, MONEY ORDER, MASTERCARD\* OR VISA\* (ADD 4% FOR CHARGE CARDS) ... NO PERSONAL CHECKS ... NO C.O.D.'S ... SHIPPED U.P.S. ALL PRICES SUBJECT TO CHANGE WITHOUT NOTICE. SHIPPING: ADD \$3.00 ON ALL ORDERS UNDER \$100.00 ... ADD \$5.00 ON ALL ORDERS OVER \$100.00. ACTUAL FREIGHT CHARGED ON MULTIPLE ORDERS. INTERNATIONAL: ACTUAL FREIGHT CHARGED ON ALL ORDERS OUTSIDE THE CONTINENTAL UNITED STATES INCLUDING A.P.O.

STAR SG 10 ....

STAR NX 10

LX 80

PRO WRITER

STAR POWERTYPE

SONY 514" S/S D/D

NASHUA 31/2" S/D VERBATIM 31/2" S/D

DISK NOTCHER ...

FLIP & FILE (50)

BASF 5¼" S/S D/D PERCISION 5¼" S/S D/D BONUS 5¼" D/S D/D

CENTECK COLOR S/S D/D

DISKETTES

POLICIES: NO RETURNS WITHOUT A RETURN AUTHORIZATION ... NO RETURNS UNLESS DEFECTIVE. ALL DEFECTIVES WILL BE EXCHANGED ... NO EXCEPTIONS. PLEASE SPECIFY

CALL OR WRITE FOR FREE CATALOG

CALL ELECTRONIC ONE (614) 864-9994

WE CARRY SOFTWARE

FOR ATARI 2600-7800

8 BIT & ATARI ST. . . .

INTELLIVISION - TEXAS INSTRUMENTS

P.O. BOX 13428 COLUMBUS, OHIO 43213



# **Classified**

#### SOFTWARE

FREE SOFTWARE for C64, C128, IBM, & CPM For info send large stamped (39¢) return envelope to: PUBLIC DOMAIN USERS GROUP, PO Box 1442-A2, Orange Park, FL 32067

FREE MEMBERSHIP IN SOFTWARE CLUB. Top British C64 programs. Catalog and reviews (no strings). ARROW EXPRESS, Box 205 G8, Rossland, BC VOG 1Y0

VIDEO TITLE MAKER and colorful, evecatching in-store business advertising messages and special effects generator \$24.95 (C64 Disk): MicroAds, 145 East Norman Dr., Palatin, IL 60067

\$\$ WIN WITH THOROUGHBRED HARNESS & Greyhound handicapping software...\$29.95, enhanced...\$49.95. For most computers. Free info. Software Exchange, Box 5382 CG, W. Bloomfield, MI 48033. Call: (313) 626-7208

ARB BULLETIN BOARD FOR THE 64 & 128 300-1200 Baud, Punter/Xmodem/ASCII, Vote, War Room, Quiz, 27 SIGS, Passwords, E-Mail, Dating Board & More! \$64.95 (BBS) 718-645-1979 \* (Voice) 718-336-2343 L&S Computers, P.O. Box 392, Bklyn, NY 11229

PRIME. In yours? Neuro-Numerological fun Predictions/Profiles/Mates & More. \$25 for C64 disk (Ont. +7%) to: oTHERLOBE, 374 Delaware Ave., Toronto, Ont. M6H2T8

Math Quizzer: Percents, Percents to Dec. Division, Multiplication, Add, Subtract. Send \$12 Cash or Check to: Chris Yager, P.O. Box 20611, Portland, OR 97220

\*\*\*WE HAVE THE LOWEST RENTAL PRICES\*\*\* Guaranteed. Call or write for more info. Pioneer Rental, P.O. Box 54, 945 Dartmouth Ave., Lovelock, NV 89419 (702) 273-2781

C64/128 Super Disk Librarian (400 disks or 6000 filenames), Gradebook64, Statpak64, Prolog64, \$19.95 each. Execusoft, D. Tucker, Buda, Illinois 61314

C64/128 MAILING LISTS & SOFTWARE! Ideal for small dealers/users. Best programs & lowest prices ever! FREE OFFERS: CCS-CG, 3119 Isabel Drive, Los Angeles, CA 90065

PRINTSHOP™ OWNERS. New C64 Assorted Graphics disks. Each disk only \$9.00 Shipping included. Write to: Cutts Bros. 106 Timber Lane, Morehead, KY 40351

FUN WHEEL, ANIMATED GAME SHOW. C64/128. Spin the wheel or solve puzzle. Numerous categories. 1 or 2 player. With editor to make thousands more puzzles. Disk only \$10. Send to: Data Heaven, 6118 S. Briar Bayou, Houston, TX 77072

DELIGHTFUL GRAPHICS DISK FOR AGES 2-6. Color & Count. C64. Order now for Xmas! Only \$12. Send CH/MO to: M. E. Wilson, P. O. Box 4249, Clearwater, FL 33518

VIC-20 & C64 GAMES, ED. PRGS, CARTRIDGES, tapes, disks, etc. Below dealer cost! Selection! Send \$1 for list: Commodore Basics, 3362 S. 2300 E., SLC, UT 84109

WIN AT VIDEO POKER! Realistic simulation of casino video poker. Unique option allows you to determine the best discard strategy. Do you split Aces for a four-flush? Put probability on your side! Send \$29.95 to: GERHARDT SOFTWARE, 32600 CONCORD, Dept. #401, MADISON HTS, MICHIGAN 48071 **DFC-DISKETTE FILE COPY, version 4.0** Convenient File utility for C64. No copy protect. Now with support for SFD 1001, 8250, & 1571. Still supports 1541, 4040, 2031, & 8050. (Not for protected disks.) Ideal for IEEE 488 & other interfaces. Put the files you want on the diskettes you want, \$12.95. Or get a demo disk with four uses per copy, \$4.95. California orders must add sales tax. No credit cards or COD. Prices include postage in Continental U.S. Layton Berry Software, (415) 284-7255, 573 Merriewood Dr., Lafayette, CA 94549

C-64 FINEST PUBLIC DOMAIN PROGRAMS \*On Disk\* most \$1.50 \*On Disk\* free list You pick the programs you want!!! JLH Co., Dept. G, Box 67021, Topeka, KS 66607

**CUSTOM CARTRIDGES FOR C64/128** Have your BASIC or ML program installed in a convenient cartridge. \$35 each. Write The Rom Shop, 8593 E. 16 Mile, Paris, MI 49338

#### DARKSTAR BBS V3.0 \$49.95 US

Multi-Baud, Multi-Transfer, Multi-Drive, Color Graphics or ASCII Modes, Bulletins & Sub-Bulletins, All Machine Language with ISEO File Management for Lightning Speed!!!

Message Categories, BBS Text, Commands, & Colors are User Definable Allowing Customization to Reflect Your Theme Cycle Messages, Add Users, etc. while ON-LINE !!! Dark Term with 28,000 Byte Buffer ALSO INCLUDED!!!

DARKSTAR SYSTEMS SOFTWARE 24hr BBS (416) 445-6788 113 Valleywoods Rd, Unit 95, Don Mills, Ont, Canada M3A 2R8

TEXAS DISK RENTAL: Try before you buy! Games, utilities & educational. Visa/MC. Route 2, Box 90-A, Bonham, TX 75418 Or call (214) 583-2572 or 583-5856

REAL PINOCHLE. Double-deck, 4-handed, partnership for 1 player. Full graphics. For C64, PC, PCjr. On disk \$20. Jim Bernard, 301 Forest Dr., Bellevue, NE 68005



A simple but not simple minded game written exclusively for 128<sup>TM</sup> users. Match wits with the computer or a friend. Experience the intensity of a real game as time runs out. You call the plays. You take the chances. Send check or money order to:

**Omnisoft Associates** P.O. Box 2294, Orlando, FL 32802

\$19.95 (for cassette version \$24.95) (Florida residents add 5% sales tax)

GRADESEASE for teachers. Electronic gradebook (C64/128, IBM-PC) Prints gradebook pages & Progress Reports. \$19.95 + \$2 s/h to: SOFTWARR, 11919 Barrytree Dr., Houston, TX 77070

\*C-128\* ALPHA FILE - quick, easy, convenient. No screen set-up, menu driven, phrase search. ALPHA UTILITY - autoboot, sprites, F keys, etc. Both on disk only \$11.95 ppd. ALPHASOFT, 489 Willow, Elmhurst, IL 60126

TURBO PASCAL FILE PROGRAMS FOR CP/M MODE Commodore 128. Address/Dental/ Medical/Car Maintenance/Credit Card. 2 Disks/ Manual (.Com Files) \$29.95. Suncare Software, 3165 Lorman Dr., Jacksonville, FL 32217

BLACKJACK - C64; 1-3 players; color graphics; features hit, stand, double down, split. Disk \$7.95. 10 day money back guarantee! Blackjack, PO Box 1018, E. Palatka, FL 32031

C/64/128 TECHNICAL PROGRAMS. LINCAD-Linear Circuit Analysis & Design - \$49 FFT Spectrum Analyzer - \$49. Add \$3.50 s/h. OH res. add 5.5% tax. Sofcad Electronics, Inc. P.O. Box 21845, Columbus, OH 43221

Amiga and C64 Public Domain Software. For a list of available programs send a self-addressed, stamped envelope to MCA, P.O. Box 5533, Katy, TX 77449-15533

#### HARDWARE

ROBOTICS, HOME CONTROL, EXPERIMENTS. You need sensors. Temp, press, encoders, etc. Send \$1.00 for more info to: Overtonics, 1904A SW 31st Ave., Ocala, FL 32674

#### MISCELLANEOUS

REPAIR: C64 (including p/s)-\$45. 1541 (including clean, lube, align)-\$50. BUY/SELL: Commodore parts or whole units. CONTACT: Dave Taylor (915) 683-8398 or Jerry Dees (915) 561-8483. 5106 Daventry St., Midland, TX 79705 (parts and labor warranted 30 days)

Personal Computer Owners CAN EARN \$1000 to \$5000 monthly, selling simple services performed by their computer. Work at home - in spare time. Get free list of 100 best services to offer. Write: C.I.L.D.I., P.O. Box 60369, San Diego, CA 92106-8369

#### COMPUTEI's Gazette Classified is a low-cost way to tell over 275,000 microcomputer owners about your product or service.

Interocomputer owners about your product or service.
 Rates: \$25 per line, minimum of four lines. Any or all of the first line set in capital letters at no charge. Add \$15 per line for boldface words, or \$50 for the entire ad set in boldface (any number of lines.) Inquire about display rates.
 Terms: Prepayment is required. Check, money order, American Express, Visa, or MasterCard is accepted. Make checks payable to COMPUTE! Publications.
 Form: Ads are subject to publisher's approval and must be either typed or legibly printed. One line equals 40 letters and spaces between words. Please underline words to be set in boldface.
 General Information: Advertisers using post office box numbers in their ads must supply permanent address and telephone numbers. Orders will not be acknowledged. Ad will appear in next available issue after receipt.
 Closing: 10th of the third month preceding cover date (e.g., lune issue closes March 10th). Send order and remittance to: Harry Blair, Classified Manager, COMPUTE!'s Gazette, P.O. Box \$406, Greensboro, NC 27403. To place and ab y phone, call Harry Blair at (919) 275-9809.
 Notice: COMPUTE! Publications cannot be responsible for offers or claims of advertisers, but will attempt to screen out misleading or questionable copy.

advertiser's index

-hauld double on De

	er service Number/Auveruser Page
102	Abacus Software
103	Adacus Sonware
104	Abby's Discount Software 133
105	Acorn of Indiana
100	American International Computer
100	
	Products
107	Aprotek
108	Aprotek
109	Artificial Intelligence Research
	Group
110	Atari Corp 65,67,69
	Atic Computerware144
111	Avalon Hill Game Co
112	Berkelev Softworks
112	Bible Research Systems67
444	Blackship Computer Supply 140
114	Blackship Computer Supply .142 Bodylog, Inc
115	Bodylog, Inc 14–15
116	Brantford Educational Services
-	Cardinal Software
117	Cardinal Software68
118	Central Point Software69
	Cheatsheet Products Inc 129
119	C. Itoh Digital Products, Inc 46
	C.O.M.B. Direct Marketing Corp.
	C.O.M.B. Direct Marketing Corp.
	C.C.W.D. Direct Marketing Corp.
	Compumed
120	CompuServe1
121	ComputAbility 130-131
122	The Computer Book Club 139
123	Computer Centers of America 127
124	Computer Mail Order77
125	Computer Mail Order
126	Computer Mart
127	Computer Place
	Covox Inc
	Crown Custom Covers
100	CSM Software Inc.
128	CSM Software, Inc
129	Deadlock Software
130	Digital Solutions, Inc 144
131	Digital Solutions, Inc BC Echo Lake Laboratories 136
132	Echo Lake Laboratories 136
133	Electronic Arts IFC
134	Electronic One141
135	Emerald Component International
136	Excalibur Management
	Consultants, Inc
127	Firebird Licensees Inc13
137	Firebird Licensees Inc
138	Firebird Licensees Inc43
139	Free Spirit Software, Inc 142

#### Reader Service Number/Advertiser Page Intelligent Software ......136 140 Jameco Electronics ......65 143 Marathon Software ......84 145 McGraw-Hill Continuing Education 147 MicroComputer Services ... 140 148 MicroProse Simulation Software 149 Origin Systems, Inc. ..... IBC 150 Precision Data Products .... 142 152 Pro-Tech Tronics ..... 60-61 154 Schnedler Systems, Inc. .... 134 Second Source Engineering . . 82 155 SoftPace Software Co. ..... 136 156 Software Discounters of America

Rea	der Service Number/Advertiser Page
15	8 Star Micronics
	9 Strategic Simulations, Inc 25
	o subLOGIC Corporation4
	1 subLOGIC Corporation41
	Tektonics Plus, Inc
16	2 Tenex Computer Express 124
	3 Timeworks
	4 Triad Computer
	5 Tussey Computer Products 26-27
	6 Unitech
C	lassified Ads 143
T	he Complete Desk Top Publisher
	& I Didn't Know You Could Do
	That with a Computer 39
C	OMPUTE! Books' Commodore 64
	Deet Collera 0





THAT'S INCREDIBLE! ONLY \$14.95 EACH THE DISK SYSTEM -1 KEY FORMAT. ERASE-RENAME ANY FILE. -RESTORE OLD DISKS TO 'LIKE NEW'. -CREATE YOUR OWN AUTOBOOT DISKS. THE FILE CABNET -GREAT FOR STORING ANY INFORMATION. -900 PAGES PER FILE CABNET. -18 FILE CABHETS PER DISK. SOTH HAVE A 64 AND 128 VERBICH. SBOTH ARE FULLY MENU DRIVEN. SPRICE INCLUDES SHIPPING AND TAX. THEXT DAY MAILING ON ALL ORDERS. CHECK, MONEY ORDER, VISA, M/C ATIC COMPUTERWARE 12214-B SAGINAW ST. CLIO, MICH. 48420

1-313-686-2793

From Origin, creators of the Ultima<sup>™</sup> series, comes a new dimension in fantasy role-playing

### THE ORB OF CELESTIAL HARMONY

A danger-filled adventure through a complex and colorful Oriental world of magic, mysticism and intrigue. By Greg Malone.

Available on Apple®



oebius, the fabled deity of the island kingdom of Khantun, has chosen vou, his disciple, to recover the stolen Orb from the renegade Warlord and prevent the destruction of the universe.

You will journey through the

ascending planes of Earth, Water, Air and Fire. At each level your challenges increase in difficulty, demanding greater courage and cunning. All of your martial arts skills will be required to survive the ninja-like assassins who seek to foil your quest. Sword-wielding rebel guards will test your blade every step of the way. And watch out for wild beasts that stalk the forests!


Local villagers can help, but beware-the wrong approach will frighten them away, leaving you in a world where starvation looms ever-present. Wise use of magical charms, prayers and fireballs is essential in reaching the final confrontation with the treacherous Warlord-where victory brings recovery of the longsought Orb of Celestial Harmony. Good luck!



ULTIMA III<sup>™</sup> takes you on an incredible fantasy roleplaying journey through monster-plagued Sosaria in search of the elusive Exodus.



ULTIMA IV<sup>TM</sup> is the long-awaited sequel to Ultima<sup>TM</sup> III. The Quest of the Avatar is a quest to the final frontier-the self.



340 HARVEY ROAD, MANCHESTER, NH 03103 (603) 644-3360

AUTODUEL<sup>™</sup> is a futuristic, fast-paced strategy roleplaying game where the right of way goes to the biggest guns.



OGRE<sup>™</sup> is a strategy game fought on the nuclear bat-tlefield of tomorrow as an inhuman juggernaut Cyber-tank battles conventional forces.

Ultima is a trademark of Richard Garriott/Moebius is a trademark of Greg Malone AutoDuel and Ogre are trademarks of Steve Jackson/Apple is a trademark of Apple Computer Inc.



# 



#### MAIL ORDERS:

CRYSTAL COMPUTER INC. In Michigan 1-517-224-7667 Outside Michigan 1-800-245-7316

CANADIAN DEALER ENQUIRIES INGRAM CANADA LTD. 1-416-738-1700

### **Only The** Name Is New

The professional, full-featured software line from Digital Solutions is now called Pocket Software. Pocket Writer 128/64. Pocket Filer 128/64. Pocket Planner 128/64. The names are new, but this super software is still the same.

From now on, when you hear the word Pocket, it means software that's full-featured, handy and easy to use.


Pocket Software at prices that won't pick your pocket.

Serious software that's simple to use. PW 128/64 Dictionary also available at \$14.95 (U.S.)













# nol enewdoe gnillez-lea Course on the second second

You want the very best software you can find for your Commodore 128 or 64, right?

You want integrated software — word processing, database and spreadsheet applications — at a sensible price. But, you also want top-of-the-line features. Well, our Pocket 128/64 software goes one better.

With Pocket 128 or 64, you'll find all the features you can imagine ... and then some. And Pocket 128/64 is so easy to use, you won't even need the reference guide. On-screen and in memory instructions will have you up and running in less than 30 minutes, even if you've never used a computer before.

The price? It's as low as you'd expect for a line of software called 'Pocket'. Suggested Retail Price for the 64 software is \$39.95 (U.S.) and \$49.95 (U.S.) for the 128. Any of the 64 products may be upgraded to their 128 version for \$15.00 (U.S.) + \$3.00 shipping and handling. (Available to registered owners from Digital Solutions Inc. only.)

Pocket Writer 128 or 64, Pocket Planner 128 or 64 and Pocket Filer 128 or 64 ... Solutions at sensible prices from Digital Solutions Inc.

International & Distributor enquiries to:



30 Wertheim Court, Unit 2 Richmond Hill, Ontario Canada L4B 189 telephone (416) 731-8775